70-647

SECOND EDITION Covers Windows

Windows Server 2008 Enterprise Administrator



David R. Miller, Paul Mancuso, John Policelli, Orin Thomas, Ian McLean, and J.C. Mackin, with GrandMasters

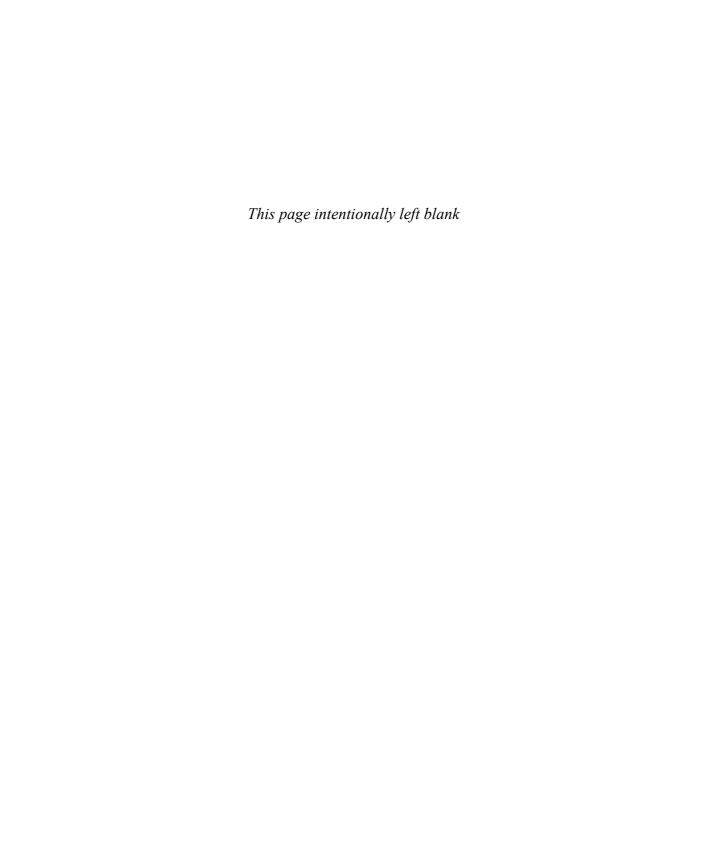
SELF-PACED

Training Kit

Exam 70-647: Pro: Windows Server 2008, Enterprise Administrator

OBJECTIVE	CHAPTER	LESSON
PLANNING NETWORK AND APPLICATION SERVICES (23 PERCENT)		
Plan for name resolution and IP addressing.	Chapter 1	Lesson 1, 2
Design for network access.	Chapter 5	Lesson 1, 2
Plan for application delivery.	Chapter 7	Lesson 2
Plan for Remote Desktop Services.	Chapter 7	Lesson 1
DESIGNING CORE IDENTITY AND ACCESS MANAGEMENT COMPONENTS (25 PERCE	NT)	
Design Active Directory forests and domains.	Chapter 2	Lesson 1
Design the Active Directory physical topology.	Chapter 2	Lesson 2
Design the Active Directory administrative model.	Chapter 4	Lesson 1
Design the enterprise-level group policy strategy.	Chapter 4	Lesson 2
DESIGNING SUPPORT IDENTITY AND ACCESS MANAGEMENT COMPONENTS (29 PERCENT)		
Plan for domain or forest migration, upgrade, and restructuring.	Chapter 3	Lesson 1
Design the branch office deployment.	Chapter 6	Lesson 1, 2
Design and implement public key infrastructure.	Chapter 10	Lesson 1, 2
Plan for interoperability.	Chapter 3	Lesson 2
DESIGNING FOR BUSINESS CONTINUITY AND DATA AVAILABILITY (23 PERCENT)		
Plan for business continuity.	Chapter 9	Lesson 3
Design for software updates and compliance management.	Chapter 11	Lesson 1, 2
Design the operating system virtualization strategy.	Chapter 8	Lesson 1, 2
Design for data management and data access.	Chapter 2, 4	Lesson 1, 1

Exam Objectives The exam objectives listed here are current as of this book's publication date. Exam objectives are subject to change at any time without prior notice and at Microsoft's sole discretion. Please visit the Microsoft Learning website for the most current listing of exam objectives: http://www.microsoft.com/learning/en/us/Exam .aspx?ID=70-647.





MCITP Self-Paced Training Kit (Exam 70-647): Windows Server 2008 Enterprise Administrator (2nd Edition)

David R. Miller
Paul Mancuso
John Policelli
Orin Thomas
Ian McLean
J.C. Mackin
with GrandMasters

PUBLISHED BY Microsoft Press A Division of Microsoft Corporation One Microsoft Way Redmond, Washington 98052-6399

Copyright © 2011 by GrandMasters

All rights reserved. No part of the contents of this book may be reproduced or transmitted in any form or by any means without the written permission of the publisher.

Library of Congress Control Number: 2011924627

ISBN: 978-0-7356-5665-9

3 4 5 6 7 8 9 10 11 QG 7 6 5 4 3 2

Printed and bound in the United States of America.

Microsoft Press books are available through booksellers and distributors worldwide. If you need support related to this book, email Microsoft Press Book Support at mspinput@microsoft.com. Please tell us what you think of this book at http://www.microsoft.com/learning/booksurvey.

Microsoft and the trademarks listed at http://www.microsoft.com/about/legal/en/us/IntellectualProperty /Trademarks/EN-US.aspx are trademarks of the Microsoft group of companies. All other marks are property of their respective owners.

The example companies, organizations, products, domain names, email addresses, logos, people, places, and events depicted herein are fictitious. No association with any real company, organization, product, domain name, email address, logo, person, place, or event is intended or should be inferred.

This book expresses the author's views and opinions. The information contained in this book is provided without any express, statutory, or implied warranties. Neither the authors, Microsoft Corporation, nor its resellers, or distributors will be held liable for any damages caused or alleged to be caused either directly or indirectly by this book.

Acquisitions Editor: Jeff Koch Developmental Editor: Karen Szall Project Editor: Carol Dillingham Editorial Production: nSight, Inc.

Technical Reviewer: Bob Hogan; Technical Review services provided by Content Master, a member of

CM Group, Ltd.

Copyeditor: Teresa Horton **Indexer:** Lucie Haskins **Cover:** Twist Creative • Seattle

This product is printed digitally on demand.

I dedicate this, and each of my books, to my daughter, Veronica, and my son, Ross. With all my love, appreciation, and admiration.


—DAVID R. MILLER

I would like to dedicate my contribution to this book to my loving wife, Yaneth, and wonderfully musical son, Anthony. Thank you both for all of your love and support.

—Paul Mancuso


This book is dedicated to my beautiful wife, Maria. Your continued love and support means the world to me, and I wouldn't be where I am today without you.

—John Policelli



Contents at a Glance

	Introduction	XV
CHAPTER 1	Planning Name Resolution and Internet Protocol Addressing	1
CHAPTER 2	Designing Active Directory Domain Services	75
CHAPTER 3	Planning Migrations, Trusts, and Interoperability	137
CHAPTER 4	Designing Active Directory Administration and Group Policy Strategy	165
CHAPTER 5	Designing a Network Access Strategy	213
CHAPTER 6	Design a Branch Office Deployment	277
CHAPTER 7	Designing Remote Desktop Services and Application Deployment	327
CHAPTER 8	Designing Virtualization	367
CHAPTER 9	Designing Solutions for Data Sharing, Data Security, and Business Continuity	403
CHAPTER 10	Planning and Designing a Public Key Infrastructure	451
CHAPTER 11	Designing Software Update Infrastructure and Managing Compliance	491
	Answers	531
	Glossary	567
	Index	577



Contents

	Introduction	ΧV
	Lab Setup Instructions	. xv
	Using the CD	xvii
	Acknowledgments	. xx
	Support & Feedback	. xx
	Preparing for the Exam	xxii
Chapter 1	Planning Name Resolution and Internet Protocol Addressing	1
	Lesson 1: Planning Name Resolution	4
	Planning Domain Name System Using Windows Server 2008 R2	5
	Using New DNS Features and Enhancements	11
	Planning a DNS Infrastructure	18
	Lesson 2: Planning Internet Protocol Addressing	. 32
	Analyzing the IPv6 Address Structure	33
	Investigating the Advantages of IPv6	42
	Implementing IPv4-to-IPv6 Compatibility	44
	Planning an IPv4-to-IPv6 Transition Strategy	48
	Using IPv6 Tools	50
	Configuring Clients Through DHCPv6	55
	Planning an IPv6 Network	57
Chapter 2	Designing Active Directory Domain Services	75
	Lesson 1: Designing AD DS Forests and Domains	. 77

What do you think of this book? We want to hear from you!

Microsoft is interested in hearing your feedback so we can continually improve our books and learning resources for you. To participate in a brief online survey, please visit:

www.microsoft.com/learning/booksurvey/

	Designing the Forest Structure	77
	Designing the Domain Structure	85
	Designing Functional Levels	92
	Designing the Schema	97
	Designing Trusts to Optimize Intraforest Authentication	99
	Lesson 2: Designing the AD DS Physical Topology	107
	Designing the Site Structure	109
	Designing Replication	112
	Designing the Placement of Domain Controllers	117
	Designing Printer Location Policies	121
Chapter 3	Planning Migrations, Trusts, and Interoperability	137
	Lesson 1: Planning for Migration, Upgrade, and Restructuring	139
	Migration Paths	139
	Upgrading an Existing Domain to Windows Server 2008 R2	141
	Cross-Forest Authentication	143
	Lesson 2: Planning for Interoperability	148
	Planning Active Directory Federation Services	148
	Planning for UNIX Interoperability	151
Chapter 4	Designing Active Directory Administration and Group Policy Strategy	165
	Lesson 1: Designing the Active Directory Domain Services	
	Administrative Model	168
	Delegating Active Directory Domain Services Administration	168
	Using Group Strategy to Delegate Management Tasks	172
	Planning to Audit AD DS and Group Policy Compliance	180
	Planning Organizational Structure	182
	Lesson 2: Designing Enterprise-Level Group Policy Strategy	189
	Planning a Group Policy Hierarchy	190
	Controlling Device Installation	192
	Planning Authentication and Authorization	199

Chapter 5	Designing a Network Access Strategy	213
	Lesson 1: Perimeter Networks and Remote Access Strategies	. 216
	Designing the Perimeter Network	216
	Deploying Strategic Services in the Perimeter Network	223
	Designing a Remote Access Strategy	224
	Designing a RADIUS Solution for Remote Access	236
	Lesson 2: Designing Network Access Policy and Server and	245
	Domain Isolation	. 245
	Considerations for NAP Enforcement	245 252
	Planning NAP IPsec Enforcement	252
	Planning NAP VPN Enforcement	259
	Planning NAP 802.1x Enforcement	261
	Planning NAP DHCP Enforcement	265
	Domain and Server Isolation	267
Chapter 6	Design a Branch Office Deployment	277
	Lesson 1: Branch Office Deployment	. 280
	Branch Office Services	280
	Branch Office Communications Considerations	295
	Lesson 2: Branch Office Server Security	.301
	Overview of Security for the Branch Office	302
	Securing Windows Server 2008 in the Branch Office	303
Chapter 7	Designing Remote Desktop Services and	
	Application Deployment	327
	Lesson 1: Designing Remote Desktop Services	. 329
	Planning a Remote Desktop Session Deployment	329
	Remote Desktop Licensing	331
	Deploying Applications Using Remote Desktop Web Access	337
	Planning the Deployment of Applications Using RemoteApp	338
	Planning RD Session Host Server Farms	340
	Planning the Migration to Remote Desktop Connection Broker	340

	Planning the Deployment of Remote Desktop Gateway Servers	342
	Planning for Secure Communications	344
	Designing for RD Virtualization Host Servers	345
	Designing for RemoteFX Content	346
	Lesson 2: Designing Application Deployment	. 352
	Designing Application Deployment using Group Policy	352
	Planning Application Deployment with System Center Essentials	354
	Planning the Deployment of Applications Using System Center Configuration Manager 2007	356
Chapter 8	Designing Virtualization	367
	Lesson 1: Designing Operating System Virtualization	.368
	Planning for Hyper-V	370
	Planning for Guest Operating Systems	371
	Managing Virtualized Servers	377
	Candidates for Virtualization	380
	Planning for Server Consolidation	381
	Lesson 2: Designing Application Virtualization	390
	Microsoft Application Virtualization	390
Chapter 9	Designing Solutions for Data Sharing, Data Security, and Business Continuity	403
	Lesson 1: Planning for Data Sharing and Collaboration	.405
	Planning a DFS Deployment	405
	DFS Namespaces Advanced Settings and Features	408
	DFS Replication Advanced Settings and Features	410
	Overview of the DFS Design Process	412
	Planning a SharePoint Infrastructure	413
	Lesson 2: Choosing Data Security Solutions	. 423
	Protecting Volume Data with BitLocker	423
	Choosing a BitLocker Authentication Mode	424
	BitLocker Security Design Considerations	425

	Planning for EFS	426
	Using AD RMS	428
	Lesson 3: Planning for System Recoverability and Availability	.434
	Planning AD DS Maintenance and Recovery Procedures	434
	Seizing Operations Master Roles	438
	Using Network Load Balancing to Support High-Usage Servers	439
	Using Failover Clusters to Maintain High Availability	441
Chapter 10	Planning and Designing a Public Key Infrastructure	451
	Lesson 1: Identifying PKI Requirements	. 453
	Reviewing PKI Concepts	453
	Identifying PKI-Enabled Applications	454
	Identifying Certificate Requirements	456
	Reviewing the Company Security Policy	459
	Assessing Business Requirements	459
	Assessing External Requirements	460
	Assessing Active Directory Requirements	460
	Assessing Certificate Template Requirements	461
	Lesson 2: Designing the CA Hierarchy	.464
	Planning the CA Infrastructure	464
	Lesson 3: Creating a Certificate Management Plan	. 475
	Selecting a Certificate Enrollment Method	475
	Creating a CA Renewal Strategy	479
	Defining a Revocation Policy	479
Chapter 11	Designing Software Update Infrastructure	
	and Managing Compliance	491
	Lesson 1: Designing a Software Update Infrastructure	. 493
	Microsoft Update as a Software Update Solution	493
	Windows Server Update Services as a Software	
	Update Solution	494
	System Center Essentials 2010	501
	System Center Configuration Manager 2007	504

L	Lesson 2: Managing Software Update Compliance	513
	Microsoft Baseline Security Analyzer	513
	System Center Configuration Manager 2007 Compliance and Reporting	517
	Planning and Deploying Security Baselines	518
	Answers	531
	Glossary	567
	Index	577

What do you think of this book? We want to hear from you!

Microsoft is interested in hearing your feedback so we can continually improve our books and learning resources for you. To participate in a brief online survey, please visit:

Introduction

This training kit is designed for enterprise administrators who have several years' experience managing the overall IT environment and architecture of medium to large organizations and who plan to take the Microsoft Certified Information Technology Professional (MCITP) 70-647 exam. As an enterprise administrator, you likely are responsible for translating business goals into technology decisions and designs and for developing mid-range and long-term strategies. You are responsible for making key decisions and recommendations about network infrastructure, directory services, identity management, security policies, business continuity, IT administrative structure, best practices, standards, and Service Level Agreements (SLAs). Your job role involves 20 percent operations, 60 percent engineering, and 20 percent support tasks. The Preparation Guide for Exam 70-647 is available at http://www.microsoft.com/learning/en/us/exam.aspx?ID=70-647.

By using this training kit, you learn how to do the following:

- Plan network and application services.
- Design core identity and access management components.
- Design support identity and access management components.
- Design for business continuity and data availability.

Refer to the objective mapping page in the front of the book to see where in the book each exam objective is covered.

Lab Setup Instructions

The exercises in this training kit require a minimum of two computers or virtual machines:

- One server running Windows Server 2008 R2 Enterprise configured as a domain controller.
- One computer running Windows Vista (Enterprise, Business, or Ultimate). (Windows 7 Pro, Enterprise, or Ultimate may be used; however, dialogs may be slightly different than described or shown.)

You can obtain an evaluation version of Windows Server 2008 R2 Enterprise from the Microsoft download center at http://www.microsoft.com/downloads/en/default.aspx.

All computers in these lab exercises must be connected to the same network. It is recommended that you use an isolated network that is not part of your production network to do the practice exercises in this book. To minimize the time and expense of configuring physical computers, using virtual machines is recommended. To run computers as virtual machines within Windows, you can use Virtual PC 2007, Virtual Server 2005 R2, Hyper-V, or third-party

virtual machine software. To download any of these virtual platforms, visit the Microsoft Download Center at http://www.microsoft.com/downloads/en/default.aspx.

Hardware Requirements

You can complete almost all practice exercises in this book by using virtual machines rather than real server hardware. The minimum and recommended hardware requirements for Windows Server 2008 and Windows Server 2008 R2 are listed in the following tables:

TABLE I-1 Windows Server 2008 Minimum Hardware Requirements

HARDWARE COMPONENT	MINIMUM REQUIREMENTS	RECOMMENDED
Processor	1GHz (x86), 1.4GHz (x64)	2GHz or faster
RAM	512 MB	2 GB
Disk Space	15 GB	40 GB

TABLE 1-2 Windows Server 2008 R2 Minimum Hardware Requirements

HARDWARE COMPONENT	MINIMUM REQUIREMENTS	RECOMMENDED
Processor	1.4GHz (x64) or 1.3GHz (x64 Dual Core)	2GHz or faster
RAM	512 MB	2 GB
Disk Space	32 GB	80 GB

If you intend to implement several virtual machines on the same computer (recommended), a higher specification will enhance your user experience. In particular, a computer with 4 GB of RAM and 100 GB of free disk space can host all the virtual machines specified for all the practice exercises in this book.

Preparing the Computer Running Windows Server 2008 R2 **Enterprise**

Detailed instructions for preparing for Windows Server 2008 R2 installation and installing and configuring the Windows Server 2008 R2 Enterprise domain controller are given in Chapter 1, "Planning Name Resolution and Internet Protocol Addressing." The required server roles are added in the practice exercises in subsequent chapters.

Preparing the Computer Running Windows Vista or Windows 7

Perform the following steps to prepare your computer running Windows Vista or Windows 7 for the exercises in this training kit.

Check Operating System Version Requirements

In System Control Panel (found in the System And Maintenance category), verify that the operating system version is Windows Vista or Windows 7 (Enterprise, Business, Professional, or Ultimate). If necessary, choose the option to upgrade to one of these versions.

Name the Computer

In System Control Panel, specify the computer name as **Melbourne**.

Configure Networking

To configure networking, carry out the following tasks:

- 1. In Control Panel, click Set Up File Sharing.
- **2.** In Network And Sharing Center, verify that the network is configured as a Private network and that File Sharing is enabled.
- **3.** In Network And Sharing Center, click Manage Network Connections.
- **4.** In Network Connections, open the properties of the Local Area Connection. Specify a static IPv4 address that is on the same subnet as the domain controller.

For example, the setup instructions for the domain controller specify an IPv4 address 10.0.0.11. If you use this address, you can configure the client computer with an IP address of 10.0.0.21. The subnet mask is 255.255.255.0, and the Domain Name System (DNS) address is the IPv4 address of the domain controller. You do not require a default gateway. You can choose other network addresses if you want to, provided that the client and server are on the same subnet.

Using the CD

The companion CD included with this training kit contains the following:

■ **Practice tests** You can reinforce your understanding of how to configure Windows Vista and Windows 7 by using electronic practice tests you customize to meet your needs from the pool of Lesson Review questions in this book, or you can practice for the 70-647 certification exam by using tests created from a pool of 200 realistic exam questions to ensure that you are prepared.

■ An eBook An electronic version of this book is included for when you do not want to carry the printed book with you. The eBook is available in two formats: Portable Document Format (PDF), which can be viewed by using Adobe Acrobat or Adobe Reader, and XML Paper Specification (XPS).

How to Install the Practice Tests

To install the practice test software from the companion CD to your hard disk, do the following:

1. Insert the companion CD into your CD drive and accept the license agreement. A CD menu appears.

NOTE IF THE CD MENU DOES NOT APPEAR

If the CD menu or the license agreement does not appear, AutoRun might be disabled on your computer. Refer to the Readme.txt file on the CD-ROM for alternative installation instructions.

2. Click Practice Tests and follow the instructions on the screen.

How to Use the Practice Tests

To start the practice test software, follow these steps:

- Click Start, click All Programs, and then select Microsoft Press Training Kit Exam Prep.
 A window appears that shows all the Microsoft Press training kit exam prep suites installed on your computer.
- 2. Double-click the lesson review or practice test you want to use.

NOTE LESSON REVIEWS VS. PRACTICE TESTS

Select the (70-647) Windows Server 2008 Enterprise Administrator (2nd Edition) lesson review to use the questions from the "Lesson Review" sections of this book. Select the (70-647) Windows Server 2008 Enterprise Administrator (2nd Edition) practice test to use a pool of 200 questions similar to those that appear on the 70-647 certification exam.

Lesson Review Options

When you start a lesson review, the Custom Mode dialog box appears so that you can configure your test. You can click OK to accept the default settings, or you can customize the number of questions you want, how the practice test software works, the exam objectives

to which you want the questions to relate, and whether you want your lesson review to be timed. If you are retaking a test, you can select whether you want to see all the questions again or only the questions you missed or did not answer.

After you click OK, your lesson review starts.

- To take the test, answer the questions and use the *Next* and *Previous* buttons to move from question to question.
- After you answer an individual question, if you want to see which answers are correct—along with an explanation of each answer—click Explanation.
- If you prefer to wait until the end of the test to see how you did, answer all the questions, and then click Score Test. You will see a summary of the exam objectives you chose and the percentage of questions you got right overall and per objective. You can print a copy of your test, review your answers, or retake the test.

Practice Test Options

When you start a practice test, you choose whether to take the test in Certification Mode, Study Mode, or Custom Mode.

- **Certification Mode** Closely resembles the experience of taking a certification exam. The test has a set number of questions. It is timed, and you cannot pause and restart the timer
- **Study Mode** Creates an untimed test during which you can review the correct answers and the explanations after you answer each question.
- **Custom Mode** Gives you full control over the test options so that you can customize them as you like.

In all modes, the user interface when you are taking the test is basically the same, but has different options enabled or disabled, depending on the mode. The main options are discussed in the previous section, "Lesson Review Options."

When you review your answer to an individual practice test question, a "References" section is provided that lists where in the training kit you can find the information that relates to that question and provides links to other sources of information. After you click Test Results to score your entire practice test, you can click the Learning Plan tab to see a list of references for every objective.

How to Uninstall the Practice Tests

To uninstall the practice test software for a training kit, use the Programs And Features option in Windows Control Panel.

Acknowledgments

David Miller would like to acknowledge his coauthors, Paul Mancuso and John Policelli. Great job, guys. I am proud to be working with you. Thank you both.

All the authors would like to acknowledge and thank the talented teams from GrandMasters, LLC, and Microsoft Press for their tireless pursuit of accuracy, precision, and clarity. Thank you for your assistance, your support, and your skillful efforts.

Lastly, the authors would like to acknowledge and thank you, the reader, for your desire for self-improvement and your faith in us to produce a resource worthy of your time and consumption. We've done our best to make this book a powerful asset in your efforts to be a better IT professional. We hope you find it so. Thank you.

Support & Feedback

The following sections provide information on errata, book support, feedback, and contact information.

Errata

We've made every effort to ensure the accuracy of this book and its companion content. Any errors that have been reported since this book was published are listed on our Microsoft Press site:

http://go.microsoft.com/FWLink/?Linkid=219405

If you find an error that is not already listed, you can report it to us through the same page.

If you need additional support, please email Microsoft Press Book Support at mspinput@microsoft.com.

Please note that product support for Microsoft software is not offered through the addresses above.

We Want to Hear from You

At Microsoft Press, your satisfaction is our top priority, and your feedback our most valuable asset. Please tell us what you think of this book at http://www.microsoft.com/learning /booksurvey.

The survey is short, and we read every one of your comments and ideas. Thanks in advance for your input!

Stay in Touch

Let's keep the conversation going! We're on Twitter: http://twitter.com/MicrosoftPress.

Preparing for the Exam

icrosoft certification exams are a great way to build your resume and let the world know about your level of expertise. Certification exams validate your on-the-job experience and product knowledge. Although there is no substitute for on-the-job experience, preparation through study and hands-on practice can help you prepare for the exam. We recommend that you augment your exam preparation plan by using a combination of available study materials and courses. For example, you might use the Training Kit and another study guide for your "at home" preparation, and take a Microsoft Official Curriculum course for the classroom experience. Choose the combination that you think works best for you.



Planning Migrations, Trusts, and Interoperability

This chapter focuses on how to get Microsoft Windows Server 2008 R2 working with other technologies and other operating systems. In the first lesson, you learn which factors you need to consider when planning an organization's move from an existing Active Directory directory service environment to one based on Windows Server 2008 R2 Active Directory Domain Services (AD DS). You will also learn what steps to consider when planning a trust relationship between one AD DS environment and another. The second lesson in this chapter focuses on the topic of interoperability, which includes ensuring that users of Windows-based and UNIX-based computers are able to work seamlessly together. This lesson also includes information about technologies by which you can migrate services and applications that traditionally run on UNIX-based computers only, so that they can be hosted on computers on which the Windows Server 2008 R2 operating system is installed.

Exam objectives in this chapter:

- Plan for domain or forest migration, upgrade, and restructuring.
- Plan for interoperability.

Lessons in this chapter:

- Lesson 1: Planning for Migration, Upgrade, and Restructuring 139
- Lesson 2: Planning for Interoperability 148

Before You Begin

To complete the lessons in this chapter, you must have installed a Windows Server 2008 R2 Enterprise domain controller named Glasgow as described in Chapter 1, "Planning Name Resolution and Internet Protocol Addressing." No additional configuration is required for this chapter.



REAL WORLD

John Policelli

n the 10 years that I have been working with Active Directory, I have been involved in countless migrations and upgrades. Over these years, I have had the opportunity to see the evolution of Active Directory migrations. As one would expect, the migration processes have improved with the progression of the technology and the maturity of the product. I have also seen the complexity of migrations increase substantially over the years. Organizations have had to migrate and upgrade for fairly basic technical reasons, such as staying within support and leveraging new features, as new versions of the Windows Server operating system have been released. However, organizations in this day and age have important business drivers, such as mergers and acquisitions and increased pressure to consolidate, which often result in very complex migrations. I've come to realize that the most complex and difficult migrations are much more achievable through proper planning.

Lesson 1: Planning for Migration, Upgrade, and Restructuring

Although it is possible to add a member server running Windows Server 2008 R2 to an existing Microsoft Windows Server 2003 domain, at some point in your organization's migration to Windows Server 2008 R2, you are going to want to upgrade your organization's domain controllers. In this lesson, you learn which steps you need to take to move from a network environment that is dependent on a previous version of Microsoft Windows to a Windows Server 2008 R2 Active Directory-based network infrastructure.

After this lesson, you will be able to:

- Prepare the environment for Windows Server 2008 R2.
- Migrate objects.
- Plan domain consolidation.

Estimated lesson time: 40 minutes

Migration Paths

You can take one of three general paths to move from an existing AD DS environment to a Windows Server 2008 R2 AD DS environment. These paths are known as the domain upgrade, the domain restructure, and the upgrade-then-restructure. When planning which method to use, consider factors such as the amount of time the migration should take and the availability of new server hardware. An operating system upgrade is an ideal time to reassess your business requirements and compare these to your existing AD DS design, and potentially identify opportunities for increased efficiencies and cost savings.

Domain Upgrade Migration Path

The domain upgrade migration path involves upgrading the operating system of a domain controller running Windows Server 2003 or Windows Server 2008 to Windows Server 2008 R2 or installing Windows Server 2008 R2 domain controllers into a Windows 2000 Server or Windows Server 2003 domain. If you are planning to add Windows Server 2008 R2 domain controllers to a domain, you need to ensure that domains in your organization are at the Windows 2000 Native functional level or higher. Domains at the Windows 2000 mixed or Windows Server 2003 interim functional level do not support Windows Server 2008 R2 domain controllers. There is no direct upgrade path between Windows 2000 Server and Windows Server 2008 R2. Plan to use the domain upgrade migration path when you will not have access to a significant amount of new server hardware on which to install new deployments of Windows Server 2008 R2.

Domain Restructure Migration Path

The domain restructure migration path involves copying AD DS objects from the original domain or forest to the new Windows Server 2008 R2 domain or forest, using tools, such as the Active Directory Migration Tool, covered later in this lesson. After all objects are migrated, the domain controllers in the original domain or forest are decommissioned. The domain restructure migration path includes the following advantages:

- The original environment remains the same until the migration is completed. Users are not forced to the new environment until it is tested and ready.
- It enables the selective migration of objects. When you perform a domain upgrade, all objects are upgraded, including those that are redundant, inactive, and no longer necessary. Domain restructure migrations enable organizations to clean up their environments as they transition to the new technology.

The domain restructure migration requires you to have enough new server hardware to support both the original and destination environments concurrently. If the budget does not allow for new server hardware, the domain upgrade migration path is a more feasible alternative. Although it is possible to perform a domain restructure migration using virtualization, you should avoid this approach unless you are planning an AD DS deployment that primarily involves virtualized domain controllers.

Upgrade-Then-Restructure Migration Path

The upgrade-then-restructure migration path, also known as a two-phase migration, involves upgrading the original domain or forest and then migrating AD DS objects to a new Windows Server 2008 R2 domain or forest. This process essentially combines the domain upgrade and domain restructure approaches, enabling an organization to benefit immediately from a Windows Server 2008 R2 upgrade and then to transition to new Windows Server 2008 R2 domain controller hardware at some point in the future, with the added benefit of removing unnecessary AD DS objects through the selective migration process.

Active Directory Migration Tool

You can use the Active Directory Migration Tool v3.2 (ADMT v3.2) to migrate AD DS objects within a forest, referred to as an intraforest migration, or to migrate objects to another forest, referred to as an interforest migration. You can use the ADMT to migrate users, groups, managed service accounts, computers, and trusts. The ADMT has a simulation mode that enables administrators to evaluate the results of planned migrations prior to performing the actual migrations.

MORE INFO OBTAIN THE ACTIVE DIRECTORY MIGRATION TOOL

You can obtain the Active Directory Migration Tool from the Microsoft Web site at http://www.microsoft.com/downloads/en/details.aspx?FamilyID=20c0db45-db16-4d10 -99f2-539b7277ccdb.

Upgrading an Existing Domain to Windows Server 2008 R2

There are two basic strategies for transitioning from an existing domain to a Windows Server 2008 R2 AD DS domain. The first strategy is to introduce new Windows Server 2008 R2 domain controllers into the forest and then either to retire or upgrade existing Windows Server 2003 or Windows Server 2008 domain controllers. The second strategy is simply to perform an in-place upgrade of all existing Windows Server 2003 or Windows Server 2008 domain controllers. Both of these strategies are useful when pursuing the domain upgrade migration path.

Preparing the Environment

You need to perform several steps prior to adding a Windows Server 2008 R2 domain controller to an existing AD DS environment, even if you do not intend to change the current domain or forest functional level. These steps include ensuring that existing domain controllers in the environment have appropriate patches and service packs installed and that the AD DS schema has been appropriately prepared for the introduction of Windows Server 2008 R2 domain controllers.

If you are planning to add a Windows Server 2008 R2 domain controller to a domain that has active Windows 2000 Server domain controllers, which is possible when using the Windows 2000 Native domain and forest functional level, you must ensure that all Windows 2000 Server domain controllers have Service Pack 4 installed.

To prepare a forest for the installation of Windows Server 2008 R2 domain controllers, run the *adprep /forestprep* command on the schema master. To execute this command successfully, the user account must be a member of the Enterprise Admins, Schema Admins, and Domain Admins groups.

To prepare a forest for the installation of a read-only domain controller (RODC), run the *adprep /rodcprep* command on the schema master. This command needs to be run only once on the schema master and does not need to be run in each domain in the forest in which you intend to install Windows Server 2008 R2 RODCs. As is the case with *adprep /forestprep*, to execute this command successfully, the user account must be a member of the Enterprise Admins, Schema Admins, and Domain Admins groups.

After you have completed the forest-level preparation tasks, you must prepare each domain in the forest where you plan to install Windows Server 2008 R2 domain controllers. A user who is a member of that domain's Domain Admins group must run the *adprep* /domainprep /gpprep domain preparation command on the domain controller that holds the infrastructure master role. After this command has been run, Windows Server 2008 R2 domain controllers can be introduced to that domain.

MORE INFO MORE ON INFRASTRUCTURE PREPARATION

To learn more about preparing an existing Active Directory infrastructure for an upgrade to Windows Server 2008 R2 AD DS, consult the following Web page: http://technet2.microsoft.com/windowsserver2008/en/library/7120ec57-ad86-4369 -af22-773ed9b097fc1033.mspx?mfr=true.

In-Place Domain Controller Upgrade

Upgrading each domain controller in the domain from Windows Server 2003 or Windows Server 2008 to Windows Server 2008 R2 works well within the limitations of the types of upgrades you can perform. The ability to perform in-place upgrades becomes slightly more complicated with Windows Server 2008 R2 because of the fact that Windows Server 2008 R2 only includes x64 support; there are no x86 editions of Windows Server 2008 R2. It is quite likely that you have existing domain controllers that have an x86 edition of Windows Server installed. Cross-architecture in-place upgrades, for example x86 to x64, are not supported. Additionally, in-place upgrades from computers that have operating systems prior to Windows Server 2003 SP2 are not supported.



EXAM TIP

For the 70-647 exam, ensure that you understand the upgrade paths from previous versions of Windows Server to Windows Server 2008 R2 because these affect the Active Directory Domain Services upgrade paths.

MORE INFO WINDOWS SERVER 2008 R2 UPGRADEPATHS

You can obtain more information on the supported and unsupported upgrade paths for Windows Server 2008 R2 from the Microsoft Web site at http://www.microsoft.com /windowsserver2008/en/us/migration-paths.aspx.



Ouick Check

- 1. On which domain controller should you perform the first forest preparation task?
- 2. Which of the Windows Server 2003 domain functional levels do not support the introduction of Windows Server 2008 R2 domain controllers?

Quick Check Answers

- 1. You must run adprep /forestprep on the domain controller hosting the schema
- 2. The Windows Server 2003 interim domain functional level does not support Windows Server 2008 R2 domain controllers.

Cross-Forest Authentication

The forest is the ultimate security boundary for AD DS. Organizations often have multiple AD DS forests or have partners with AD DS forests, for which the security boundary must be extended. Cross-forest authentication consists of enabling users in one forest to access resources in another forest. Cross-forest authentication is usually achieved by using forest trust relationships. Forest trust relationships are transitive; they allow users in any domain in one forest to access resources in any domain in another forest. In addition to forest trust relationships, external trusts can be used to provide cross-forest authentication. External trusts are created between domains in two separate forests and enable users in one domain to access resources in the other domain. Active Directory Federation Services (AD FS) also provides a method of granting access to forest resources; you will learn about this technology in Lesson 2, "Planning for Interoperability."

When planning a trust, you must consider the following factors:

- Whether a forest trust or external trust is required
- The direction of the trust
- The level of authentication that will be allowed through the trust
- Whether Security Identifier (SID) filtering should be implemented

Because trust relationships extend the AD DS security boundary, it is important to ensure that you grant only the minimum required access needed to meet business and technical requirements.

You can determine whether a forest trust or external trust is required by assessing the location of the users requiring access and the resources to which they require access. As previously mentioned, forest trusts are transitive. Therefore, if users from any domain in one forest require access to resources in any domain in another forest, then a forest trust is required. On the other hand, if users from a single domain in one forest require access to resources in a single domain in another forest, an external trust is better suited.

Once you've determined whether a forest trust or external trust is required, you must decide on the direction of trust. Forest trusts and external trusts can be one-way or two-way. A two-way trust is only required when users in each forest or domain need to access resources located in the other domain or forest. One-way trusts will suffice when bidirectional access is not required.

Trust relationships provide a pathway for all authentication requests between the forests or domains. By default, any user can authenticate over a trust relationship. However, selective authentication enables you to restrict which users can authenticate over a trust. Effectively, selective authentication can be used to limit the groups of users who are able to access resources across the trust and enables you to limit which computers in the trusting forest can be accessed across the trust. You can configure selective authentication when you first create the trust or alter the properties of an existing trust, as shown in Figure 3-1. If you choose not to implement selective authentication, plan to remove the Authenticated Users group from all sensitive resources in the trusting domain.

SID History is a feature that supports the migration of user and group accounts between domains and allows the user accounts to retain access to resources in their original domain. SID filtering prevents users from using SIDs stored in the SIDHistory attribute when accessing resources in a trusting forest. A new SID will be assigned to the account when it is moved to the new domain, and that new SID will not be assigned access to the resources that are yet to be migrated from the original domain. SID filtering can block the SIDHistory attribute across the forest trust, which ensures that accounts that have been migrated to a trusted forest no longer have access to resources in the original forest unless explicitly specified. When enabled, any SIDs from domains other than the trusted domain are ignored. For example, SID filtering is enabled by default on any trust created using a computer running Windows Server 2008 R2. Disable SID filtering only during the migration of user and group accounts from one forest to another. This allows access to resources during the migration process. After the migration is complete, plan to reenable SID filtering.

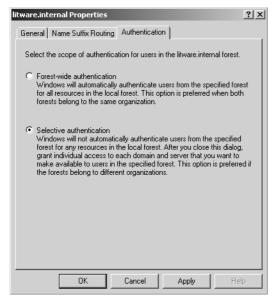


FIGURE 3-1 Configuring selective authentication

PRACTICE Planning Forest Migration to Windows Server 2008 R2

Tailspin Toys has a 15-domain AD DS forest that contains a mix of domains running at the Windows 2000 Mixed, Windows Server 2003 Interim, and Windows Server 2003 functional levels. You are planning the transition of the Tailspin Toys environment so that the forest operates at the Windows Server 2008 R2 functional level.

The trafalgar.tailspintoys.internal, warragul.tailspintoys.internal, and bairnsdale.tailspintoys .internal domains are running at the Windows Server 2003 Interim level.

The yarragon.tailspintoys.internal, traralgon.tailspintoys.internal, and morwell.tailspintoys .internal domains contain only Windows 2000 Server domain controllers. The existing domain controller hardware in each of these domains will support Windows Server 2008 R2 domain controllers if they are running the Server Core installation. You want to deploy RODCs at several sites within these domains, and budget is available for one new Windows Server 2008 R2 domain controller, including hardware, for each of these domains.

EXERCISE Plan the Migration of the Tailspin Toys Forest to Windows Server 2008

In this exercise, you review the aforementioned business and technical requirements as part of planning a migration to Windows Server 2008 R2 AD DS at Tailspin Toys.

- **1.** Which steps should you include in your plans with respect to the *tailspintoys.internal* root domain?
 - Join a Windows Server 2008 R2 member server to the domain.
 - Run *adprep* /forestprep on the schema master.
 - Run adprep /rodcprep on the schema master.

This is because you must deploy RODCs in several domains in the forest.

- 2. Which steps should you include in your plans to transition the *yarragon.tailspintoys internal* domain to the Windows Server 2008 R2 functional level?
 - Ensure that all Windows 2000 Server domain controllers have Service Pack 4 installed.
 - Ensure that *adprep /rodcprep* has been run on the schema master.
 - Join the Windows Server 2008 R2 member server to the domain.
 - Run *adprep /domainprep /gpprep* on the infrastructure master in the domain.
 - Promote the Windows Server 2008 R2 member server to domain controller. Seize all domain operations master roles for this domain controller.
 - Demote existing Windows 2000 Server domain controllers.
 - Upgrade the domain functional level to Windows Server 2008 R2.
 - Perform clean installations of Windows Server 2008 R2 Server Core on the hardware originally used by the Windows 2000 domain controllers.
 - Promote these computers running Windows Server 2008 R2 Server Core to domain controllers or RODCs as necessary.

Lesson Summary

- Run adprep /forestprep on the domain controller hosting the schema master role.
- To upgrade a domain in a forest that has been prepared using *adprep /forestprep*, run the *adprep /domainprep /gpprep* command on the domain controller that holds the infrastructure master role.

- Selective authentication stops users from trusted domains from being treated automatically as members of the Authenticated Users group in the trusting domain.
- SID filtering ensures that only SIDs from the trusted domain can be used when users attempt to access resources in the trusting domain. SID filtering is enabled by default on trusts created between Windows Server 2008 R2 domains. SID filtering is often disabled during cross-forest migration, allowing migrated user accounts access to resources in the source environment until the migration is complete.
- You can use the Active Directory Migration Tool to migrate objects between domains and forests.

Lesson Review

You can use the following questions to test your knowledge of the information in Lesson 1, "Planning for Migration, Upgrade, and Restructuring." The questions are also available on the companion CD if you prefer to review them in electronic form.

NOTE ANSWERS

Answers to these questions and explanations of why each answer choice is correct or incorrect are located in the "Answers" section at the end of the book.

- Assuming that the operations master roles are distributed across Windows Server 2003 domain controllers in the forest root domain so that no one domain controller hosts more than a single role, on which of the following computers should you run the adprep /forestprep command?
 - **A.** Domain controller hosting the PDC emulator role
 - **B.** Domain controller hosting the schema master role
 - **C.** Domain controller hosting the RID master role
 - **D.** Domain controller hosting the infrastructure master role
 - **E.** Domain controller hosting the domain naming master role
- 2. You have upgraded the forest root domain so that it now has Windows Server 2008 R2 domain controllers. You now plan to upgrade a child domain in the same forest. Assuming that no domain controller in the forest hosts more than one flexible single master operations (FSMO) role, on which domain controller in the child domain should you run the adprep /domainprep /gpprep command?
 - A. Domain controller hosting the PDC emulator role
 - **B.** Domain controller hosting the schema master role
 - C. Domain controller hosting the RID master role
 - **D.** Domain controller hosting the infrastructure master role
 - **E.** Domain controller hosting the domain naming master role

- 3. You are planning the migration of several thousand user accounts from the *maffra* .contoso.internal domain to the traralgon.fabrikam.internal domain. Each domain is in a separate AD DS forest. Each AD DS forest is configured to run at the Windows Server 2008 R2 functional level, and the forests share a two-way forest trust. During the migration, you want to ensure that migrated user accounts are able to access resources in both domains. Which of the following should you plan to do during the migration?
 - A. Disable SID filtering.
 - B. Enable SID filtering.
 - **C.** Configure Selective Authentication.
 - **D.** Configure name suffix routing.
- 4. You are planning a two-way forest trust between the Contoso and Fabrikam organizations. You want to ensure that only authorized users from each trusted forest have access to resources in the trusting forest. Many resources are available to authenticated users in each forest. These resources should not be available to users in the trusted forest unless explicitly allowed. Which of the following plans should you make?
 - A. Implement selective authentication.
 - B. Implement SID filtering.
 - **C.** Implement user principal name (UPN) suffix routing.
 - **D.** Implement forest-wide authentication.

Lesson 2: Planning for Interoperability

Organizations of all sizes are increasingly collaborating with partners and customers. Traditionally, this collaboration results in the need to manage multiple user accounts and groups, as well as the exchange of private information. The interoperability capabilities built into Microsoft's Identity and Access solutions now enable organizations to securely collaborate with partners and vendors without users having to exchange private information. Moreover, it enables users to move seamlessly between applications across the enterprise and other organizations through consistent, persistent identity and credentials. This capability allows organizations to more securely establish and extend trust with partners and other external groups while reducing the complexity of managing multiple identities. Part of an enterprise administrator's job is to make the user experience seamless. In this lesson, you will learn how you can use Windows Server 2008 R2 to enable disparate technologies to interoperate.

After this lesson, you will be able to:

- Determine the types of scenarios in which it is necessary to deploy AD FS 2.0.
- Determine which interoperability technology to deploy for UNIX-based computers, based on organizational needs.

Estimated lesson time: 40 minutes

Planning Active Directory Federation Services

AD FS allows organizations to more securely establish and extend trust with partners and other external groups while reducing the complexity of managing multiple identities. AD FS accomplishes this by securely sharing digital identity and entitlement rights across a set of preconfigured security boundaries. For example, AD FS enables you to configure a web application on your network to use a directory service on a trusted partner organization's network for authentication. AD FS enables user accounts from one organization to access the applications of another organization while still enabling full administrative control to each organization's IT departments. Rather than having to create a new account for a person when you need to grant access to a web application that you manage, you trust the partner organization's directory service. Users from the partner organization can then authenticate to your organization's web application using their own organization's credentials.

Windows Server 2008 and Windows Server 2008 R2 include AD FS 1.1, which can be installed through Server Manager. Microsoft released AD FS 2.0 after Windows Server 2008 R2 was released. AD FS 2.0 is not integrated into the Windows Server 2008 R2 operating system or Service Pack 1 for Windows Server 2008 R2. AD FS 2.0 must be downloaded and installed separately. For information on downloading and installing the software, visit the following link: http://technet.microsoft.com/en-us/library/dd807096(WS.10).aspx.

AD FS 2.0 has the following features:

- An enterprise claims provider for claims-based applications
- A Federation Service for identity federation across domains
- Improved support for federation trusts
- An enhanced snap-in management console

An AD FS deployment can include the following components:

- **Federation Server** A computer running Windows Server 2008 or Windows Server 2008 R2 that has been configured using the AD FS 2.0 Federation Server Configuration Wizard to act in the federation server role. A federation server issues tokens and serves as part of a Federation Service.
- Federation Server Proxy A computer running Windows Server 2008 or Windows Server 2008 R2 that has been configured using the AD FS 2.0 Proxy Configuration Wizard to act in the federation server proxy role. A federation server proxy provides an additional layer of security to the Federation Service.
- Claim A statement that one subject makes about itself or another subject. For example, the statement can be about a name, identity, key, group, privilege, or capability. Claims have a provider that issues them, and they are given one or more values. They are also defined by a claim value type and, possibly, associated metadata.
- Claim Rule A rule that is created with a claim rule template or that is written using the claim rule language in AD FS 2.0 that defines how to generate, transform, pass through, or filter claims.
- Attribute Store A database or directory service that contains attributes about clients. These attributes can be used to issue claims about the clients. For example, AD FS 2.0 supports the use of either AD DS or Microsoft SQL Server as the attribute store for a claims provider.
- Claims Provider A Federation Service that issues claims for a particular transaction.
- **Relying Party** A Federation Service or application that consumes claims a particular transaction.
- Certificate The Federation Service in AD FS 2.0 uses certificates for issuing and receiving tokens, publishing federation metadata, or communicating through Secure Sockets Layer (SSL).
- **Endpoints** Endpoints provide access to the federation server functionality of AD FS 2.0, such as token issuance, and the publishing of federation metadata.
- **Information Card** Information cards, which a claims provider can issue, that represent a user's digital identity.

One of the most important aspects of designing AD FS 2.0 is selecting the appropriate AD FS 2.0 design. To do so, you must first identify your deployment goals. Typically, AD FS 2.0 deployment goals fall into one of the following three categories:

- Provide your Active Directory users access to your claims-aware applications and services
- Provide your Active Directory users access to the applications and services of other organizations
- Provide users in another organization access to your claims-aware applications and services

After you have identified your deployment goals, you can go ahead and map your deployment goals to an AD FS 2.0 design. AD FS 2.0 includes the following designs:

- Web Single Sign-On (SSO) design
- Federated Web SSO design

In the Web SSO design, users must authenticate only once to access multiple AD FSsecured applications or services. In this design, all users are external and no federation trust exists because there are no partner organizations. Typically, you deploy this design when you want to provide individual consumer or customer access to one or more AD FS 2.0-secured services or applications over the Internet. With the Web SSO design, an organization that typically hosts an AD FS-secured application or service in a perimeter network can maintain a separate store of customer accounts in the perimeter network, which makes it easier to isolate customer accounts from employee accounts.

The Federated Web SSO design involves secure communication that spans multiple firewalls, perimeter networks, and name-resolution servers, in addition to the entire Internet routing infrastructure. Typically, this design is used when two organizations agree to create a federation trust relationship to allow users in one organization (the account partner organization) to access web-based applications or services, which are secured by AD FS 2.0, in the other organization (the resource partner organization).

MORE INFO MORE ON AD FS 2.0 DESIGN

To learn more about designing AD FS 2.0, consult the following link: http://technet .microsoft.com/en-us/library/adfs2-design-guide(WS.10).aspx.



Quick Check

- 1. What does the deployment of AD FS 2.0 enable you to accomplish?
- 2. Which role services are included with AD FS 2.0?

Quick Check Answers

- 1. The deployment of AD FS 2.0 enables you to accomplish a single-sign-on solution for a group of related web applications.
- 2. AD FS 2.0 includes the Federation Server and the Federation Server Proxy roles.

Planning for UNIX Interoperability

As an enterprise administrator, you are aware that many companies do not settle on a single company's operating system solutions for the clients and servers. In some cases, your organization might choose an alternative solution because it meets a particular set of needs at a particular point in time; in other cases, you might inherit a diverse operating system environment when your company acquires a subsidiary. In either situation, it is your job as enterprise administrator to ensure that these diverse systems interoperate in a seamless manner. Windows Server 2008 R2 includes several features and role services that can assist in integrating UNIX-based operating systems in a Windows Server 2008 R2 infrastructure.

Identity Management

Identity Management for UNIX is a role service, available under the Active Directory Domain Services role, that enables you to integrate your Windows users in existing environments that host UNIX-based computers. You are most likely to deploy this feature in predominantly UNIX-based environments and where Windows users and computers running Windows must integrate in an existing UNIX-based infrastructure. Identity Management for UNIX is compatible with Internet Engineering Task Force (IETF) Request for Comments (RFC) 2307, "An Approach for Using LDAP as a Network Information Service." A Lightweight Directory Access Protocol (LDAP) server resolves network password and Network Information Service (NIS) attribute requests. LDAP is a directory services protocol commonly used in UNIX environments in a way very similar to how AD DS is used on Windows networks.

MORE INFO MORE ON IDENTITY MANAGEMENT FOR UNIX

To learn more about Identity Management for UNIX, consult the following TechNet link: http://technet2.microsoft.com/windowsserver2008/en/library/ffad69a4-4a3f-4161-8a0c-dd6c1b9f288f1033.mspx?mfr=true.

Password Synchronization

The Password Synchronization component of Identity Management for UNIX simplifies the process of maintaining secure passwords in environments in which computers running UNIX and Windows are present and used by staff. When Password Synchronization is deployed, the user's password on all UNIX computers in the environment will also be changed when a user changes his or her password in AD DS. Similarly, you can configure the Password

Synchronization component to change a password automatically in AD DS when a user's UNIX password is changed. You configure the direction of password synchronization by setting the password synchronization properties as shown in Figure 3-2. Access the Password Synchronization Properties dialog box using the Microsoft Identity Management for UNIX console.

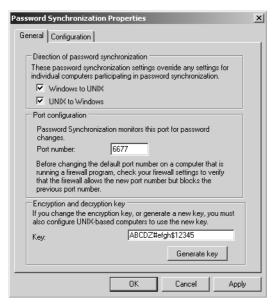


FIGURE 3-2 Configuring Password Synchronization Properties

Password Synchronization is supported between Windows Server 2008 R2 and the following UNIX-based operating systems:

- Hewlett Packard HP UX 11i v1
- IBM AIX version 5L 5.2 and 5L 5.3
- Novell SUSE Linux Enterprise Server 10
- Red Hat Enterprise Linux 4 Server
- Sun Microsystems Solaris 10 (SPARC architecture only)

You should deploy Password Synchronization on all domain controllers in a domain in which it is needed. Any newly deployed domain controllers in the domain should also have this feature installed. Microsoft also recommends that you demote a domain controller before removing Password Synchronization. Ensure that the password policies on the UNIX computers and within the Windows domain are similarly restrictive. Inconsistent password policies will result in a synchronization failure if a user is able to change a password on a less-restrictive system because the password will not be changed on the more-restrictive system due to the password policy. When configuring Password Synchronization, best practice is

to ensure that the passwords of sensitive accounts, such as those of administrators from both UNIX and Windows environments, are not replicated. By default, members of the local Windows Administrators and Domain Administrators groups are not replicated.

MORE INFO MORE ON PASSWORD SYNCHRONIZATION

To learn more about Password Synchronization, consult the following TechNet document: http://technet2.microsoft.com/windowsserver2008/en/library/e755c195-e7e0-4a38-9531 -47a31e6e2aea1033.mspx?mfr=true.

Subsystem for UNIX-Based Applications

Subsystem for UNIX-Based Applications (SUA) is a Windows Server 2008 R2 feature that enables enterprises to run UNIX-based applications on computers running Windows Server 2008 R2. SUA provides a UNIX-like environment, including shells, a set of scripting utilities, and a software development kit (SDK). SUA also provides support for case-sensitive file names, compilation tools, job control, and more than 300 popular UNIX utilities, commands, and shell scripts. You can install SUA as a Windows feature by using the Add Features Wizard.

A computer running Windows Server 2008 R2 that has the SUA feature installed enables two separate command-line environments: a UNIX environment and a Windows environment. Applications execute within a specific environment. A UNIX command executes within the UNIX environment, and a Windows command executes within the Windows environment. Although the environments are different, commands executing in these environments can manipulate files stored on Windows volumes normally. For example, you can use the UNIX-based *grep* command under SUA to search a text file stored on an NTFS volume.

UNIX applications that run on existing computers can be ported to run on Windows Server 2008 R2 under the SUA subsystem. This enables organizations to migrate existing applications that run on UNIX computers to Windows Server 2008 R2. SUA supports connectivity to Oracle and SQL Server databases by using the Oracle Call Interface (OCI) and Open Database Connectivity (ODBC) standards. SUA also includes support that enables developers to debug Portable Operating System Interface (POSIX) processes by using Microsoft Visual Studio. POSIX is a collection of standards that define the application programming interface (API) for software that is compatible with UNIX-based operating systems.

MORE INFO MORE ON SUBSYSTEM FOR UNIX-BASED APPLICATIONS

To learn more about the Windows Server 2008 R2 Subsystem for UNIX-Based Applications, consult the following TechNet link: http://technet2.microsoft.com/windowsserver2008/en/library/f808072e-5b17-4146-8188-f0b3b7e5c6291033.mspx?mfr=true.

Server for NIS

Server for NIS enables a Windows Server 2008 R2 domain controller to act as a master NIS server for one or more NIS domains. Server for NIS provides a single namespace for NIS and Windows domains that an enterprise administrator can manage by using a single set of tools. Server for NIS stores the following NIS map data in AD DS:

- Aliases
- Bootparams
- Ethers
- Hosts
- Group
- Netgroup
- Netid
- Netmasks
- Networks
- Passwd
- Protocols
- Rpc
- Services
- Pservers
- Shadow

It is possible to deploy Server for NIS on other domain controllers located in the same domain as the master NIS server. This enables these domain controllers to function as NIS subordinate servers, and NIS data is replicated through AD DS to the servers hosting the Server for NIS role. UNIX-based computers can also function as NIS subordinate servers because Server for NIS uses the same replication protocol to propagate NIS data to UNIX-based subordinates as a UNIX-based NIS master server does. When considering the deployment of Server for NIS in an integrated environment, remember that a computer running Windows Server 2008 R2 must hold the master NIS server role. A computer running Windows Server 2008 R2 cannot function as an NIS subordinate server to a UNIX-based NIS master.

When planning the migration from UNIX-based NIS servers to Windows-based NIS servers, your first task is to move the NIS maps to the new Windows Server 2008 R2 NIS server. After you do this, the computer running Windows Server 2008 R2 can function as an NIS master. It is possible to move multiple NIS domains to a single Windows Server 2008 R2 domain controller. Although you can configure Server for NIS to support multiple NIS domains concurrently, you can also merge the domains after they have been migrated to the Windows Server 2008 R2 domain controller running Server for NIS.

You are likely to plan the deployment of Server for NIS when you want to retire an existing NIS server infrastructure even though NIS clients are still present on your organizational network. Server for NIS enables you to consolidate your server infrastructure around the Windows Server 2008 R2 operating system while enabling UNIX-based NIS client computers to continue functioning normally on your organizational network.

When planning the deployment of Server for NIS, remember that this component is installed as a role service under the AD DS server role. Server for NIS can be installed only on a Windows Server 2008 R2 domain controller. You cannot deploy Server for NIS on a standalone computer running Windows Server 2008 R2 or on a member server running Windows Server 2008.

MORE INFO MORE ON SERVER FOR NIS

To learn more about Server for NIS, consult the following TechNet link: http://technet2.microsoft.com/windowsserver2008/en/library/f8ce4afa-e9b4-4e1c -95bd-d8de161c414b1033.mspx?mfr=true.

Services for Network File System

Services for Network File System (NFS) enables file sharing between Windows-based and UNIX-based computers. Plan to deploy Services for NFS if your environment contains a large number of UNIX-based client computers that need to access the same shared files as the Windows-based client computers on your organization's network. Figure 3-3 shows the NFS Advanced Sharing dialog box on a computer running Windows Server 2008 R2 configured with Services for NFS.

During the deployment of Services for NFS, you must configure AD DS lookup resolution for UNIX group ID and UNIX user ID (GID and UID). You do this by installing the Identity Management for UNIX Active Directory schema extension that is included in Windows Server 2008 R2. Lesson 1 of this chapter covered extending the schema in preparation for the deployment of the first Windows Server 2008 R2 domain controller in a domain. You can then configure identity mapping by configuring the properties of Services for NFS and specifying the domain in the forest in which Identity Management for UNIX has been installed. Figure 3-4 shows identity mapping configuration for Services for NFS.

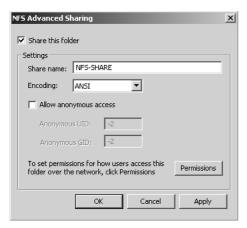


FIGURE 3-3 Configuring an NFS share

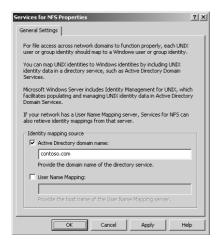


FIGURE 3-4 Configuring NFS identity mapping

MORE INFO MORE ON SERVICES FOR NFS

To learn more about Services for NFS, consult the following TechNet document: http://technet2.microsoft.com/windowsserver2008/en/library/1f02f8b2-e653-4583 -8391-84d3411badd11033.mspx?mfr=true.

PRACTICE Planning for Interoperability

Wingtip Toys is a moderate-sized enterprise that has 15 branch offices located across the southeastern states of Australia. Wingtip Toys wants to move away from its existing network infrastructure that includes both Windows-based and UNIX-based computers to a more

homogeneous operating system environment. The company has a mixture of UNIX-based client and server computers at each branch office. UNIX-based client computers authenticate against the NIS service running on a UNIX server at each branch location. All existing UNIX-based client computers currently access shared files from UNIX servers. These shared files should be moved to a Windows-based platform. Previous attempts to achieve this have failed due to problems synchronizing user accounts and passwords between the disparate platforms. Because of budgetary constraints, management has asked that the UNIX servers at Wingtip Toys be decommissioned first, with a gradual transition from UNIX-based client computers to computers running Windows Vista over the next 24 months.

EXERCISE Plan the Interoperability Strategy for Phasing Out UNIX-Based Computers at Wingtip Toys

In this exercise, you review the preceding business and technical requirements as part of a planned a migration from UNIX-based computers at Wingtip Toys.

- **1.** What steps must you perform to ensure that the NIS master server is a computer running Windows Server 2008 R2 rather than a UNIX-based computer?
 - Install Server for NIS on a Windows Server 2008 R2 domain controller at each site.

 Configure one Windows Server 2008 R2 domain controller as the master NIS server.
 - Migrate NIS maps to the new master NIS server.
 - Decommission existing NIS servers.
- 2. What steps must you perform to ensure that users who switch between Windowsbased and UNIX-based client computers use the same passwords for their user accounts?
 - Install Password Synchronization.
 - Ensure that password policies are compatible.
- **3.** What steps must you perform prior to decommissioning the UNIX-based file servers that UNIX-based client computers use?
 - Install Services for NFS on the file servers running Windows Server 2008 R2 that will replace the UNIX file servers.
 - Migrate files and permissions from the NFS shares on the UNIX-based computers to the NFS shares on the computers running Windows Server 2008 R2.
 - Decommission the UNIX file servers.

Lesson Summary

- Active Directory Federation Services (AD FS) 2.0 provides consistent, persistent identity and credentials that can flow between organizations, which helps reduce the need to manage multiple user accounts or group memberships.
- Services for Network File System (NFS) enables UNIX-based computers to access shared files hosted on a computer running Windows Server 2008 R2.

- Subsystem for UNIX-Based Applications (SUA) enables POSIX-compliant applications to execute on a computer running Windows Server 2008 R2.
- Server for Network Information Service (NIS) enables a computer running Windows Server 2008 R2 to act as a master NIS server. A computer running Windows Server 2008 R2 cannot function as a subordinate NIS server to a UNIX-based NIS master server.
- Identity Management for UNIX enables Windows-based computers to perform lookups on UNIX-based directories for authentication. The Identity Management for UNIX role service encompasses Server for Network Information Service, Password Synchronization, and Administration Tools components.
- Password Synchronization enables user account passwords on UNIX-based computers and Windows-based computers to be synchronized. Password policies on both UNIXbased and Windows-based computers must be similar; otherwise, synchronization errors can occur.

Lesson Review

You can use the following questions to test your knowledge of the information in Lesson 2, "Planning for Interoperability." The questions are also available on the companion CD if you prefer to review them in electronic form.

NOTE ANSWERS

Answers to these questions and explanations of why each answer choice is correct or incorrect are located in the "Answers" section at the end of the book.

- 1. In which of the following situations would you plan to deploy Active Directory Federation Services 2.0?
 - A. You need to share files on a computer running Windows Server 2008 R2 to clients running UNIX-based operating systems.
 - **B.** You need to synchronize user account passwords between computers running AD DS and UNIX-based computers.
 - **C.** You need to run POSIX-compliant applications on a computer running Windows Server 2008 R2.
 - **D.** You need to provide single sign on for a group of related web applications to users in a partner organization.
- 2. The organization that you work for wants your assistance in planning the deployment of a solution that will ensure that new employee data entered in the human resource Oracle 9i database is synchronized with your organization's Windows Server 2008 AD DS and Exchange Server 2007 deployments. Which of the following solutions would you consider deploying to meet this need?

- A. AD ES
- **B.** Microsoft Identity Lifecycle Manager 2007 Feature Pack 1
- C. Server for NIS
- D. Services for NES
- 3. Your predominantly Windows-based organization has recently acquired a company that uses UNIX-based computers for all client and server computers. The recently acquired company has a significant amount of spare office space. A nearby branch office has older facilities, so there is a plan to redeploy staff from this older facility to the recently acquired company's site. As part of this redeployment, it will be necessary to introduce computers running Windows Server 2008 R2 functioning as file servers. Which of the following Windows Server 2008 R2 role services or functions should you plan to deploy so that UNIX-based client computers will be able to access files hosted on a Windows Server 2008 R2 file server?
 - A. Subsystem for UNIX-Based Applications
 - B. Server for NIS
 - C. Services for NES
 - D. Network Policy Server
- 4. You are putting the finishing touches on a plan to migrate several branch offices to Windows Server 2008 R2. Each branch office currently has an old UNIX-based computer that hosts several POSIX-compliant applications. You want to minimize the amount of hardware present at each branch office. Which of the following items should you include in your Windows Server 2008 R2 branch office migration plan? (Choose two. Each answer forms part of the solution.)
 - **A.** Deploy the Remote Desktop Services role.
 - **B.** Deploy the Hyper-V role.
 - **C.** Deploy the Subsystem for UNIX-Based Applications feature.
 - **D.** Deploy the Active Directory Federation Services role.
 - **E.** Migrate the applications from the UNIX-based computer to Windows Server 2008 R2.

Chapter Review

To further practice and reinforce the skills you learned in this chapter, you can perform the following tasks:

- Review the chapter summary.
- Review the list of key terms introduced in this chapter.
- Complete the case scenario. This scenario sets up a real-world situation involving the topics of this chapter and asks you to create a solution.
- Complete the suggested practices.
- Take a practice test.

Chapter Summary

- Run adprep /forestprep on the schema master and adprep /domainprep /gpprep on each domain's infrastructure master.
- Limit the scope of trusts so that they meet the necessary requirements only. Do not create a two-way trust when a one-way trust is all that is required.
- Selective authentication enables administrators in a trusting forest or domain to allow limited access to specific users from a trusted forest or domain.
- AD FS 2.0 enables partner organizations to have single sign on for local web applications without configuring forest-based or domain-based trusts.
- Server for NIS enables a computer running Windows Server 2008 R2 to function as an NIS server for UNIX-based computers.
- Services for NFS enables a computer running Windows Server 2008 R2 to function as a file server for a UNIX-based computer.
- The Password Synchronization component enables account passwords for AD DS-based and UNIX-based computers to be the same.
- SUA enables POSIX-compliant applications to run on computers running Windows Server 2008 R2.

Key Terms

Do you know what these key terms mean? You can check your answers by looking up the terms in the glossary at the end of the book.

- Active Directory Federation Services (AD FS)
- Active Directory Migration Tool
- Attribute store
- Certificate
- Claim rule

- Claim
- Claims provider
- Domain restructure migration path
- Domain upgrade migration path
- Endpoints
- Federation Server proxy
- Federation Server
- Identity Management for UNIX
- Information card
- Interforest migration
- Intraforest migration
- Relying party
- Server for NIS
- Services for Network File System (NFS)
- SID History
- Subsystem for UNIX-Based Applications (SUA)
- Upgrade-then-restructure migration path

Case Scenario

In the following case scenario, you apply what you have learned about restructuring and interoperability. You can find answers to these questions in the "Answers" section at the end of this book

Case Scenario: Phasing Out a UNIX-Based Computer at Tailspin Toys

You are assisting Tailspin Toys to integrate the recently purchased Wingtip Toys company in its network infrastructure. The integration will proceed over time, with some tasks of higher priority to the management of Tailspin Toys than others. One high-priority task involves an aging UNIX-based computer at Wingtip Toys that hosts a POSIX-compliant payroll application. This is the only UNIX-based computer in either organization, and management would prefer not to replace the computer with another UNIX-based computer unless absolutely necessary. Wingtip Toys is using Lotus Notes 7.0, and Tailspin Toys uses Exchange Server 2007. The HR department at Tailspin Toys uses an SQL Server 2008—based database to manage employee data. The HR department at Tailspin Toys will now be responsible for managing all new and existing employee data for both organizations. Although the HR database will be managed centrally, each organization's accounting teams will be kept separate, although they will use the existing Tailspin Toys financial web applications. One problem with this is that the Wingtip Toys accountants find the authentication process quite complicated, and

management hopes that you might offer some recommendations to make it simpler. With this information in mind, answer the following questions.

- 1. What plans could you make to simplify authentication to the Tailspin Toys accounting applications for Wingtip Toys staff?
- 2. What plans could you make to migrate the Wingtip Toys payroll application to Tailspin Toys?

Suggested Practices

To help you successfully master the exam objectives presented in this chapter, complete the following tasks.

Plan for Domain or Forest Migration, Upgrade, and Restructuring

Complete the following practice exercise.

- Practice Upgrade a Windows Server 2008 single-domain forest to Windows Server 2008 R2.
 - Using evaluation software, create a Windows Server 2008 single-domain forest.
 - Join a Windows Server 2008 R2 member server to this single-domain forest.
 - Use the adprep command to prepare the Windows Server 2008 single-domain forest.
 - Promote the Windows Server 2008 R2 member server to domain controller.
 - Transfer FSMO roles from the Windows Server 2008 domain controller to the Windows Server 2008 R2 domain controller.
 - Demote the Windows Server 2008 domain controller to member server.

Plan for Interoperability

Complete the following practice exercise.


- Practice Work with Services for NFS.
 - Install the Services for Network File System (NFS) role service on a computer running Windows Server 2008 R2.
 - Configure an NFS share that will be accessible to UNIX-based operating systems.

Take a Practice Test

The practice tests on this book's companion CD offer many options. For example, you can test yourself on just one exam objective, or you can test yourself on all the 70-647 certification exam content. You can set up the test so that it closely simulates the experience of taking a certification exam, or you can set it up in study mode so that you can look at the correct answers and explanations after you answer each question.

MORE INFO PRACTICE TESTS

For details about all the practice test options available, see the "How to Use the Practice Tests" section in this book's introduction.



Index

Symbols and Numbers

3-leg firewalls, 220 6to4 technology, 50, 72 6to4cfg tool, 47 802.1x standard, 251, 261–265 80-20 rule, 57

A

A (host) records, 6, 9, 22 AAAA records about, 9, 72 IPv6 addresses and, 18 practice exercises, 28 access control lists (ACLs), 199, 263 access-based enumeration, 406, 410 Account Administrators, 174 Account Operators group, 173 Accounting Configuration Wizard, 241 ACLs (access control lists), 199, 263 Active Directory Certificate Services. See AD CS (Active **Directory Certificate Services)** Active Directory Domain Services. See AD DS (Active **Directory Domain Services**) Active Directory Domain Services Installation Wizard. See DCPromo utility Active Directory Federation Services (AD FS), 143, 160 Active Directory integrated zone, 71 Active Directory Lightweight Directory Services (AD LDS), 78, 286, 483 Active Directory Migration Tool (ADMT), 140, 160 Active Directory Rights Management Services. See AD RMS (Active Directory Rights Management Services) **Active Directory Rights Management Services** console, 428

Active Directory Users and Computers, 307 AD CS (Active Directory Certificate Services), 229, 452, 484 AD DS (Active Directory Domain Services) App-V support, 392 auditing compliance, 180-181 boundary networks and, 255 delegating administration, 168-171 designing domain controller placement, 117-121 designing domain structure, 85-92 designing forest structure, 77-84 designing functional levels, 92-97 designing printer location policies, 121-124 designing replication, 112-116 designing schema, 97-98 designing site structure, 109-112 designing trusts, 99-100 DNS planning recommendations, 5 identifying role of, 78-79 integrating with DNS infrastructure, 24-25 planning maintenance and recovery procedures, 434-438 practice exercises, 125-130 restartable, 437-438 Server Core support, 286 stopping at command line, 438 Windows Server integration, 5 AD FS (Active Directory Federation Services), 143, 148-150, 160 AD LDS (Active Directory Lightweight Directory Services), 78, 286, 483 AD RMS (Active Directory Rights Management Services) about, 428-429, 448 applications supported, 431 creating/viewing rights-protected information, 429-430 smart card authentication and, 202 Windows SharePoint Services and, 416

Add Features Wizard

Address Resolution Protocol (ARP), 44 administration. See also data management; service management auditing compliance, 180–181 branch office considerations, 280–281 delegating, 168–179 DNS, 9–10 planning organizational structure, 182–183 Administrator Role Separation about, 282, 322 domain controllers and, 288–289 practice exercises, 298–299 ADMT (Active Directory Migration Tool), 140, 160 adprep command //domainprep /gpprep switch, 98, 141 /forestprep switch, 98, 141 /forestprep switch, 98, 141 /forestprep switch, 98, 141, 307 Advanced Encryption Standard (AES), 297 Advanced Firewall feature, 235 AES (Advanced Encryption Standard), 297 AFSDB (Andrew File System Database), 9 aggregatable global unicast addresses, 35–37 Aglie VPN. See VPN Reconnect Allowed list, 310 AMD NX (No eXecute), 371 AMD NY intualization (AMD-V) technology, 371 Andrew File System Database (AFSDB), 9 anycast addresses, 35, 41, 72 APIPA (automatic private IP addressing), 32, 37, 42 application deployment Group Policy support, 352–354 practice exercises, 358–360 RD Session Host servers and, 330 RemoteApp support, 338–339 System Center Configuration Manager 2007, 356–358 System Center Configuration Manager 2007, 356–358 System Center Essentials 2010, 354–355 TS Web Access, 337–338 App-V Management Console, 393 App-V Management Servers, 390, 392 App-V Sreaming Server, 393 App-V Sequencer, 392 App-V Streaming Server, 393 App-V Sequencer, 392 App-V Streaming Server, 393 App-V Sequencer, 392 App-V Streaming Server, 393 App-V Gequencer, 392 App-V Sequencer, 392 App-V Sequ	Add Features Wizard, 153	App-V Client for Desktops, 393
management auditing compliance, 180–181 branch office considerations, 280–281 delegating, 168–179 DNS, 9–10 planning organizational structure, 182–183 Administrator Role Separation about, 282, 322 domain controllers and, 288–289 practice exercises, 298–299 ADMT (Active Directory Migration Tool), 140, 160 adprep command /domainprep /gpprep switch, 98, 141 /forestprep switch, 98, 141, 307 Advanced Encryption Standard, 297 AFSDB (Andrew File System Database), 9 aggregatable global unicast addresses, 35–37 AMD NY (No execute), 371 AMD Virtualization (AMD-V) technology, 371 Andrew File System Database (AFSDB), 9 anycast addresses, 35, 41, 72 APIPA (automatic private IP addressing), 32, 37, 42 application deployment Group Policy support, 338–339 System Center Configuration Manager 2007, 356–358 System Center Configuration Manager 2007, 356–358 System Center Essentials 2010, 354–355 TS Web Access, 337–338 App-V Management Veb Service, 393 App-V Sequencer, 392 App-V Sequencer, 392 App-V Streaming Server, 393 ARP (Address Resolution Protocol), 44 ATM (Asynchronous Transfer Mode), 9, 39 attribute store, 149, 160 autitipute store, 149, 160 Audit Directory Service Access audit policy, 180 auditing AD DS compliance, 180–181 Group Policy compliance, 180 Authenticated list, 310 authentication about, 199, 209 BitLocker modes, 424–425 boundary networks and, 255 case scenarios, 210 certificate, 233 cross-forest, 143–144 designing trusts to optimize, 99–100 DirectAccess, 230 EAP-TLS, 225, 228, 232, 454 EAP-TLS, 252, 228, 232, 454 EAP-TLS, 252, 228, 232, 454 EAP-TLS, 254 practice exercises, 358–360 PEAP, 454 PEAP-MSCHAP, 232, 260 PEAP, 454 PEAP-MSCHAP, 232, 260 PEAP-TLS, 228, 233, 260 PEAP, 451 PEAP-MSCHAP, 232, 260 PEAP-TLS, 228, 233, 260 PEAP-TLS, 228, 233, 260 PEAP-TLS, 228, 231 PEAP, 454 PEAP-MSCHAP, 232, 260 PEAP-TLS, 228, 232, 260 PEAP-TLS, 228, 231 PEAP, 454 PEAP-MSCHAP, 232, 260 PEAP-TLS, 228, 232, 260 PEAP-TLS, 228, 232 PEAP, 454 PEAP-MSCHAP, 232, 260 PEAP-TLS, 228, 231 PEAP, 454 PEAP-MSCHAP, 232, 260 PEAP-TLS, 228, 232 P	Address Resolution Protocol (ARP), 44	App-V data store, 393
auditing compliance, 180–181 branch office considerations, 280–281 delegating, 168–179 DNS, 9–10 planning organizational structure, 182–183 Administrator Role Separation about, 282, 322 domain controllers and, 288–289 practice exercises, 298–299 ADMT (Active Directory Migration Tool), 140, 160 adprep command /domainprep /gpprep switch, 98, 141 /rodcprep switch, 98, 141 /rodcprep switch, 98, 141 /rodcprep switch, 98, 141 advanced Encryption Standard (AES), 297 Advanced Encryption Standard (AES), 297 AFSDB (Andrew File System Database), 9 aggregatable global unicast addresses, 35–37 Aglie VPN. See VPN Reconnect Allowed list, 310 AMD NX (No eXecute), 371 AMD Virtualization (AMD-V) technology, 371 Andrew File System Database (AFSDB), 9 anycast addresses, 35, 41, 72 APIPA (automatic private IP addressing), 32, 37, 42 application deployment Group Policy sysport, 338–339 System Center Configuration Manager 2007, 356–358 System Center Configuration Manager 2007, 356–358 System Center Essentials 2010, 354–355 TS Web Access, 337–338 App-V Sterueming Server, 393 APP-V Stereaming Server, 393 ARP (Address Resolution Protocol), 44 ATM (Asynchronous Transfer Mode), 9, 39 attribute store, 149, 160 Audit Directory Service Access audit policy, 180 auditing AD DS compliance, 180–181 auditing AD Ds complia	administration. See also data management; service	App-V Management Console, 393
branch office considerations, 280–281 delegating, 168–179 DNS, 9–10 planning organizational structure, 182–183 Administrator Role Separation about, 282, 322 domain controllers and, 288–289 practice exercises, 298–299 ADMT (Active Directory Migration Tool), 140, 160 adprep command /domainprep /gpprep switch, 98, 141 /forestprep switch, 98, 141 /fordcprep switch, 98, 141, 307 Advanced Encryption Standard (AES), 297 Advanced Firewall feature, 235 ASE (Advanced Firewall feature, 235 ASIGNATION (No execute), 371 AMD NX (No execute), 371 AMD Virtualization (AMD-V) technology, 371 AMD Virtualization (AMD-V) technology, 371 Andrew File System Database (AFSDB), 9 anycast addresses, 35, 41, 72 APIPA (automatic private IP addressing), 32, 37, 42 application deployment Group Policy support, 352–354 practice exercises, 288–289 APp-V Streaming Server, 393 ARP (Address Resolution Protocol), 44 ATM (Asynchronous Transfer Mode), 9, 39 attribute store, 149, 160 Audit Directory Service Access audit policy, 180 auditing Group Policy compliance, 180–181 Group Policy compliance, 180 Authenticated list, 310 authenticated list, 310 authenticated inst, 310 authenti	management	App-V Management servers, 390, 392
delegating, 168–179 DNS, 9–10 planning organizational structure, 182–183 Administrator Role Separation about, 282, 322 domain controllers and, 288–289 practice exercises, 298–299 ADMT (Active Directory Migration Tool), 140, 160 adprep command /domainprep /gpprep switch, 98, 141 /forestprep switch, 98, 141 /forestprep switch, 98, 141 /forestprep switch, 98, 141 /foredprep switch, 98, 141 /foredprep switch, 98, 141 /foredprep switch, 98, 141 /fordcref swall feature, 235 AES (Advanced Encryption Standard), 297 AFSDB (Andrew File System Database), 9 aggregatable global unicast addresses, 35–37 Aglie VPN. See VPN Reconnect Allowed list, 310 AMD NX (No eXecute), 371 AMD Virtualization (AMD-V) technology, 371 AMD Virtualization (AMD-V) technology, 371 AMD Virtualization deployment Group Policy support, 352–354 practice exercises, 358–360 RD Session Host servers and, 330 RemoteApp support, 338–339 System Center Configuration Manager 2007, 356–358 System Center Essentials 2010, 354–355 TS Web Access, 337–338 ARP (Address Resolution Protocol), 44 ATM (Asynchronous Transfer Mode), 9, 39 attribute store, 149, 160 Audit Directory Service Access audit policy, 18C auditing AD DS compliance, 180–181 Group Policy compliance, 180–181 replication compliance, 180 Authenticated list, 310 authenticated	auditing compliance, 180–181	App-V Management Web Service, 393
delegating, 168–179 DNS, 9–10 ARP-V Streaming Server, 393 ARP (Address Resolution Protocol), 44 planning organizational structure, 182–183 Administrator Role Separation about, 282, 322 domain controllers and, 288–289 practice exercises, 298–299 ADMT (Active Directory Migration Tool), 140, 160 adprep command /domainprep /gpprep switch, 98, 141 /forestprep switch, 9	branch office considerations, 280–281	App-V Sequencer, 392
DNS, 9–10 planning organizational structure, 182–183 Administrator Role Separation about, 282, 322 domain controllers and, 288–289 practice exercises, 298–299 ADMT (Active Directory Migration Tool), 140, 160 adprep command /domainprep /gpprep switch, 98, 141 /forestprep switch, 98, 141 /rodcprep switch,	delegating, 168–179	
planning organizational structure, 182–183 Administrator Role Separation about, 282, 322 domain controllers and, 288–289 practice exercises, 298–299 ADMT (Active Directory Migration Tool), 140, 160 adprep command /domainprep /gpprep switch, 98, 141 /forestprep switch, 98, 141 /rodcprep switch, 98, 141, 307 Advanced Encryption Standard (AES), 297 Advanced Encryption Standard (AES), 297 Advanced Encryption Standard), 297 AFSDB (Andrew File System Database), 9 aggregatable global unicast addresses, 35–37 Agile VPN. See VPN Reconnect Allowed list, 310 AMD NX (No eXecute), 371 AMD Virtualization (AMD-V) technology, 371 Andrew File System Database (AFSDB), 9 anycast addresses, 35, 41, 72 APIPA (automatic private IP addressing), 32, 37, 42 application deployment Group Policy service Access audit policy, 180 Authenticated list, 310 authentica		
Administrator Role Separation about, 282, 322 domain controllers and, 288–289 practice exercises, 298–299 AD DS compliance, 180–181 Group Policy compliance, 180–181 replication compliance, 180–181 replication compliance, 180–181 adulting process witch, 98, 141 process witch,	planning organizational structure, 182–183	
about, 282, 322 domain controllers and, 288–289 practice exercises, 298–299 ADMT (Active Directory Migration Tool), 140, 160 adprep command /domainprep /gpprep switch, 98, 141 /forestprep switch, 98, 141, 307 Advanced Encryption Standard (AES), 297 Advanced Firewall feature, 235 AES (Advanced Fincyption Standard), 297 AFSDB (Andrew File System Database), 9 aggregatable global unicast addresses, 35–37 AMD NX (No eXecute), 371 AMD Virtualization (AMD-V) technology, 371 Andrew File System Database (AFSDB), 9 anycast addresses, 35, 41, 72 APIPA (automatic private IP addressing), 32, 37, 42 application deployment Group Policy support, 352–354 practice exercises, 358–360 RD Session Host servers and, 330 RemoteApp support, 338–339 System Center Configuration Manager 2007, 356–358 System Center Essentials 2010, 354–355 TS Web Access, 337–338 Audit Directory Service Access audit policy, 180 auditing AD DS compliance, 180 Ad DN Compliance, 180 AD DS compliance, 180 Aduiting AD DS compliance, 180 Aduiting AD DS compliance, 180 Aduiting AD DS compliance, 180 Authenticated list, 310 authenticated list, 3		
domain controllers and, 288–289 practice exercises, 298–299 ADMT (Active Directory Migration Tool), 140, 160 adprep command /domainprep /gpprep switch, 98, 141 /forestprep switch, 98, 141 /rodcprep switch, 98, 141 /rodcprep switch, 98, 141 /rodcprep switch, 98, 141, 307 Advanced Encryption Standard (AES), 297 Advanced Firewall feature, 235 AES (Advanced Encryption Standard), 297 AFSDB (Andrew File System Database), 9 aggregatable global unicast addresses, 35–37 Aglie VPN. See VPN Reconnect Allowed list, 310 AMD NX (No eXecute), 371 AMD Virtualization (AMD-V) technology, 371 Andrew File System Database (AFSDB), 9 anycast addresses, 35, 41, 72 APIPA (automatic private IP addressing), 32, 37, 42 application deployment Group Policy support, 352–354 practice exercises, 358–360 RD Session Host servers and, 330 RemoteApp support, 338–339 System Center Configuration Manager 2007, 356–358 System Center Essentials 2010, 354–355 TS Web Access, 337–338 auditing AD DS compliance, 180–181 replication compliance, 180 Authenticated list, 310 authe	· ·	
practice exercises, 298–299 AD DS compliance, 180–181 Group Policy compliance, 180–181 replication compliance, 180 Authenticated list, 310 authenticated list, 310 authenticated list, 310 about, 199, 209 Advanced Encryption Standard (AES), 297 Advanced Firewall feature, 235 AES (Advanced Encryption Standard), 297 AFSDB (Andrew File System Database), 9 aggregatable global unicast addresses, 35–37 Aglle VPN. See VPN Reconnect Allowed list, 310 And D NX (No eXecute), 371 Andrew File System Database (AFSDB), 9 anycast addresses, 35, 41, 72 APIPA (automatic private IP addressing), 32, 37, 42 application deployment Group Policy compliance, 180–181 replication compliance, 180 Authenticated list, 310 authenticated list, 310 authenticated list, 310 authenticated list, 310 about, 199, 209 BitLocker modes, 424–425 boundary networks and, 255 case scenarios, 210 certificate, 233 cross-forest, 143–144 designing trusts to optimize, 99–100 DirectAccess, 230 EAP-TLS, 225, 228, 232, 454 EAP-TTLS, 454 intraforest, 99–100 IPsec, 12 Kerberos, 176, 199, 297 MS-CHAP, 228, 232 multifactor, 199 password, 200, 233 PEAP, 454 PEAP-MSCHAP, 232, 260 password, 200, 233 PEAP, 454 PEAP-TLS, 228, 232, 260 PKI considerations, 454–455 planning VPN enforcement, 260 TS Web Access, 337–338 RD Sessioulon, 239	domain controllers and, 288–289	
ADMT (Active Directory Migration Tool), 140, 160 adprep command /domainprep /gpprep switch, 98, 141 /forestprep switch, 98, 141 /rodcprep switch, 98, 141, 307 Advanced Encryption Standard (AES), 297 Advanced Firewall feature, 235 AES (Advanced Encryption Standard), 297 AFSDB (Andrew File System Database), 9 aggregatable global unicast addresses, 35–37 AMD Virtualization (AMD-V) technology, 371 Andrew File System Database (AFSDB), 9 anycast addresses, 35, 41, 72 APIPA (automatic private IP addressing), 32, 37, 42 application deployment Group Policy compliance, 180 Authenticated list, 310 authenticated list, 310 authenticated list, 310 about, 199, 209 BitLocker modes, 424–425 boundary networks and, 255 case scenarios, 210 certificate, 233 cross-forest, 143–144 designing trusts to optimize, 99–100 DirectAccess, 230 EAP-TLS, 225, 228, 232, 454 EAP-TLS, 225, 228, 232, 454 EAP-TLS, 454 intraforest, 99–100 IPsec, 12 APIPA (automatic private IP addressing), 32, 37, 42 application deployment MS-CHAP, 228, 232 multifactor, 199 password, 200, 233 PEAP, 454 RemoteApp support, 338–339 System Center Configuration Manager 2007, 356–358 System Center Essentials 2010, 354–355 planning VPN enforcement, 260 TS Web Access, 337–338 Authenticated list, 310 authenticate list, 310 authenticate list, 310 authenticate list, 310 authenticate list, 310 au		-
adprep command /domainprep /gpprep switch, 98, 141 /forestprep switch, 98, 141 /rodcprep switch, 98, 141 /rodcprep switch, 98, 141, 307 Advanced Encryption Standard (AES), 297 Advanced Firewall feature, 235 AES (Advanced Encryption Standard), 297 AFSDB (Andrew File System Database), 9 aggregatable global unicast addresses, 35–37 Aglle VPN. See VPN Reconnect Allowed list, 310 AMD NX (No eXecute), 371 AMD Virtualization (AMD-V) technology, 371 Andrew File System Database (AFSDB), 9 anycast addresses, 35, 41, 72 APIPA (automatic private IP addressing), 32, 37, 42 application deployment Group Policy support, 352–354 Practice exercises, 358–360 RD Session Host servers and, 330 RemoteApp support, 338–339 System Center Configuration Manager 2007, 356–358 System Center Essentials 2010, 354–355 TS Web Access, 337–338 Advanced Iist, 310 Authenticated list, 310 authentication authentication Authenticated list, 310 authentication authentication authenticated list, 310 authentication about, 199, 209 BitLocker modes, 424–425 boundary networks and, 255 case scenarios, 210 certificate, 233 case scenarios, 210 certificate, 233 cross-forest, 143–144 designing trusts to optimize, 99–100 DirectAccess, 230 EAP-TLS, 225, 228, 232, 454 EAP-TLS, 225, 228, 232, 454 EAP-TLS, 454 intraforest, 99–100 IPsec, 12 MS-CHAP, 228, 232 multifactor, 199 password, 200, 233 PEAP, 454 PEAP-MSCHAP, 232, 260 PEAP-TLS, 228, 232, 260 PEAP-TLS	·	
/domainprep /gpprep switch, 98, 141 /forestprep switch, 98, 141 /rodcprep switch, 98, 141, 307 Advanced Encryption Standard (AES), 297 Advanced Firewall feature, 235 AES (Advanced Encryption Standard), 297 AFSDB (Andrew File System Database), 9 aggregatable global unicast addresses, 35–37 Agile VPN. See VPN Reconnect Allowed list, 310 AMD NX (No eXecute), 371 Andrew File System Database (AFSDB), 9 anycast addresses, 35, 41, 72 APIPA (automatic private IP addressing), 32, 37, 42 application deployment Group Policy support, 3352–354 Practice exercises, 358–360 RD Session Host servers and, 330 RemoteApp support, 338–339 System Center Essentials 2010, 354–355 TS Web Access, 337–338 Advanced Encryption Standard (AES), 297 BitLocker modes, 424–425 boundary networks and, 295 case scenarios, 210 case scenarios, 221 case scenarios, 210 case sc		
/forestprep switch, 98, 141 /rodcprep switch, 98, 141, 307 Advanced Encryption Standard (AES), 297 Advanced Firewall feature, 235 AES (Advanced Encryption Standard), 297 AFSDB (Andrew File System Database), 9 aggregatable global unicast addresses, 35–37 Agile VPN. See VPN Reconnect Allowed list, 310 AMD NX (No eXecute), 371 AMD Virtualization (AMD-V) technology, 371 Andrew File System Database (AFSDB), 9 anycast addresses, 35, 41, 72 APIPA (automatic private IP addressing), 32, 37, 42 application deployment Group Policy support, 352–354 RD Session Host servers and, 330 RemoteApp support, 338–339 System Center Configuration Manager 2007, 356–358 System Center Essentials 2010, 354–355 TS Web Access, 337–338 authentication about, 199, 209 BitLocker modes, 424–425 boundary networks and, 255 case scenarios, 210 certificate, 233 cross-forest, 143–144 designing trusts to optimize, 99–100 DirectAccess, 230 EAP-TLS, 225, 228, 232, 454 EAP-TLS, 454 Intraforest, 99–100 IPsec, 12 Kerberos, 176, 199, 297 MS-CHAP, 228, 232 multifactor, 199 password, 200, 233 PEAP, 454 PEAP-MSCHAP, 232, 260 PEAP-TLS, 228, 232, 260 PKI considerations, 454–455 planning VPN enforcement, 260 TS Web Access, 337–338 Authentication about, 199, 209 BitLocker modes, 424–425 boundary networks and, 255 case scenarios, 210 certificate, 233 cross-forest, 143–144 designing trusts to optimize, 99–100 DirectAccess, 230 EAP-TLS, 225, 228, 232, 454 EAP-TLS, 225, 228, 232, 454 EAP-TLS, 255, 228, 232, 260 PEAP-TLS, 225, 232, 260 PEAP-TLS, 225		
Advanced Encryption Standard (AES), 297 Advanced Encryption Standard (AES), 297 Advanced Firewall feature, 235 AES (Advanced Encryption Standard), 297 AFSDB (Andrew File System Database), 9 aggregatable global unicast addresses, 35–37 Agile VPN. See VPN Reconnect Allowed list, 310 AMD NX (No eXecute), 371 AMD Virtualization (AMD-V) technology, 371 Andrew File System Database (AFSDB), 9 anycast addresses, 35, 41, 72 APIPA (automatic private IP addressing), 32, 37, 42 application deployment Group Policy support, 352–354 RemoteApp support, 338–339 System Center Configuration Manager 2007, 356–358 System Center Essentials 2010, 354–355 TS Web Access, 337–338 Bout, 199, 209 BitLocker modes, 424–425 boundary networks and, 255 case scenarios, 210 case scenarios		·
Advanced Encryption Standard (AES), 297 Advanced Firewall feature, 235 Boundary networks and, 255 AES (Advanced Encryption Standard), 297 AFSDB (Andrew File System Database), 9 aggregatable global unicast addresses, 35–37 Agile VPN. See VPN Reconnect Allowed list, 310 AMD NX (No eXecute), 371 AMD Virtualization (AMD-V) technology, 371 Andrew File System Database (AFSDB), 9 anycast addresses, 35, 41, 72 APIPA (automatic private IP addressing), 32, 37, 42 APIPA (automatic private IP addressing), 32, 37, 42 API Session Host servers and, 330 RD Session Host servers and, 330 REMPOSE, 200 ASSE System Center Configuration Manager 2007, 356–358 System Center Essentials 2010, 354–355 TS Web Access, 337–338 BitLocker modes, 424–425 boundary networks and, 255 case scenarios, 210 case scentice, 233 case scentice, 230		about, 199, 209
Advanced Firewall feature, 235 AES (Advanced Encryption Standard), 297 AFSDB (Andrew File System Database), 9 aggregatable global unicast addresses, 35–37 Agile VPN. See VPN Reconnect Allowed list, 310 Allowed list, 310 AMD NX (No eXecute), 371 AMD Virtualization (AMD-V) technology, 371 Andrew File System Database (AFSDB), 9 anycast addresses, 35, 41, 72 APIPA (automatic private IP addressing), 32, 37, 42 APIPA (automatic private IP addressing), 32, 37, 42 API Session Host servers and, 330 RD Session Host servers and, 330 REMPA (See Nervers and, 330 RemoteApp support, 338–339 System Center Configuration Manager 2007, 356–358 System Center Essentials 2010, 354–355 TS Web Access, 337–338 boundary networks and, 255 case scenarios, 210 certificate, 233 certificate, 233 cross-forest, 143–144 designing trusts to optimize, 99–100 DirectAccess, 230 EAP-TLS, 225, 228, 232, 454 EAP-TLS, 454 EAP-TTLS, 454 Kerberos, 176, 199, 297 multifactor, 199 password, 200, 233 PEAP, 454 REMPA (See Nervers and, 330 PEAP, 454 REMPA (See Nervers and, 330 PEAP-MSCHAP, 232, 260 PEAP-TLS, 228, 232, 2		
AES (Advanced Encryption Standard), 297 AFSDB (Andrew File System Database), 9 aggregatable global unicast addresses, 35–37 Agile VPN. See VPN Reconnect Allowed list, 310 AMD NX (No eXecute), 371 AMD Virtualization (AMD-V) technology, 371 Andrew File System Database (AFSDB), 9 anycast addresses, 35, 41, 72 APIPA (automatic private IP addressing), 32, 37, 42 application deployment Group Policy support, 352–354 practice exercises, 358–360 RD Session Host servers and, 330 RD Session Host servers and, 330 System Center Configuration Manager 2007, 356–358 System Center Essentials 2010, 354–355 TS Web Access, 337–338 Cross-forest, 143–144 designing trusts to optimize, 99–100 DirectAccess, 230 EAP-TLS, 225, 228, 232, 454 EAP-TTLS, 454 Intraforest, 99–100 Intr		
AFSDB (Andrew File System Database), 9 aggregatable global unicast addresses, 35–37 Agile VPN. See VPN Reconnect Allowed list, 310 AMD NX (No eXecute), 371 AMD Virtualization (AMD-V) technology, 371 Andrew File System Database (AFSDB), 9 anycast addresses, 35, 41, 72 APIPA (automatic private IP addressing), 32, 37, 42 application deployment Group Policy support, 352–354 practice exercises, 358–360 RD Session Host servers and, 330 RD Session Host servers and, 330 System Center Configuration Manager 2007, 356–358 System Center Essentials 2010, 354–355 TS Web Access, 337–338 Cross-forest, 143–144 designing trusts to optimize, 99–100 DirectAccess, 230 EAP-TLS, 225, 228, 232, 454 EAP-TTLS, 454 intraforest, 99–100 Intraforest, 99–100 EAP-TTLS, 454 Kerberos, 176, 199, 297 MS-CHAP, 228, 232 multifactor, 199 password, 200, 233 PEAP, 454 REMOTEAPP, 454 REMOTEAPP, 454 REMOTEAPP, 232, 260 PEAP-MSCHAP, 232, 260 PEAP-TLS, 228, 232, 260 PEAP-TLS, 228, 232, 260 PEAP-TLS, 228, 232, 260 RADIUS remote access solution, 239		
aggregatable global unicast addresses, 35–37 Agile VPN. See VPN Reconnect Allowed list, 310 AMD NX (No eXecute), 371 AMD Virtualization (AMD-V) technology, 371 Andrew File System Database (AFSDB), 9 anycast addresses, 35, 41, 72 APIPA (automatic private IP addressing), 32, 37, 42 application deployment Group Policy support, 352–354 RD Session Host servers and, 330 RD Session Host servers and, 330 RD Session Host servers and, 330 System Center Configuration Manager 2007, 356–358 System Center Essentials 2010, 354–355 TS Web Access, 337–338 Cross-forest, 143–144 designing trusts to optimize, 99–100 DirectAccess, 230 EAP-TLS, 225, 228, 232, 454 EAP-TLS, 454 EAP-TTLS, 454 intraforest, 99–100 Int		•
Agile VPN. See VPN Reconnect Allowed list, 310 DirectAccess, 230 EAP-TLS, 225, 228, 232, 454 AMD NX (No eXecute), 371 EAP-TLS, 454 Andrew File System Database (AFSDB), 9 anycast addresses, 35, 41, 72 APIPA (automatic private IP addressing), 32, 37, 42 application deployment Group Policy support, 352–354 practice exercises, 358–360 RD Session Host servers and, 330 REMOTE REMOTE Agreement Peaply and PEAP-MSCHAP, 232, 260 System Center Configuration Manager 2007, 356–358 System Center Essentials 2010, 354–355 TS Web Access, 337–338 DirectAccess, 230 EAP-TLS, 225, 228, 232, 454 EAP-TLS, 454 EAP-TLS, 454 EAP-TLS, 454 EAP-TLS, 297 EAP-TLS, 297 EAP-TLS, 297 EAP-MSCHAP, 232, 260 PEAP-TLS, 228, 232, 260 PEAP-TLS, 228, 232, 260 PEAP-TLS, 228, 232, 260 RADIUS remote access solution, 239		·
Allowed list, 310 AMD NX (No eXecute), 371 AMD Virtualization (AMD-V) technology, 371 EAP-TLS, 225, 228, 232, 454 AMD Virtualization (AMD-V) technology, 371 EAP-TTLS, 454 Andrew File System Database (AFSDB), 9 anycast addresses, 35, 41, 72 APIPA (automatic private IP addressing), 32, 37, 42 APIPA (automatic private IP addressing), 32, 37,		
AMD NX (No eXecute), 371 AMD Virtualization (AMD-V) technology, 371 Andrew File System Database (AFSDB), 9 anycast addresses, 35, 41, 72 APIPA (automatic private IP addressing), 32, 37, 42 application deployment Group Policy support, 352–354 practice exercises, 358–360 RD Session Host servers and, 330 RD Session Host servers and, 330 RemoteApp support, 338–339 System Center Configuration Manager 2007, 356–358 System Center Essentials 2010, 354–355 TS Web Access, 337–338 EAP-TLS, 225, 228, 232, 454 EAP-TTLS, 454 EAP-TTLS, 454 Kerberos, 176, 199, 297 MS-CHAP, 228, 232 multifactor, 199 password, 200, 233 PEAP, 454 REAP-MSCHAP, 232, 260 PEAP-MSCHAP, 232, 260 PEAP-TLS, 228, 232, 260 PEAP-TLS, 228, 232, 260 RADIUS remote access solution, 239	3	
AMD Virtualization (AMD-V) technology, 371 Andrew File System Database (AFSDB), 9 anycast addresses, 35, 41, 72 APIPA (automatic private IP addressing), 32, 37, 42 APIPA (Automatic private		
Andrew File System Database (AFSDB), 9 anycast addresses, 35, 41, 72 APIPA (automatic private IP addressing), 32, 37, 42 Application deployment Group Policy support, 352–354 practice exercises, 358–360 RD Session Host servers and, 330 RD Session Host servers and, 330 RemoteApp support, 338–339 System Center Configuration Manager 2007, 356–358 System Center Essentials 2010, 354–355 TS Web Access, 337–338 intraforest, 99–100 intraforest, 99 intraforest, 99–100 intraforest, 99 intrafor		
anycast addresses, 35, 41, 72 APIPA (automatic private IP addressing), 32, 37, 42 Application deployment Group Policy support, 352–354 practice exercises, 358–360 RD Session Host servers and, 330 RemoteApp support, 338–339 System Center Configuration Manager 2007, 356–358 System Center Essentials 2010, 354–355 TS Web Access, 337–338 IPsec, 12 Kerberos, 176, 199, 297 MS-CHAP, 228, 232 multifactor, 199 password, 200, 233 PEAP, 454 PEAP-MSCHAP, 232, 260 PEAP-TLS, 228, 232, 260 PKI considerations, 454–455 planning VPN enforcement, 260 RADIUS remote access solution, 239		•
APIPA (automatic private IP addressing), 32, 37, 42 application deployment Group Policy support, 352–354 practice exercises, 358–360 RD Session Host servers and, 330 RemoteApp support, 338–339 System Center Configuration Manager 2007, 356–358 System Center Essentials 2010, 354–355 TS Web Access, 337–338 Kerberos, 176, 199, 297 MS-CHAP, 228, 232 multifactor, 199 password, 200, 233 PEAP, 454 PEAP-MSCHAP, 232, 260 PEAP-TLS, 228, 232, 260 PKI considerations, 454–455 planning VPN enforcement, 260 RADIUS remote access solution, 239		
application deployment MS-CHAP, 228, 232 Group Policy support, 352–354 multifactor, 199 practice exercises, 358–360 password, 200, 233 RD Session Host servers and, 330 PEAP, 454 RemoteApp support, 338–339 PEAP-MSCHAP, 232, 260 System Center Configuration Manager 2007, PEAP-TLS, 228, 232, 260 356–358 PKI considerations, 454–455 System Center Essentials 2010, 354–355 planning VPN enforcement, 260 TS Web Access, 337–338 RADIUS remote access solution, 239	-	•
Group Policy support, 352–354 multifactor, 199 practice exercises, 358–360 password, 200, 233 RD Session Host servers and, 330 PEAP, 454 RemoteApp support, 338–339 PEAP-MSCHAP, 232, 260 System Center Configuration Manager 2007, PEAP-TLS, 228, 232, 260 356–358 PKI considerations, 454–455 System Center Essentials 2010, 354–355 planning VPN enforcement, 260 TS Web Access, 337–338 RADIUS remote access solution, 239	-	
practice exercises, 358–360 password, 200, 233 RD Session Host servers and, 330 PEAP, 454 RemoteApp support, 338–339 PEAP-MSCHAP, 232, 260 System Center Configuration Manager 2007, PEAP-TLS, 228, 232, 260 356–358 PKI considerations, 454–455 System Center Essentials 2010, 354–355 planning VPN enforcement, 260 TS Web Access, 337–338 RADIUS remote access solution, 239		
RD Session Host servers and, 330 PEAP, 454 RemoteApp support, 338–339 PEAP-MSCHAP, 232, 260 System Center Configuration Manager 2007, PEAP-TLS, 228, 232, 260 356–358 PKI considerations, 454–455 System Center Essentials 2010, 354–355 planning VPN enforcement, 260 TS Web Access, 337–338 RADIUS remote access solution, 239		
RemoteApp support, 338–339 System Center Configuration Manager 2007, 356–358 System Center Essentials 2010, 354–355 TS Web Access, 337–338 PEAP-MSCHAP, 232, 260 PEAP-TLS, 228, 242, 260 PEAP-TLS, 228, 240 PEAP-TLS, 228, 240 PEAP-TLS, 228, 240	•	•
System Center Configuration Manager 2007, PEAP-TLS, 228, 232, 260 356–358 PKI considerations, 454–455 System Center Essentials 2010, 354–355 planning VPN enforcement, 260 TS Web Access, 337–338 RADIUS remote access solution, 239		
356–358 PKI considerations, 454–455 System Center Essentials 2010, 354–355 planning VPN enforcement, 260 TS Web Access, 337–338 RADIUS remote access solution, 239		
System Center Essentials 2010, 354–355 planning VPN enforcement, 260 TS Web Access, 337–338 RADIUS remote access solution, 239		
TS Web Access, 337–338 RADIUS remote access solution, 239		
	•	. •
	application servers, 238	restricted networks and, 255
application virtualization, 390–395 RODC process, 310–311		·
Application Virtualization, See App-V (Application security considerations, 232		
Virtualization) smart card, 202–204, 455		
application-layer firewalls, 219 supported, 232–233		
Application-Specific Administrators, 175 authoritative restore, 436–437, 448		
App-V (Application Virtualization) authoritative zones, 12		
about, 330, 390–392 authorization		
branch office deployments, 393–394 about, 199, 209		
planning deployment, 392–393		aboat, 199, 209

case scenarios, 210 Kerberos and, 199 multifactor, 199 RD Gateway, 344 autoconfiguring IPv6 addresses, 38, 42 automatic approval (software updates), 500 Automatic Approvals dialog box, 500 automatic private IP addressing (APIPA), 32, 37, 42 automatic site coverage, 312–313, 322 automatic tunneling, 49 autonomy about, 169, 209 AD DS administration requirements, 169 data, 80, 84 forest design requirements, 80–81 service, 80, 84 stakeholders and, 172	designing administration structure, 280–281 RADIUS remote access solution, 239 SCVMM support, 385 security considerations, 288, 302–318 Server Core considerations, 286 site link considerations, 296 typical components/services, 282–283 virtualization in, 294 VPN server deployment, 234 Windows Deployment Services, 283–287 BranchCache, 297, 323 broadcast traffic, 44 broken namespaces, 19 Builtin AD DS container, 173 business continuity data security solutions, 423–431 data sharing and collaboration, 405–420 system recovery and availability planning, 434–444
-	Business Unit Administrators, 174
В	
back firewalls, 221 background zone loading, 14	C
Backup Operators group, 173–174, 201 backup procedures, 335, 370, 434–436 bandwidth throttling, 411 base CRLs, 480 baseboard management controller (BMC), 347 Best Practices Analyzer (AD CS), 484 BIND servers, 24–25, 72, 199 BitLocker about, 317, 323, 448 additional information, 424–425 authentication modes, 424–425 performance issues, 424 protecting volume data, 423–424 virtual machines and, 373	CA (certification authority) boundary networks and, 255 defined, 454, 488 defining types and roles, 466–473 determining number required, 470–471 fault tolerance, 257 Health Registration Authority and, 256 internal versus third-party, 465–466 NAP IPsec enforcement, 257 offline, 469–470 practice exercises, 472–473 secure networks and, 255 tunneling protocols and, 227 virtualization considerations, 369
BMC (baseboard management controller), 347	workgroup environment, 426
border networks, 217 boundary networks, 251, 255–256	CA hierarchy, 464–471, 488 CA Web enrollment tool, 227
branch office zones, 12	cache locking. See DNS Cache Locking
branch offices	caching
about, 322	credential, 289, 322
adding domain controllers, 287–295	CRL, 481
App-V support, 393–394	CALs (client access licenses)
BranchCache support, 297	about, 330–331
communication considerations, 295–298	license server activation, 333–334
data confidentiality, 296–297	license server deployment, 331–333

capacity planning

Remote Desktop Services, 333–335	compatible IDs, 197
TS, 335	compliance
capacity planning, 383	auditing AD DS, 180–181
CDP (CRL distribution point), 454, 488	auditing Group Policy, 180–181
central sites, 505	auditing replication, 180
centralized administration model, 171	defined, 513
centralized replication topology, 16	health policy, 249
certificate enrollment, 475-479, 488	restricted networks and, 254
certificate lifetime, 258, 457, 488	software update, 513–521
certificate practice statement (CPS), 454, 488	System Center Configuration Manager, 517–518
certificate renewal, 476, 479, 488	WSUS reporting, 514–517
Certificate Renewal Wizard, 475	conditional forwarding, 7, 21, 72
certificate repository, 454, 488	cone NATs, 46
Certificate Request Wizard, 475, 477	confidentiality, data, 296–297
certificate revocation, 479–484, 488	Conflict and Deleted folder, 412
certificate revocation list. See CRL (certificate revocation	Coordinated Universal Time (UTC), 411
list)	corporate namespaces, 19
certificate templates, 459, 461, 488	CPS (certificate practice statement), 454, 488
certificate trust list, 488	credential caching, 289, 322
certificate verification, 454, 488	CRL (certificate revocation list)
certificates. See also digital certificates	defined, 480, 488
about, 149, 160	OCSP and, 223, 258
authenticating, 233	PKI support, 454
EFS support, 426	problems with, 480
identifying requirements, 456–458	CRL distribution point (CDP), 454, 488
issuance policy, 488	CRL publication, 480, 482–483, 488
preshared keys comparison, 227	cross-certification, 460, 488
rights account certificates, 202	cross-file RDC, 411
Certificates MMC snap-in, 233	cross-forest authentication, 143–144
certification authority. See CA (certification authority)	cryptographic service provider, 458, 488
child domains, 6, 22	cryptography. See encryption
child sites, 505	CSVs (Clustered Shared Volumes), 382
circuit-level firewalls, 219	
claim rule, 149, 160	
claims, 149, 161	D
claims provider, 149, 161	
client access licenses. See CALs (client access licenses)	DACL (discretionary access control list), 477
Client Certificate Mapping Authentication role service,	data autonomy, 80, 84
203	data confidentiality, 296–297
client-side targeting, 498	Data Execution Prevention (DEP), 371
Clustered Shared Volumes (CSVs), 382	data isolation, 81, 84
CNAME (canonical name) records, 9, 14, 26	data management
code signing, 455	about, 169–170, 209
collaboration. See data sharing	additional information, 175
collaboration sites, 415	data security solutions, 423–431
colon-hexadecimal representation, 34	data sharing and collaboration, 405–420
communication channels, 374	delegating, 178
communication sites, 414	planning, 176–178

recommended roles, 174–175	branch offices, 277–298
system recovery and availability planning, 434–444	DFS, 405-407
data recovery agent (DRA), 426	DirectAccess, 28
data security. See security considerations	Microsoft Office SharePoint Server, 419
data sharing	RD license servers, 331–333, 336
case scenarios, 448–449	Remote Desktop Session, 329-330
DFS design process overview, 412	strategic services in perimeter networks, 223–224
DFS Namespaces technology and, 408–410	virtual machines, 372–376
DFS Replication technology, 410–412	VPN server solution, 234–235
planning DFS deployment, 405–407	Web server services, 223–224
planning SharePoint infrastructure, 413–419	Windows SharePoint Services, 416
practice exercises, 420	WSUS, 501
data storage. See storage considerations	DES (3DES) encryption, 227, 297
Databaseless CA feature, 258	device installation
DCA (DirectAccess Connectivity Assistant), 28	controlling, 192–195
DCOM (Distributed Component Object Model), 119,	obtaining compatible IDs, 197
478	obtaining GUIDs, 198
DCPromo utility	obtaining hardware IDs, 196
/ADV switch, 309	Device Installation Restriction policies, 195
/forceremoval switch, 438	DFS (distributed file system)
/unattend switch, 291	about, 405, 448
about, 288	additional information, 405
installing RODCs, 290	benefits of, 405
offline maintenance, 438	design process overview, 412
dedicated forest root domain, 90	planning deployment, 405–407
Default Domain Controllers Policy, 180	read-only replicas, 316, 323
defragmentation, offline, 437	read-only replicated folders, 410
delegated namespaces, 20	replication considerations, 293
delegation of control	DFS folder, 406, 448
about, 209, 281, 322	DFS folder targets, 406, 409, 448
AD DS administration, 168–171	DFS namespace, 406, 448
Administrator Role Separation, 282, 298–299	DFS namespace root, 406, 448
benefits and principles, 169	DFS namespace servers, 406, 409, 448
case scenarios, 210	DFS Namespaces technology
data management, 178	about, 407
in centralized administration model, 171	access-based enumeration, 410
in distributed administration model, 171	advanced settings and features, 408-410
in mixed administration model, 171	domain-based namespace servers, 409
management tasks and, 172–179	failover and failback, 409
Delegation of Control Wizard, 182, 280	namespace scalability mode, 410
delegation records, 6	read-only replicated folders, 410
Deleting Domain Controller dialog box, 313	referral ordering, 408
delta CRL, 480, 483, 488	target priority, 409
demilitarized zone (DMZ), 303	DFS Referral, 408, 448
Denied list, 310	DFS Replication technology
DEP (Data Execution Prevention), 371	about, 407, 448
deployment. See also application deployment	advanced settings and features, 410-412
App-V, 392–394	bandwidth throttling, 411

DFSR (distributed file system replication)

Conflict and Deleted folder, 412	boundary networks and, 255
cross-file RDC, 411	case scenarios, 72
disabled memberships, 412	configuring, 5
RDC, 411	DirectAccess support, 231
replication filters, 412	new features and enhancements, 11-18
replication schedule, 411	planning, 5–10
staging folders, 412	planning infrastructure, 4, 18–26
DFSR (distributed file system replication), 21	practice exercises, 26–29
DHCP (Dynamic Host Configuration Protocol)	suggested practices, 73
boundary networks and, 255	troubleshooting problems, 55
domain controllers and, 293	virtualization comparison, 368
integrating NAP, 59	DNS Administrators, 174
NAP enforcement, 265–267	DNS Cache Locking, 11, 13, 72
practice exercises, 64–66	DNS cache poisoning, 13
Server Core support, 286	DNS clients, 5, 21
virtualization comparison, 368	DNS Devolution, 12–13
Windows Server integration, 5	DNS forwarding, 7–8, 21
DHCPv6	DNS Manager MMC snap-in, 9
configuring clients, 55–57	DNS name resolution. See name resolution
practice exercises, 66–68	DNS namespaces. See namespaces
site-local addresses and, 37	DNS records, 9. See also specific record types
Windows Server integration, 5	DNS round robin, 337
differencing disks, 376	DNS Server service role
digital certificates	configuring, 5
defined, 453-454, 487	new features and enhancements, 11–12
DNSSEC and, 12	root hints and, 24
identifying requirements, 456–458	Server Core support, 286
license server activation, 333	DNS servers
practice exercises, 462	assigning IPv6 addresses, 55
X.509, 296	conditional forwarders, 7
digital signatures	domain controllers and, 292
defined, 455, 488	GlobalNames zone and, 15
DNSSEC and, 12	root hints, 7
RD Connection Broker, 340	stub zones and, 6
DirectAccess, 28, 230–231, 297	virtual, 57
DirectAccess Connectivity Assistant (DCA), 28	DNS Socket Pool, 11, 13, 72
Directory Replication Services (DRS), 5	DNS zones. See also specific zones
Directory Services Restore Mode (DSRM), 436	background loading, 14
discontiguous namespaces, 19	configuring, 22–23
discretionary access control list (DACL), 477	read-only, 289, 322
distributed administration model, 171	replicating, 8
Distributed Component Object Model (DCOM), 119,	RODCs and, 11
478	secure dynamic updates, 5, 23
distributed file system. See DFS (distributed file system)	transferring, 8, 71
distributed file system replication (DFSR), 21	dnscmd tool, 10, 15, 18, 72
DMZ (demilitarized zone), 303	DNSSEC (Domain Name System Security Extensions),
DNS (Domain Name System) administering, 9–10	11–13, 72

documentation	determining number of domains required, 88
document storage, 414	gathering requirements, 85–86
IPv6 networks, 60–61	practice exercises, 102–103
Domain Admins group	RADIUS remote access solution, 239
about, 281	restructuring, 140, 161, 281, 322
adprep command and, 141	upgrading, 89–90, 139, 141–142, 161
branch office administration and, 281	dotted decimal notation, 34
creating PSOs, 201–202	DRA (data recovery agent), 426
rights and permissions, 173	DRS (Directory Replication Services), 5
security considerations, 167	DSRM (Directory Services Restore Mode), 436
Domain Configuration Operators, 174	dual stack, 48, 72
Domain Controller Administrators, 174	dual-stack, 16, 72 dual-stack nodes, 44, 48
domain controllers. See also RODCs (read-only domain	Dynamic Host Configuration Protocol. See DHCP
controllers)	(Dynamic Host Configuration Protocol); DHCPv6
,	
adding, 287–295	dynamic update protocol, 5, 23
boundary networks and, 255	
case scenarios, 134	
delegation of control and, 281	E
designing placement, 117–121	_
DFS replication, 293	EAP-TLS authentication, 225, 228, 232, 454
DHCP services, 293	EAP-TTLS authentication, 454
DNS servers, 292	edge firewalls, 220
domain functional levels and, 93–94	EFS (Encrypting File System)
forest root, 118	about, 317, 323, 448
full, 289	additional information, 426
global catalog servers, 291	BranchCache data and, 298
in-place upgrades, 142	PKI support, 455
multisite clustering, 293	planning for, 426–427
offline defragmentation and, 438	virtual machines and, 373
operations masters, 292	Embedded Rendezvous Point Flagging, 40
password synchronization support, 152	employee monitoring, 302
practice exercises, 129–130	Encrypting File System. See EFS (Encrypting File System)
regional, 118	encryption. See also BitLocker; PKI (public key
RRAS servers, 293–294	infrastructure)
Server Core, 290	AD RMS support, 429
Server for NIS and, 154–155, 161	AES, 297
virtualization in branch offices, 294	cryptographic service provider, 458, 488
WSUS support, 294	DES (3DES), 227, 297
domain functional levels, 93–95, 201, 407	
domain isolation, 267–270	EFS support, 426
domain trees, 92	network-level security, 42
domain-based namespaces, 406, 409	payload, 43
	endpoints, 149, 161
DomainDNSZones domain partition, 12	Enterprise Admins group
domains	adding domain controllers, 287
deploying, 89–90	adprep command and, 141
designing domain model, 86–87	applying PSOs to, 201
designing domain trees, 92	branch office administration and, 281
designing forest root domain, 90–92	security considerations, 167

enterprise CAs

enterprise CAs, 466–468, 488	Forefront TMG (Threat Management Gateway) Server
enumeration, access-based, 406, 410	NAP IPsec enforcement, 256
EUI-64 addresses, 36	planning for, 220–222
Exchange Server, 293	RADIUS remote access solution, 238
explicit tunnels, 49	Forest Configuration Operators, 174
external CAs, 465–466	forest functional levels, 95-97
external networks, 375	forest root domain, 90–92
external trust, 176	forest root domain controllers, 118
	forest trusts
	about, 175–176, 183–186
F	cross-forest authentication, 143-144
Г	multifactor authorization, 199
failback, 409	practice exercises, 183–186
failover clusters	ForestDNSZones domain partition, 12
about, 293, 448	forests
DFS Namespaces technology, 409	case scenarios, 133
Hyper-V and, 370, 373	cross-forest authentication, 143-144
NLB comparison, 442	designing domain structure, 85–92
preparing hardware, 443–444	designing forest model, 82–84
fault tolerance, 257, 293	designing structure, 77–84
Federated Web SSO design, 150	determining number of forests required, 81
federation server, 149, 161	gathering requirements, 79–81
Federation Server Configuration Wizard, 149	identifying role of AD DS, 78–79
federation server proxy, 149, 161	intraforest authentication, 99–100
Fibre Channel, 373, 382	planning GlobalNames zones, 26
File Replication Service (FRS), 293	practice exercises, 101–102, 144–145
filtering	RADIUS remote access solution, 239
GPOs, 191	upgrading domains, 141
IP filters, 235	forwarders
PPTP support, 226	about, 7–8, 71
replication filters, 412	conditional, 7, 21, 72
SID, 144	DNS, 7–8, 21
Find Printers dialog box, 124	FP (Format Prefix), 36, 39
fine-grained password policies	FQDN (fully qualified domain name), 13-14, 20, 26
about, 209	FRS (File Replication Service), 293
configuring, 200–202, 314–315	FSMO roles, 438
practice exercises, 204–207	full domain controllers, 289
FIPS 140-2 standard, 458, 488	full mesh replication topology, 16, 113
firewalls	Full Volume Encryption Key (FVEK), 424
about, 267	fully qualified domain name (FQDN), 13-14, 20, 26
branch offices, 303	functional levels
host-based, 304	additional information, 92
L2TP considerations, 227	domain, 93–95, 201, 407
perimeter networks, 217, 219–221	forest, 95–97
third-party products, 222	practice exercises, 103–104
virtual machines and, 375	FVEK (Full Volume Encryption Key), 424
VPN server deployment and, 234	

G	Н
global catalog servers, 119, 121, 291	hardware considerations
global catalogs, 289, 291	failover clusters and, 443-444
global groups, rights and permissions, 173	Hyper-V, 345
global unicast addresses	IPv6 networks, 58
about, 34–39, 72	virtualized servers, 378
additional information, 37	hardware IDs, 196
aggregatable, 35–37	hardware security module (HSM), 258
IPv4 equivalent, 35	health certificate lifetime, 258
global unique identifiers (GUIDs), 198	health policies
GlobalNames zone	compliance with, 249
about, 4, 12, 71	configuring NAP servers, 259, 261
legacy support, 14	NPS templates and, 241
planning, 25–26	Health Registration Authority. See HRA (Health
glue records, 6, 22	Registration Authority)
GPOs (Group Policy objects)	health state validation, 249
about, 209	Help Desk Operators, 175
filtering, 191	high availability
migration table usage, 179	failover clusters and, 441–444
NRPT and, 12	license servers, 336
planning Group Policy hierarchy, 190	RADIUS infrastructures, 238–239
precedence considerations, 190	virtual machines, 373
starter, 178–179, 210	host computers, 370, 375
grep command, 153	Host Credential Authorization Protocol, 294
group IDs, 40	host-based firewalls, 304
Group Policy	HRA (Health Registration Authority)
about, 165, 209	about, 230
application deployment, 352–354	boundary networks and, 256
auditing compliance, 180–181	fault tolerance, 257
controlling device installation, 192–195	NAP support, 253, 256–257
distributing certificates, 233	RRAS support, 294
manipulating settings, 179, 193–195, 209	HSM (hardware security module), 258
planning authentication, 199–204	HTTP (Hypertext Transfer Protocol), 297, 482
planning authorization, 199–204	hub and spoke replication topology, 17, 112
planning for EFS, 426	hybrid replication topology, 114
planning hierarchy, 190–191	Hypertext Transfer Protocol (HTTP), 297, 482
Group Policy Management Console, 178–179	hyperthreading, 346, 373
Group Policy Management Editor, 195	Hyper-V
Group Policy Modeling node, 179	about, 294
Group Policy objects. See GPOs (Group Policy objects)	advantages, 370
guest operating systems	considerations, 371
additional information, 371	hardware requirements, 345
installing, 376	in branch offices, 294
planning for, 371–372	multisite clustering and, 293
planning virtual machine deployment, 372–376	new features, 370
GUIDs (global unique identifiers), 198	SCVMM support, 382

Hyper-V management console

storage considerations, 373	DNSSEC, 13
Virtual Network Manager feature, 374	practice exercises, 156–157
Hyper-V management console, 372, 377	UNIX considerations, 151–155
Hyper-V server role, 380	Intersite Topology Generator (ISTG), 108
hypervisor, 370	intraforest authentication, 99-100
	intraforest migration, 140, 161
	intranets, 251
I	Intra-Site Automatic Tunnel Addressing Protocol
1	(ISATAP)
18 format, 315	about, 47, 72
IANA (Internet Assigned Numbers Authority), 36	DirectAccess considerations, 231
IAS (Internet Authentication Service), 236	transition strategies and, 50
ICMP (Internet Control Message Protocol), 217	intrusion detection system (IDS), 303-304
ICMPv4 messages, 44	intrusion prevention system (IPS), 303-304
ICMPv6 messages, 44, 53	IP addressing
ID (interface identity), 36	configuring clients through DHCPv6, 55–57
Identity Management for UNIX Active Directory schema	IPv4-to-IPv6 compatibility, 44–47
extension, 155	IPv4-to-IPv6 transition strategy, 48–50
Identity Management for UNIX role service, 151–152,	IPv6 address structure, 33–41
155, 161	IPv6 advantages, 42–44
IDS (intrusion detection system), 303-304	IPv6 tools, 50–55
IEEE (Institute of Electrical and Electronics Engineers), 36	planning, 32
IEEE 802.1x standard, 251, 261–265, 454	planning IPv6 network, 57–61
IETF (Internet Engineering Task Force), 151	virtual machines and, 375
IFM (Install From Media), 309, 322	IP filters, 235
IGMP (Internet Group Management Protocol), 294	IP Security Policies Management MMC snap-in, 54
IIS (Internet Information Services), 223, 369	ipconfig tool
InetOrgPerson objects, 201	about, 10, 51
information cards, 149, 161	IPv6 support, 51, 53
Install From Media (IFM), 309, 322	showing link-local/site-local addresses, 38
Integration Services, 372, 378	IP-HTTPS protocol, 231
Intel Virtualization Technology (Intel VT), 371	IPS (intrusion prevention system), 303–304
Intel XD (eXecute Disable), 371	IPsec (Internet Protocol Security)
interface IDs, 36, 51	authentication, 12
interforest migration, 140, 161	data confidentiality, 297
internal CAs, 465–466	designing NAP enforcement, 254–256
internal networks, 217, 375	encryption and, 42
Internet Assigned Numbers Authority (IANA), 36	moving from server/domain isolation to, 269–270
Internet Authentication Service (IAS), 236	NAP enforcement considerations, 251, 253–254
Internet Control Message Protocol (ICMP), 217	PKI support, 257–259, 455
Internet Engineering Task Force (IETF), 151	scaling NAP enforcement for large environments,
Internet Group Management Protocol (IGMP), 294	257
Internet Information Services (IIS), 223, 369	scaling NAP enforcement for small environments,
Internet Protocol addressing. See IP addressing	256
Internet Protocol Security. See IPsec	server/domain isolation comparison, 268–269
Internetwork Packet Exchange (IPX), 35	IPsec Tunnel Mode, 225, 229, 297
interoperability	IPSec6 tool, 54
AD FS considerations, 148–156	IPv4 addresses, 33, 42, 44–47, 231

IPv4 headers, 43–44	domain, 267–270
IPv4-to-IPv6	forest design requirements, 80–81
implementing compatibility, 44–47	forest trusts and, 175
planning transition strategy, 48–50	server, 267–270
IPv6	service, 80, 84
additional information, 34	stakeholders and, 172
advantages of, 42–44	issuing CAs, 468–469, 488
case scenarios, 73	ISTG (Intersite Topology Generator), 108
Embedded Rendezvous Point Flagging, 40	, , , , , , , , , , , , , , , , , , , ,
planning an IPv6 network, 57–61	
practice exercises, 27, 61–68	I/
suggested practices, 74	K
support considerations, 18	KCC (Knowledge Consistency Checker), 116
tool usage, 50–55	Kerberos protocol, 176, 199, 297
verifying connectivity, 52–53, 55	key pairs, 426
web services access, 224	Knowledge Consistency Checker (KCC), 116
IPv6 addresses	Knowledge Consistency Checker (KCC), 116
about, 33, 42	
additional information, 35	_
analyzing structure, 33–41	L
assigning, 55	
autoconfiguring, 38, 42	L2TP (Layer 2 Tunneling Protocol)
IPv4-to-IPv6 compatibility, 44–47	about, 227–228
prefixes in, 34	data confidentiality, 296
private, 37	UDP ports for, 239
types of, 34	VPN support, 455
Windows Server 2008 R2 support, 12	latency, CRLs and, 480
IPv6 headers, 43–44	LDAP (Lightweight Directory Access Protocol), 151, 289,
IPv6 networks	482
	least privilege, principle of, 168–169, 210
additional information, 61	legacy network adapters, 372, 375
analyzing hardware requirements, 58	legal considerations
documentation requirements, 60–61	employee monitoring, 302
software and application requirements, 58–60	for AD DS administration, 168
IPX addresses, 35, 39	for forest structure, 80
ISA Server	license servers. See RD license servers
Network Access Quarantine Control and, 222	licensing virtualized environments, 378
RADIUS remote access solution, 238–239	Lightweight Directory Access Protocol (LDAP), 151, 289,
VPN server deployment and, 234	482
ISATAP (Intra-Site Automatic Tunnel Addressing	limited connectivity for forest structure, 80
Protocol)	link-local addresses
about, 47, 72	about, 35, 37, 72
DirectAccess considerations, 231	implementing connectivity via, 38
transition strategies and, 50	showing, 38
iSCSI SAN, 373, 375, 382	Linux operating systems, 371
isolation	load balancing, 238–239, 340. See also NLB (Network
about, 169, 210	Load Balancing)
AD DS administration requirements, 169	Local Machine certificate store, 456
data, 81, 84	loopback addresses, 39, 72

M	migration paths, 139-140
141	practice exercises, 144–145
MAC addresses, 36, 41	RD Connection Broker, 340–341
maintenance procedures, 437–438	upgrading domains, 141–142
Manage Group Policy Links privilege, 281	migration tables, 179
management roles, 174	mixed administration model, 171
management stakeholders, 172–173	monitoring employees, 302
management tasks	MS-CHAP authentication, 228, 232
creating forest trusts, 176	multicast addresses, 35, 39-41, 72
delegating, 172–173	multifactor authentication, 199
Group Policy Modeling, 179	multifactor authorization, 199
management roles, 174	multinetting technique, 34
migration tables, 179	multiple-sites model, 111
planning data management, 176–178	MX (Mail Exchanger) records, 9
planning forest-level trusts, 175	
planning trust type and direction, 175–176	
starter GPO usage, 178–179	N
master NIS server role, 154–155	14
MBSA (Microsoft Baseline Security Manager), 513	NAC (Network Access Control), 245
memory settings, virtual machines, 373-374	name resolution
Microsoft Application Virtualization. See App-V	DNS features and enhancements, 11-18
(Application Virtualization)	GlobalNames zone and, 14
Microsoft Application Virtualization data store, 393	planning, 4–10
Microsoft Application Virtualization Management	planning DNS infrastructure, 18–26
Console, 393	Name Resolution Policy Table (NRPT), 12, 231
Microsoft Application Virtualization Management	namespace scalability mode, 410
servers, 390, 392	namespaces
Microsoft Application Virtualization Management Web	conditional forwarding and, 21
Service, 393	DFS, 406, 448
Microsoft Application Virtualization Sequencer, 392	domain-based, 406, 409
Microsoft Application Virtualization Streaming Server,	planning, 19–21
393	Server for NIS, 154
Microsoft Baseline Security Manager (MBSA), 513	NAP (Network Access Protection)
Microsoft Exchange Server, 293	about, 245–249, 323
Microsoft Hyper-V. See Hyper-V	case scenarios, 273–274
Microsoft Identity Management for UNIX console, 151	common scenarios, 251
Microsoft Office SharePoint Server	enforcement considerations, 252
assessing needs, 417–420	Health Registration Authority and, 256
deploying, 419	infrastructure overview, 249–251
examples of solutions based on, 418–419	integrating DHCP, 59
Windows SharePoint Services comparison, 417–418	limited-access feature, 249
Microsoft SharePoint Foundation, 414	moving from server/domain isolation to, 269–270
Microsoft SQL Server, 241, 293	NPS considerations, 236
Microsoft System File Checker, 305	planning 802.1x enforcement, 261–265
Microsoft Update server, 493–494	planning DHCP enforcement, 265–267
migration paths, 139–140	planning IPsec enforcement, 251, 253-259
migration planning	planning VPN enforcement, 259–261
cross-forest authentication, 143–144	remote access connectivity, 233

security considerations, 318	network location detection, 231
NAP enforcement point, 250	Network Policy Server (NPS), 59, 236
NAP VPN enforcement point, 250	network-level security, 42
NAS (network attached storage), 373	New Virtual Machine Wizard, 372
NAT (Network Address Translation), 46, 72, 219	Next Secure (NSEC/NSEC3), 12
NAT editors, 226	next-level aggregator (NLA), 36
ND (Neighbor Discovery), 37, 41	NFS (Network File System), 155, 161, 373
NDES (Network Device Enrollment Service), 456, 476	NICs (network interface cards), 44, 375
NetBEUI (NetBIOS Extended User Interface), 4	NIS servers, 154–155, 161
NetBIOS (Network Basic Input Output System), 3	NLA (next-level aggregator), 36
NetBIOS Extended User Interface (NetBEUI), 4	NLB (Network Load Balancing)
NetBT, disabling, 14	about, 448
netsh branchcache command, 298	best practices, 441
netsh interface ipv6 add dnsserver command, 52	failover cluster comparison, 442
netsh interface ipv6 add route command, 55	identifying applications for, 440–441
netsh interface ipv6 delete destinationcache	Remote Desktop Web Access and, 337
command, 52	supporting high-usage servers, 439
netsh interface ipv6 delete route command, 55	VPN considerations, 239
netsh interface ipv6 set address command, 51	nodes
netsh interface ipv6 set interface command, 52	dual-stack, 44, 48
netsh interface ipv6 set route command, 55	link-local addresses and, 37
netsh interface ipv6 show address command, 51	unicast addresses and, 35
netsh interface ipv6 show destinationcache command,	nonauthoritative restore, 436, 448
52	
netsh interface ipv6 show dnsservers command, 10	nonuniform memory architecture (NUMA), 374 NOS directory, 78
netsh interface ipv6 show neighbors command, 10	NPS (Network Policy Server)
netsh interface ipv6 show route command, 53–54	DHCP support, 59
netsh tool, 10, 47, 51	Health Registration Authority and, 256
netstat tool, 51, 54	RADIUS remote access solution and, 236
Network Access Control (NAC), 245	RRAS support, 294
Network Access Protection. See NAP (Network Access	NRPT (Name Resolution Policy Table), 12, 231
Protection) Notwork Access Quarantina Control, 222, 249, 261	NS (name server) records
Network Access Quarantine Control, 222, 249, 261 network access strategy	about, 9, 72
deploying perimeter networks, 223–224	glue records and, 22 stub zones and, 5–6
designing, 213	NSAP addresses, 35, 39
	NSEC/NSEC3 (Next Secure), 12
designing perimeter networks, 216–223 designing RADIUS solution, 236–241	nslookup tool, 10, 72
designing remote access strategy, 224–235	ntdsutil utility
network adapters, 375	about, 313, 323
Network Address Translation (NAT), 46, 72, 219	
	MetadataCleanup command, 313, 323, 438
network attached storage (NAS), 373	offline defragmentation, 437
Network Basic Input Output System (NetBIOS), 3	seizing FSMO roles, 438
Network File System (NES), 15E, 161, 273	NUMA (nonuniform memory architecture), 374
Network File System (NFS), 155, 161, 373	NX/XD, 346
network interface cards (NICs), 44, 375	
Network Load Balancing. See NLB (Network Load	

Balancing)

0	Password Settings objects. See PSOs (Password Settings objects)
Object Linking and Embedding (OLE), 390	Password Synchronization Properties dialog box, 151
OCI (Oracle Call Interface), 153	passwords
OCSP (Online Certificate Status Protocol)	authentication considerations, 200, 233
AD CS support, 452	fine-grained policies, 200-202, 209, 314-315
defined, 488	synchronizing, 151–152
perimeter network and, 223	pathping tool, 51, 53
revocation policies and, 481–482	PDC emulators, 120, 410
SSL considerations, 223	PEAP authentication, 454
ODBC (Open Database Connectivity), 153	PEAP-MSCHAP authentication, 232, 260
offline CAs, 469	PEAP-TLS authentication, 228, 232, 260
offline defragmentation, 437	Perform Group Policy Modeling Analysis permission,
OLE (Object Linking and Embedding), 390	179
Online Certificate Status Protocol. See OCSP (Online	perimeter networks
Certificate Status Protocol)	about, 217, 303
Open Database Connectivity (ODBC), 153	deploying strategic services in, 223–224
Open Systems Interconnection (OSI), 39, 296, 375	designing, 216
operating system virtualization, 368–387	firewalls, 217, 219–221
operational considerations	securing, 219–223
for AD DS administration, 168	types of architectures, 217–219
for forest structure, 79	VPN server deployment and, 234
	permissions and rights. See also privileges
operations masters, 120–121, 292, 438	security groups and, 173
Oracle Call Interface (OCI), 153	stakeholders, 172–173
organizational forest model, 82	personal firewalls, 304
organizational structure	personal identification number (PIN), 425
AD DS administration requirements, 168	PIN (personal identification number), 425
forest structure requirements, 79	ping tool, 51–52
planning, 182–183	
organizational units. See OUs (organizational units)	ping6 tool, 51
OSI (Open Systems Interconnection), 39, 296, 375	PIPEDA legislation, 460
OUs (organizational units)	PKI (public key infrastructure)
about, 210	additional information, 454
administrative authority and, 281	assessing AD requirements, 460
applying Password Settings objects, 201	assessing business requirements, 459
planning Group Policy hierarchy, 190	assessing certificate template requirements, 461
planning organizational structure, 182–183	assessing external requirements, 460
	basic components, 454
	case scenarios, 489
P	configuring NAP components, 258
• P flag, 39	creating certificate management plan, 475–484 defined, 453, 487
PAP (Password Authentication Protocol), 232	designing CA hierarchy, 464–471
	DirectAccess requirements, 230
parent sites 504	identifying certificate requirements, 456–458
parent sites, 504	IPsec enforcement support, 257–258
Password Authentication Protocol (PAP), 232	practice exercises, 462, 472–473
Password Replication Policy, 308, 310, 322	reviewing company security policy, 459
Password Settings container (PSC), 210	structure overview, 258

PKI-enabled application/service, 453–455, 488	0
Point-to-Point Protocol (PPP), 228	4
Point-to-Point Tunneling Protocol. See PPTP (Point-to-	QoS (Quality of Service), 43
Point Tunneling Protocol)	qualified subordination, 460, 488
policy CAs, 468, 488	quorum disks, 444
policy prototyping, 519	·
port rule affinity, 440	
port-restricted cone NATs, 47	D
PPP (Point-to-Point Protocol), 228	R
PPTP (Point-to-Point Tunneling Protocol)	R flag, 39
about, 225–227	RACs (rights account certificates), 202
data confidentiality, 296	RADIUS (Remote Authentication Dial-In User Service)
TCP ports for, 239	about, 236
VPN support, 455	feature enhancements, 240
preboot execution environment (PXE), 284, 375	practice exercises, 241–242
preshared keys, 227	remote access for branch office, 239
primary sites, 504	remote access for main office, 236–239
primary zone, 71	
principle of least privilege, 168–169, 210	scaling authentication, 239 RADIUS client
printer location policies, 121–124	authentication considerations, 239
private IP addresses, 37, 219	•
private key archival, 488	designing main office solution, 236, 238–239 designing remote access solution, 236
private keys, 453, 457, 487	3 3
privileges	scaling RADIUS authentication, 239 RADIUS proxy
about, 279, 322	authentication considerations, 239
Administrator Role Separation, 282	•
delegating, 280	designing branch office solution, 239
processor settings (virtual machines), 373–374, 378	designing main office solution, 238–239
Properties dialog box, 180	designing remote access solution, 236
Proxy Configuration Wizard, 149	scaling RADIUS authentication, 239
proxy servers, 219	secure networks and, 255
PSC (Password Settings container), 210	RADIUS server
PSOs (Password Settings objects)	authentication considerations, 239
about, 210, 314–316	designing branch office solution, 239
applying to OUs, 201–202	designing main office solution, 238–239
creating, 316	designing remote access solution, 236
practice exercises, 204–207	scaling RADIUS authentication, 239
PTR (Pointer) records, 9	RAPs (resource authorization policies), 344
public CAs, 460, 488	RC4 cipher, 296
public key infrastructure. See PKI (public key	RD Connection Broker, 329, 340–341
infrastructure)	RD Gateway role service, 223, 330, 342–344
public keys	RD license servers
cryptography support, 426, 453	activating, 333–334
defined, 453, 487	backing up, 335
zone signatures and, 12	deploying, 331–333, 336
pull replication, 16	high availability, 336
push replication, 16	restoring, 335
PXE (preboot execution environment), 284, 375	RD Licensing role service, 330–337
(p. 2000 exceedion environment), 20 1, 373	RD Session Host Configuration console, 332

RD Session Host role service

RD Session Host role service, 329	Remote Desktop Session Host role service, 329
RD Session Host servers/server farms, 329, 331–337, 340	Remote Desktop Virtualization Host role service,
RD Virtualization Host role service, 345–346, 363	345–346, 363
RDC (Remote Desktop Client), 337, 411	Remote Differential Compression (RDC), 411
RDC (Remote Differential Compression), 411	Remote Installation Services (RIS), 283
RDP (Remote Desktop Protocol), 339, 341	remote procedure call (RPC), 478
read-only DFS replicas, 316, 323	Remote Server Administration Tools (RSAT), 286
read-only DNS zones, 289, 322	Remote Session Host servers. See RD Session Host
read-only domain controllers. See RODCs (read-only	servers/server farms
domain controllers)	RemoteApp, 338–339
read-only zone, 71	RemoteApp and Desktop Connection, 296, 330, 340
realm trust, 176	RemoteApp Manager, 339
Real-Time Streaming Protocol (RTSP), 392	RemoteFX
Real-Time Streaming Protocol Secure (RTSPS), 392	about, 330, 363
recoverability. See system recoverability	designing for content, 346–347
Recovery Environment (RE), 436	virtualization support, 371
Red Hat operating system, 371	replication
referral ordering, 408	auditing compliance, 180
regional domain controllers, 118	designing site link bridging, 116
regional domain model, 87	designing site link properties, 115–116
registration authority, 453, 469, 488	designing site links, 114–115
relying party, 149, 161	designing topology, 112–114
remediation networks, 254–255	DFS, 293, 407, 411–412, 448
remote access	DNS zones, 8
designing RADIUS solution, 236–241	pull, 16
designing secure VPN server deployment, 234–235	push, 16
designing strategy, 224–235	RODC considerations, 312
designing VPN solution, 225–233	WINS, 15–17
planning for VPN connections, 224–225	WINS-based, 16–17
Remote Authentication Dial-In User Service. See RADIUS	Replication Management Administrators, 174
(Remote Authentication Dial-In User Service)	Replication Monitoring Operators, 174
Remote Desktop Client (RDC), 337, 411	reporting
Remote Desktop Connection Broker. See RD Connection	System Center Configuration Manager, 517–518
Broker	System Center Essentials, 517
Remote Desktop Connections, 329	WSUS, 514–517
Remote Desktop Gateway role service, 223, 330,	Requests for Comments (RFCs), 3, 12
342–344	resolvers, 21
Remote Desktop Licensing role service, 330–337	Resource Administrators, 174
Remote Desktop Protocol (RDP), 339, 341	resource authorization policies (RAPs), 344
Remote Desktop Services	resource forest model, 83
about, 363	resource records, 9. See also specific record types
App-V support, 390	restartable AD DS, 437–438
case scenario, 364	restore procedures. See also system recoverability
components supported, 329–330	authoritative restore, 436-437, 448
licensing, 331–337	nonauthoritative restore, 436, 448
practice exercises, 348–349	planning for AD DS, 436–437
secure communications, 344–345	RD license servers, 335, 370
Remote Desktop Services CALs, 333–335	virtualization considerations, 370

restricted networks, 254–255 Revealed list, 310, 323 Revealed list, 310, 323 RFC 2133, 19 RFC 2143, 19 RFC 2014, 19 RFC 2015, 5 RFC 2181, 19 RFC 2373, 35, 40–41 RFC 2373, 35, 40–41 RFC 2393, 49 RFC 3007, 5 RFC 3007, 5 RFC 3014, 36 RFC 3035, 49 RFC 3056, 50 RFC 3056, 50 RFC 3879, 37 RFC 3056, 50 RFC 3879, 37 RFC 3979, 37 RFC 4191, 36 RFC 4191	restricted access forest model, 83	fault tolerance, 257
Revealed list, 310, 323 reverse lookup zones, 18, 29, 71 reverse lookup zones, 18, 29, 71 RFC 1213, 19 RFC 2124, 19 RFC 22044, 19 RFC 2307, 151 RFC 2307, 151 RFC 2307, 151 RFC 2307, 35, 40–41 RFC 2307, 5 RFC 2308, 49 RFC 3041, 36 RFC 3041, 36 RFC 3055, 50 RFC 3041, 36 RFC 3055, 50 RFC 3055, 50 RFC 3056,	restricted cone NAT, 47	Health Registration Authority and, 256
reverse lookup zones, 18, 29, 71 RFC 1123, 19 RFC 2136, 5 RFC 2181, 19 RFC 2316, 5 RFC 2181, 19 RFC 2373, 35, 40–41 RFC 2374, 37 RFC 2383, 49 RFC 3007, 5 RFC 3013, 49 RFC 3055, 49 RFC 3056, 50 RFC 389, 49 RFC 3906, 40 RFC 3906, 40 RFC 3906, 40 RFC 4319, 37 RFC 4913, 37 RFC 4191, 36 RFC 4213, 48 RFC 4213, 48 RFC 4213, 48 RFC 4305, 50 RFC 4305, 50 RFC 4313, 50 RFC 4314, 50 RFC 4321, 50 RFC 4321, 50 RFC 4321, 50 RFC 4321, 50 RFC 4341, 36 RFC 4350, 50 RFC 4350, 50 RFC 4941, 36 RFC 456 RFC 457 RFC 458 R	restricted networks, 254-255	installing, 307–310
RFC 1123, 19 RFC 2014, 19 RFC 2181, 19 RFC 2181, 19 RFC 2307, 151 RFC 2374, 37 RFC 2373, 35, 40–41 RFC 2374, 37 RFC 3093, 49 RFC 3014, 36 RFC 3014, 36 RFC 3055, 50 RFC 3041, 36 RFC 3055, 50 RFC 3058, 40 RFC 4191, 36 RFC 4191, 36 RFC 4191, 36 RFC 4191, 36 RFC 4193, 37 RFC 4194, 50 RFC 4194, 50 RFC 4194, 50 RFC 4214, 50 RFC 4216, 50 RFC 4218, 48 RFC 4218, 48 RFC 4218, 48 RFC 4218, 50 RFC 4219, 36 RFC 4219,	Revealed list, 310, 323	NAP IPsec enforcement, 257
RFC 2184, 19 RFC 2181, 19 RFC 2307, 151 RFC 2373, 35, 40–41 RFC 2393, 49 RFC 2893, 49 RFC 3075, 5 RFC 3075, 5 RFC 3075, 49 RFC 3075, 49 RFC 3085, 40 RFC 3085, 40 RFC 3306, 40 RFC 3306, 40 RFC 3306, 40 RFC 4397, 61 RFC 4398, 50 RFC 4413, 37 RFC 4380, 50 RFC 4413, 38 RFC 4380, 50 RFC 4413, 48 RFC 4413, 50 RFC 4413, 50 RFC 4413, 50 RFC 4413, 50 RFC 4441, 36 RFC 4580, 50 RFC 4581, 56 RFC 4580, 50 RFC 4580, 50 RFC 4580, 50 RFC 4580, 50 RFC 4581, 56 RFC 4580, 50	reverse lookup zones, 18, 29, 71	planning zone types, 22
RFC 2136, 5 RFC 2181, 19 RFC 2373, 35, 40–41 RFC 2373, 35, 40–41 RFC 2373, 35, 40–41 RFC 2374, 37 RFC 28374, 37 RFC 2839, 49 RFC 3007, 5 RFC 3007, 5 RFC 3007, 5 RFC 30341, 36 RFC 3053, 49 RFC 3056, 50 RFC 3056, 50 RFC 3879, 37 RFC 3380, 481 RFC 3056, 640 RFC 3879, 37 RFC 3956, 40 RFC 4191, 36 RFC 4191, 36 RFC 4191, 36 RFC 4193, 37 RFC 4193, 37 RFC 4193, 37 RFC 4194, 36 RFC 4194, 36 RFC 4194, 36 RFC 4194, 36 RFC 4194, 50 RFC 4194,	RFC 1123, 19	read-only replicated folders, 410
RFC 2181, 19 RFC 2307, 151 RFC 2373, 35, 40–41 RFC 2374, 37 RFC 2893, 49 RFC 3007, 5 RFC 3007, 5 RFC 3007, 5 RFC 3008, 369 RFC 3053, 49 RFC 3056, 50 RFC 3280, 481 RFC 3306, 40 RFC 3879, 37 RFC 4913, 37 RFC 4913, 37 RFC 4913, 37 RFC 4914, 36 RFC 4915, 48 RFC 4915, 48 RFC 4916, 48 RFC 4917, 48 RFC 4918, 58 RFC 4918, 71 Routing and Remote Access Services (RRAS), 56, 236, 293–294 RSAT (Remote Server Administration Tools), 286 RTSPS (Real-Time Streaming Protocol), 392 RTSPS (Real-Ti	RFC 2044, 19	replication considerations, 312
RFC 2307, 151 RFC 2373, 35, 40–41 RFC 2893, 49 RFC 3007, 5 RFC 3035, 49 RFC 3007, 5 RFC 3056, 50 RFC 3306, 40 RFC 3306, 40 RFC 3306, 40 RFC 3956, 40 RFC 3956, 40 RFC 4919, 36 RFC 4919, 36 RFC 4919, 36 RFC 4214, 50 RFC 4914, 36 RFC 4915, 48 RFC 4914, 36 RFC 4915, 48 RFC 4914, 36 RFC 4915, 84 RFC 4916, 85 RFC 4916, 86 RFC 4916, 40 RFC 4916 RFC 4916 RFC 4916, 40 RFC 4916	RFC 2136, 5	security considerations, 290
RFC 2373, 35, 40–41 RFC 2374, 37 RFC 2893, 49 RFC 3007, 5 RFC 3007, 5 RFC 3014, 36 RFC 3053, 49 RFC 3056, 50 RFC 3280, 481 RFC 3396, 40 RFC 3956, 40 RFC 4191, 36 RFC 4191, 36 RFC 4191, 36 RFC 4191, 36 RFC 4213, 48 RFC 4213, 48 RFC 4305, 50 RFC 4305, 50 RFC 4305, 61 RFC 4305, 60 RFC 4419, 36 RFC 4519, 37 RFC 4519, 36 RFC 4519, 37 RFC 4519, 464 RFC 452, 458 RFC 4519, 464 RFC 452, 458 RFC 4519, 464 RFC 4510, 40 RFC 4510, 4	RFC 2181, 19	upgrading domains, 141
RFC 2374, 37 RFC 2893, 49 RFC 3007, 5 RFC 3007, 5 RFC 3007, 5 RFC 3013, 36 RFC 3053, 49 RFC 3055, 50 RFC 3280, 481 RFC 3306, 40 RFC 3306, 40 RFC 3956, 40 RFC 3956, 40 RFC 497, 61 RFC 4191, 36 RFC 4191, 36 RFC 4191, 36 RFC 4214, 50 RFC 4214, 50 RFC 4214, 50 RFC 4214, 50 RFC 4941, 36 RFC 4941, 36 RFC 4941, 36 RFC 4941, 36 RFC 4951, 36 RFC 4961, 36 RFC 4951, 40 RFC 4951	RFC 2307, 151	role sandboxing, 369
RFC 2893, 49 RFC 3007, 5	RFC 2373, 35, 40-41	role-based security policy, 521–522
BFC 3007, 5 RFC 3041, 36 RFC 3053, 49 RFC 3056, 50 RFC 3280, 481 RFC 3306, 40 RFC 3956, 40 RFC 3879, 37 RFC 377 RFC 3879, 37 RFC 4913, 37 RFC 4191, 36 RFC 4191, 36 RFC 4214, 50 RFC 4214, 50 RFC 4214, 50 RFC 4880, 50 RFC 4941, 36 RFC 4941, 36 RFC 4941, 36 RFC 4941, 36 RFC 4958, 61 RFC 4911, 36 RFC 4913, 48 RFC 4914, 36 RFC 4915, 48 RFC 4916, 50 RFC 4917, 48 RFC 4918, 50 RFC 4918, 60 RFC 4918, 60 RFC 4918, 60 RFC 4918, 70 RFC 4919, 70 RFC 4910, 70 RFC 4919,	RFC 2374, 37	roles, management, 174
RFC 3041, 36 RFC 3053, 49 RFC 3053, 49 RFC 3056, 50 RFC 3280, 481 RFC 3306, 40 RFC 3306, 40 RFC 3879, 37 RFC 3956, 40 RFC 4057, 61 RFC 4191, 36 RFC 4193, 37 RFC 4193, 37 RFC 4213, 48 RFC 4213, 48 RFC 4214, 50 RFC 4380, 50 RFC 4941, 36 RFC 4951, 36 RFC 4964, 36 RFC 4974, 71 Routing Information Protocol (RIP), 294	RFC 2893, 49	root CAs
RFC 3053, 49 RFC 3056, 50 RFC 3280, 481 RFC 3280, 481 RFC 3879, 37 RFC 3879, 37 RFC 3956, 40 RFC 4971, 36 RFC 4191, 36 RFC 4191, 36 RFC 4213, 48 RFC 4213, 48 RFC 4214, 50 RFC 4380, 50 RFC 4941, 36 RFC	RFC 3007, 5	best practices, 369
secure network and, 255 RFC 3280, 481 RFC 3306, 40 RFC 3879, 37 RFC 3956, 40 RFC 4057, 61 RFC 4191, 36 RFC 4193, 37 RFC 4214, 50 RFC 4214, 50 RFC 4941, 36 RFC 4954, 36 RFC 496, 50 RFC 496, 50 RFC 496, 50 RFC 497, 61 RFC 4191, 50 RFC 4193, 77 RFC 4193, 87 RFC 4193, 87 RFC 4193, 87 RFC 4194, 50 RFC 4194,	RFC 3041, 36	defined, 468, 488
RFC 3280, 481 RFC 3306, 40 RFC 3879, 37 RFC 3956, 40 RFC 4956, 40 RFC 4191, 36 RFC 4191, 36 RFC 4213, 48 RFC 4214, 50 RFC 4244, 50 RFC 4941, 36 RFC 4941, 36 RFC 4941, 36 RFC 4941, 36 RFC 626, 40 RFC 4941, 36 RFC (Requests for Comments), 3, 12 rights account certificates (RACs), 202 rights and permissions. See also privileges roles and, 174 security groups and, 173 stakeholders, 172–173 ring replication topology, 16 RIP (Routing Information Protocol), 294 RIS (Remote Installation Services), 283 RODC Compatibility pack, 290, 313 RODC FAS (filtered attribute set), 289, 322 RODCs (read-only domain controllers) about, 12, 210, 289–290, 305–306, 322 additional information, 11 authentication process, 310–311 boundary networks and, 255 compromise threats and, 313–314 determining placement, 119 root scalability mode, 410 route aggregation, 43 route tool, 51 Routing and Remote Access Services (RRAS), 56, 236, 293–294 Routing Information Protocol (RIP), 294 routing tables, TLAs and, 43 RPC (remote procedure call), 478 RRAS (Routing and Remote Access Services, 56, 236, 293–294 RSAT (Remote Server Administration Tools), 286 RTSP (Real-Time Streaming Protocol) Secure), 392 RSPS (Real-Time Streaming Protocol Secure), 392 SMIME (Secure/Multipurpose Internet Mail Extensions), 455 SAM (Security Accounts Manager), 199 SAM (Storage area network), 370, 373, 444 sandboxing, 369 SCEP protocol, 476 schema designing modification process, 97–98 upgrading, 98	RFC 3053, 49	designing, 464
RFC 3306, 40 RFC 3879, 37 RFC 3956, 40 RFC 3879, 37 RFC 4057, 61 RFC 4057, 61 RFC 4191, 36 RFC 4193, 37 RFC 4213, 48 RFC 4214, 50 RFC 4380, 50 RFC 4941, 36 RFC 4961, 36 RFC 3800, 50 RFC 4961, 36 RFC 3800, 50 RFC 4961, 36 RFC 4961, 36 RFC 4961, 36 RFC (Requests for Comments), 3, 12 rights account certificates (RACs), 202 rights and permissions. See also privileges roles and, 174 security groups and, 173 stakeholders, 172–173 ring replication topology, 16 RIP (Routing Information Protocol), 294 RIS (Remote Installation Services), 283 RODC FAS (filtered attribute set), 289, 322 RODCs (read-only domain controllers) about, 12, 210, 289–290, 305–306, 322 additional information, 11 authentication process, 310–311 boundary networks and, 255 compromise threats and, 313–314 determining placement, 119 route aggregation, 43 route print command, 53–54 route tool, 51 Routing and Remote Access Services (RRAS), 56, 236, 293–294 Routing Information Protocol (RIP), 294 routing tables, TLAs and, 43 RPC (remote procedure call), 478 RRAS (Routing and Remote Access Services), 56, 236, 293–294 RRAS (Routing and Remote Access Services), 56, 236, 293–294 RRAS (Routing and Remote Access Services), 56, 236, 293–294 RRAS (Routing and Remote Access Services), 56, 236, 293–294 RRAS (Routing and Remote Access Services), 56, 236, 293–294 RRAS (Routing and Remote Access Services), 56, 236, 293–294 RRAS (Routing and Remote Access Services), 56, 236, 293–294 RRAS (Routing and Remote Access Services), 56, 236, 293–294 RRAS (Routing Information Protocol), 294 RS (Remote Installation Services), 283 RAS (Routing Information Protocol), 294 RS (Real-Time Streaming Protocol), 392 RTSPS (Real-Time Streaming Protocol), 392 RSPC (read-only dumin controllers) ASAI (Security Accounts Manager), 199 SAN (storage area network)	RFC 3056, 50	secure network and, 255
RFC 3306, 40 RFC 3879, 37 RFC 3956, 40 RFC 3879, 37 RFC 4057, 61 RFC 4057, 61 RFC 4191, 36 RFC 4193, 37 RFC 4213, 48 RFC 4214, 50 RFC 4380, 50 RFC 4941, 36 RFC 4961, 36 RFC 3800, 50 RFC 4961, 36 RFC 3800, 50 RFC 4961, 36 RFC 4961, 36 RFC 4961, 36 RFC (Requests for Comments), 3, 12 rights account certificates (RACs), 202 rights and permissions. See also privileges roles and, 174 security groups and, 173 stakeholders, 172–173 ring replication topology, 16 RIP (Routing Information Protocol), 294 RIS (Remote Installation Services), 283 RODC FAS (filtered attribute set), 289, 322 RODCs (read-only domain controllers) about, 12, 210, 289–290, 305–306, 322 additional information, 11 authentication process, 310–311 boundary networks and, 255 compromise threats and, 313–314 determining placement, 119 route aggregation, 43 route print command, 53–54 route tool, 51 Routing and Remote Access Services (RRAS), 56, 236, 293–294 Routing Information Protocol (RIP), 294 routing tables, TLAs and, 43 RPC (remote procedure call), 478 RRAS (Routing and Remote Access Services), 56, 236, 293–294 RRAS (Routing and Remote Access Services), 56, 236, 293–294 RRAS (Routing and Remote Access Services), 56, 236, 293–294 RRAS (Routing and Remote Access Services), 56, 236, 293–294 RRAS (Routing and Remote Access Services), 56, 236, 293–294 RRAS (Routing and Remote Access Services), 56, 236, 293–294 RRAS (Routing and Remote Access Services), 56, 236, 293–294 RRAS (Routing and Remote Access Services), 56, 236, 293–294 RRAS (Routing Information Protocol), 294 RS (Remote Installation Services), 283 RAS (Routing Information Protocol), 294 RS (Real-Time Streaming Protocol), 392 RTSPS (Real-Time Streaming Protocol), 392 RSPC (read-only dumin controllers) ASAI (Security Accounts Manager), 199 SAN (storage area network)	RFC 3280, 481	root hints, 7, 24, 71
route print command, 53–54 route print command, 53–54 route tool, 51 RPC 4191, 36 RPC 4193, 37 RPC 4213, 48 RPC 4213, 48 RPC 4380, 50 RPC 4941, 36 RPC account certificates (RACs), 202 rights and permissions. See also privileges roles and, 174 security groups and, 173 stakeholders, 172–173 ring replication topology, 16 RIP (Routing Information Protocol), 294 RIS (Remote Installation Services), 283 RODC FAS (filtered attribute set), 289, 322 RODCs (read-only domain controllers) about, 12, 210, 289–290, 305–306, 322 additional information, 11 authentication process, 310–311 boundary networks and, 255 compromise threats and, 313–314 determining placement, 119 route tool, 51 Routing and Remote Access Services (RRAS), 56, 236, 293–294 routing tables, TLAs and, 43 RRAS (Routing and Remote Access Services), 56, 236, 293–294 routing tables, TLAs and, 43 RPC (remote procedure call), 478 RRAS (Routing and Remote Access Services), 56, 236, 293–294 routing tables, TLAs and, 43 RPC (remote procedure call), 478 RRAS (Routing and Remote Access Services), 56, 236, 293–294 routing tables, TLAs and, 43 RPC (remote procedure call), 478 RRAS (Routing and Remote Access Services), 56, 236, 293–294 RSAT (Remote Server Administration Tools), 286 RTSPS (Real-Time Streaming Protocol), 392 S S/MIME (Secure/Multipurpose Internet Mail Extensions), 455 SACL (system access control list), 180 SAM (Security Accounts Manager), 199 SAN (storage area network), 370, 373, 444 sandboxing, 369 SCEP protocol, 476 schema designing modification process, 97–98 upgrading, 98	RFC 3306, 40	
RFC 4057, 61 RFC 4191, 36 RFC 4193, 37 RFC 4213, 48 RFC 4214, 50 RFC 4380, 50 RFC 4941, 36 RFC 4961, 36 RFC 4971, 36 RFC 4981, 36 RFC (remote procedure call), 478 RRAS (Routing and Remote Access Services), 56, 236, 293–294 RSAT (Remote Server Administration Tools), 286 RTSP (Real-Time Streaming Protocol), 392 RTSPS (Real-Time Streaming Protocol Secure), 392 S S S S S S S S S S S S S	RFC 3879, 37	route aggregation, 43
RFC 4057, 61 RFC 4191, 36 RFC 4193, 37 RFC 4213, 48 RFC 4214, 50 RFC 4380, 50 RFC 4941, 36 RFC 4961, 36 RFC 4971, 36 RFC 4981, 36 RFC (remote procedure call), 478 RRAS (Routing and Remote Access Services), 56, 236, 293–294 RSAT (Remote Server Administration Tools), 286 RTSP (Real-Time Streaming Protocol), 392 RTSPS (Real-Time Streaming Protocol Secure), 392 S S S S S S S S S S S S S	RFC 3956, 40	route print command, 53–54
RFC 4193, 37 RFC 4213, 48 RFC 4214, 50 RFC 4380, 50 RFC 4941, 36 RFC (remote procedure call), 478 RFCS (Requests for Comments), 3, 12 rights account certificates (RACs), 202 rights and permissions. See also privileges roles and, 174 security groups and, 173 stakeholders, 172–173 ring replication topology, 16 RIP (Routing Information Protocol), 294 RIS (Remote Installation Services), 283 RODC compatibility pack, 290, 313 RODC FAS (filtered attribute set), 289, 322 RODCs (read-only domain controllers) about, 12, 210, 289–290, 305–306, 322 additional information, 11 authentication process, 310–311 boundary networks and, 255 compromise threats and, 313–314 determining placement, 119 RPC (remote procedure call), 478 RRAS (Routing Information Protocol (RIP), 294 routing tables, TLAs and, 43 RPC (remote procedure call), 478 RRAS (Routing and Remote Access Services), 56, 236, RRAS (Remote Server Administration Tools), 286 RTSP (Real-Time Streaming Protocol) Secure), 392 SAST (Remote Server Administration Tools), 286 RTSP (Real-Time Streaming Protocol) Secure), 392 S/MIME (Secure/Multipurpose Internet Mail Extensions), 455 SACL (system access control list), 180 SAM (Security Accounts Manager), 199 SAN (storage area network), 370, 373, 444 sandboxing, 369 SCEP protocol, 476 schema designing modification process, 97–98 upgrading, 98	RFC 4057, 61	•
RFC 4213, 48 RFC 4214, 50 RFC 4380, 50 RFC 4941, 36 RFC 4941, 36 RFC (Requests for Comments), 3, 12 rights account certificates (RACs), 202 rights and permissions. See also privileges roles and, 174 security groups and, 173 stakeholders, 172–173 ring replication topology, 16 RIP (Routing Information Protocol), 294 RIS (Remote Installation Services), 283 RODC FAS (filtered attribute set), 289, 322 RODCs (read-only domain controllers) about, 12, 210, 289–290, 305–306, 322 additional information, 11 authentication process, 310–311 boundary networks and, 255 compromise threats and, 313–314 determining placement, 119 RPC (remote procedure call), 478 RRAS (Routing and Remote Access Services), 56, 236, 293–294 RRAS (Routing and Remote Access Services), 56, 236, 293–294 RRAS (Remote Server Administration Tools), 286 RTSP (Real-Time Streaming Protocol) Secure), 392 RTSPS (Real-Time Streaming Protocol Secure), 392 S S S/MIME (Secure/Multipurpose Internet Mail Extensions), 455 SACL (system access control list), 180 SAM (Security Accounts Manager), 199 SAN (storage area network), 370, 373, 444 sandboxing, 369 SCEP protocol, 476 schema designing modification process, 97–98 upgrading, 98	RFC 4191, 36	Routing and Remote Access Services (RRAS), 56, 236,
routing tables, TLAs and, 43 RFC 4380, 50 RFC 4941, 36 RFC 4941, 36 RFCS (Requests for Comments), 3, 12 rights account certificates (RACs), 202 rights and permissions. See also privileges roles and, 174 security groups and, 173 stakeholders, 172–173 ring replication topology, 16 RIP (Routing Information Protocol), 294 RIS (Remote Installation Services), 283 RODC compatibility pack, 290, 313 RODC FAS (filtered attribute set), 289, 322 RODCs (read-only domain controllers) about, 12, 210, 289–290, 305–306, 322 additional information, 11 authentication process, 310–311 boundary networks and, 255 compromise threats and, 313–314 determining placement, 119 routing tables, TLAs and, 43 RPC (remote procedure call), 478 RRAS (Routing and Remote Access Services), 56, 236, 293–294 RSAT (Remote Server Administration Tools), 286 RTSP (Real-Time Streaming Protocol), 392 RTSPS (Real-Time Streaming Protocol Secure), 392 S S S/MIME (Secure/Multipurpose Internet Mail Extensions), 455 SACL (system access control list), 180 SAM (Security Accounts Manager), 199 SAN (storage area network), 370, 373, 444 sandboxing, 369 SCEP protocol, 476 schema designing modification process, 97–98 upgrading, 98	RFC 4193, 37	293–294
RFC 4380, 50 RFC 4941, 36 RFCs (Requests for Comments), 3, 12 rights account certificates (RACs), 202 rights and permissions. See also privileges roles and, 174 security groups and, 173 stakeholders, 172–173 ring replication topology, 16 RIP (Routing Information Protocol), 294 RIS (Remote Installation Services), 283 RODC compatibility pack, 290, 313 RODC FAS (filtered attribute set), 289, 322 RODCs (read-only domain controllers) about, 12, 210, 289–290, 305–306, 322 additional information, 11 authentication process, 310–311 boundary networks and, 255 compromise threats and, 313–314 determining placement, 119 RPC (remote procedure call), 478 RRAS (Routing and Remote Access Services), 56, 236, 293–294 RSAT (Remote Server Administration Tools), 286 RTSP (Real-Time Streaming Protocol), 392 RTSPS (Real-Time Streaming Protocol Secure), 392 S S S S/MIME (Secure/Multipurpose Internet Mail Extensions), 455 SACL (system access control list), 180 SAM (Security Accounts Manager), 199 SAN (storage area network), 370, 373, 444 sandboxing, 369 SCEP protocol, 476 schema designing modification process, 97–98 upgrading, 98	RFC 4213, 48	Routing Information Protocol (RIP), 294
RFC 4941, 36 RFCs (Requests for Comments), 3, 12 rights account certificates (RACs), 202 rights and permissions. See also privileges roles and, 174 security groups and, 173 stakeholders, 172–173 ring replication topology, 16 RIP (Routing Information Protocol), 294 RIS (Remote Installation Services), 283 RODC compatibility pack, 290, 313 RODC FAS (filtered attribute set), 289, 322 RODCs (read-only domain controllers) about, 12, 210, 289–290, 305–306, 322 additional information, 11 authentication process, 310–311 boundary networks and, 255 compromise threats and, 313–314 determining placement, 119 RRAS (Routing and Remote Access Services), 56, 236, 293–294 RSAT (Remote Server Administration Tools), 286 RTSP (Real-Time Streaming Protocol Secure), 392 RTSPS (Real-Time Streaming Protocol Secure), 392 SMIME (Secure/Multipurpose Internet Mail Extensions), 455 SACL (system access control list), 180 SAM (Security Accounts Manager), 199 SAN (storage area network), 370, 373, 444 sandboxing, 369 SCEP protocol, 476 schema designing modification process, 97–98 upgrading, 98	RFC 4214, 50	routing tables, TLAs and, 43
RFC 4941, 36 RFCs (Requests for Comments), 3, 12 rights account certificates (RACs), 202 rights and permissions. See also privileges roles and, 174 security groups and, 173 stakeholders, 172–173 ring replication topology, 16 RIP (Routing Information Protocol), 294 RIS (Remote Installation Services), 283 RODC compatibility pack, 290, 313 RODC FAS (filtered attribute set), 289, 322 RODCs (read-only domain controllers) about, 12, 210, 289–290, 305–306, 322 additional information, 11 authentication process, 310–311 boundary networks and, 255 compromise threats and, 313–314 determining placement, 119 RRAS (Routing and Remote Access Services), 56, 236, 293–294 RSAT (Remote Server Administration Tools), 286 RTSP (Real-Time Streaming Protocol Secure), 392 RTSPS (Real-Time Streaming Protocol Secure), 392 SMIME (Secure/Multipurpose Internet Mail Extensions), 455 SACL (system access control list), 180 SAM (Security Accounts Manager), 199 SAN (storage area network), 370, 373, 444 sandboxing, 369 SCEP protocol, 476 schema designing modification process, 97–98 upgrading, 98	RFC 4380, 50	RPC (remote procedure call), 478
rights account certificates (RACs), 202 rights and permissions. See also privileges roles and, 174 security groups and, 173 stakeholders, 172–173 ring replication topology, 16 RIP (Routing Information Protocol), 294 RIS (Remote Installation Services), 283 RODC compatibility pack, 290, 313 RODC FAS (filtered attribute set), 289, 322 RODCs (read-only domain controllers) about, 12, 210, 289–290, 305–306, 322 additional information, 11 authentication process, 310–311 boundary networks and, 255 compromise threats and, 313–314 determining placement, 119 293–294 RSAT (Remote Server Administration Tools), 286 RTSP (Real-Time Streaming Protocol Secure), 392 RTSPS (Real-Time Streaming Protocol Secure), 392 RTSPS (Real-Time Streaming Protocol Secure), 392 SMIME (Secure/Multipurpose Internet Mail Extensions), 455 SACL (system access control list), 180 SAM (Security Accounts Manager), 199 SAN (storage area network), 370, 373, 444 sandboxing, 369 SCEP protocol, 476 schema designing modification process, 97–98 upgrading, 98	RFC 4941, 36	·
rights and permissions. See also privileges roles and, 174 security groups and, 173 stakeholders, 172–173 ring replication topology, 16 RIP (Routing Information Protocol), 294 RIS (Remote Installation Services), 283 RODC compatibility pack, 290, 313 RODC FAS (filtered attribute set), 289, 322 RODCs (read-only domain controllers) about, 12, 210, 289–290, 305–306, 322 additional information, 11 authentication process, 310–311 boundary networks and, 255 compromise threats and, 313–314 determining placement, 119 RTSP (Real-Time Streaming Protocol), 392 RTSPS (Real-Time Streaming Protocol) secure), 392 S/MIME (Secure/Multipurpose Internet Mail Extensions), 455 SACL (system access control list), 180 SAM (Security Accounts Manager), 199 SAN (storage area network), 370, 373, 444 sandboxing, 369 SCEP protocol, 476 schema designing modification process, 97–98 upgrading, 98	RFCs (Requests for Comments), 3, 12	_
rights and permissions. See also privileges roles and, 174 security groups and, 173 stakeholders, 172–173 ring replication topology, 16 RIP (Routing Information Protocol), 294 RIS (Remote Installation Services), 283 RODC compatibility pack, 290, 313 RODC FAS (filtered attribute set), 289, 322 RODCs (read-only domain controllers) about, 12, 210, 289–290, 305–306, 322 additional information, 11 authentication process, 310–311 boundary networks and, 255 compromise threats and, 313–314 determining placement, 119 RTSP (Real-Time Streaming Protocol), 392 RTSPS (Real-Time Streaming Protocol) secure), 392 S/MIME (Secure/Multipurpose Internet Mail Extensions), 455 SACL (system access control list), 180 SAM (Security Accounts Manager), 199 SAN (storage area network), 370, 373, 444 sandboxing, 369 SCEP protocol, 476 schema designing modification process, 97–98 upgrading, 98	rights account certificates (RACs), 202	RSAT (Remote Server Administration Tools), 286
roles and, 174 security groups and, 173 stakeholders, 172–173 ring replication topology, 16 RIP (Routing Information Protocol), 294 RIS (Remote Installation Services), 283 RODC compatibility pack, 290, 313 RODC FAS (filtered attribute set), 289, 322 RODCs (read-only domain controllers) about, 12, 210, 289–290, 305–306, 322 additional information, 11 authentication process, 310–311 boundary networks and, 255 compromise threats and, 313–314 determining placement, 119 RTSPS (Real-Time Streaming Protocol Secure), 392 SMIME (Secure/Multipurpose Internet Mail Extensions), 455 SACL (system access control list), 180 SAM (Security Accounts Manager), 199 SAN (storage area network), 370, 373, 444 sandboxing, 369 SCEP protocol, 476 schema designing modification process, 97–98 upgrading, 98	-	
stakeholders, 172–173 ring replication topology, 16 RIP (Routing Information Protocol), 294 RIS (Remote Installation Services), 283 RODC compatibility pack, 290, 313 RODC FAS (filtered attribute set), 289, 322 RODCs (read-only domain controllers) about, 12, 210, 289–290, 305–306, 322 additional information, 11 authentication process, 310–311 boundary networks and, 255 compromise threats and, 313–314 determining placement, 119 S/MIME (Secure/Multipurpose Internet Mail Extensions), 455 SACL (system access control list), 180 SAM (Security Accounts Manager), 199 SAN (storage area network), 370, 373, 444 sandboxing, 369 SCEP protocol, 476 schema designing modification process, 97–98 upgrading, 98	roles and, 174	RTSPS (Real-Time Streaming Protocol Secure), 392
S RIP (Routing Information Protocol), 294 RIS (Remote Installation Services), 283 RODC compatibility pack, 290, 313 RODC FAS (filtered attribute set), 289, 322 RODCs (read-only domain controllers) about, 12, 210, 289–290, 305–306, 322 additional information, 11 authentication process, 310–311 boundary networks and, 255 compromise threats and, 313–314 determining placement, 119 S/MIME (Secure/Multipurpose Internet Mail Extensions), 455 SACL (system access control list), 180 SAM (Security Accounts Manager), 199 SAN (storage area network), 370, 373, 444 sandboxing, 369 SCEP protocol, 476 schema designing modification process, 97–98 upgrading, 98	security groups and, 173	
RIP (Routing Information Protocol), 294 RIS (Remote Installation Services), 283 RODC compatibility pack, 290, 313 RODC FAS (filtered attribute set), 289, 322 RODCs (read-only domain controllers) about, 12, 210, 289–290, 305–306, 322 additional information, 11 authentication process, 310–311 boundary networks and, 255 compromise threats and, 313–314 determining placement, 119 S/MIME (Secure/Multipurpose Internet Mail Extensions), 455 SACL (system access control list), 180 SAM (Security Accounts Manager), 199 SAN (storage area network), 370, 373, 444 sandboxing, 369 SCEP protocol, 476 schema designing modification process, 97–98 upgrading, 98		
RIP (Routing Information Protocol), 294 RIS (Remote Installation Services), 283 RODC compatibility pack, 290, 313 RODC FAS (filtered attribute set), 289, 322 RODCs (read-only domain controllers) about, 12, 210, 289–290, 305–306, 322 additional information, 11 authentication process, 310–311 boundary networks and, 255 compromise threats and, 313–314 determining placement, 119 S/MIME (Secure/Multipurpose Internet Mail Extensions), 455 SACL (system access control list), 180 SAM (Security Accounts Manager), 199 SAN (storage area network), 370, 373, 444 sandboxing, 369 SCEP protocol, 476 schema designing modification process, 97–98 upgrading, 98	ring replication topology, 16	c
RODC compatibility pack, 290, 313 RODC FAS (filtered attribute set), 289, 322 RODCs (read-only domain controllers) about, 12, 210, 289–290, 305–306, 322 additional information, 11 authentication process, 310–311 boundary networks and, 255 compromise threats and, 313–314 determining placement, 119 ACCL (system access control list), 180 SAM (Security Accounts Manager), 199 SAN (storage area network), 370, 373, 444 sandboxing, 369 SCEP protocol, 476 schema designing modification process, 97–98 upgrading, 98	RIP (Routing Information Protocol), 294	3
RODC compatibility pack, 290, 313 RODC FAS (filtered attribute set), 289, 322 RODCs (read-only domain controllers) about, 12, 210, 289–290, 305–306, 322 additional information, 11 authentication process, 310–311 boundary networks and, 255 compromise threats and, 313–314 determining placement, 119 455 SACL (system access control list), 180 SAM (Security Accounts Manager), 199 SAN (storage area network), 370, 373, 444 sandboxing, 369 SCEP protocol, 476 schema designing modification process, 97–98 upgrading, 98	RIS (Remote Installation Services), 283	S/MIME (Secure/Multipurpose Internet Mail Extensions).
RODC FAS (filtered attribute set), 289, 322 RODCs (read-only domain controllers) about, 12, 210, 289–290, 305–306, 322 additional information, 11 authentication process, 310–311 boundary networks and, 255 compromise threats and, 313–314 determining placement, 119 SACL (system access control list), 180 SAM (Security Accounts Manager), 199 SAN (storage area network), 370, 373, 444 sandboxing, 369 SCEP protocol, 476 schema designing modification process, 97–98 upgrading, 98	RODC compatibility pack, 290, 313	
RODCs (read-only domain controllers) about, 12, 210, 289–290, 305–306, 322 additional information, 11 authentication process, 310–311 boundary networks and, 255 compromise threats and, 313–314 determining placement, 119 SAM (Security Accounts Manager), 199 SAN (storage area network), 370, 373, 444 sandboxing, 369 SCEP protocol, 476 schema designing modification process, 97–98 upgrading, 98	RODC FAS (filtered attribute set), 289, 322	
about, 12, 210, 289–290, 305–306, 322 additional information, 11 authentication process, 310–311 boundary networks and, 255 compromise threats and, 313–314 determining placement, 119 SAN (storage area network), 370, 373, 444 sandboxing, 369 SCEP protocol, 476 schema designing modification process, 97–98 upgrading, 98	RODCs (read-only domain controllers)	
additional information, 11 sandboxing, 369 authentication process, 310–311 SCEP protocol, 476 boundary networks and, 255 schema compromise threats and, 313–314 determining placement, 119 designing modification process, 97–98 upgrading, 98	about, 12, 210, 289-290, 305-306, 322	
authentication process, 310–311 boundary networks and, 255 compromise threats and, 313–314 determining placement, 119 SCEP protocol, 476 schema designing modification process, 97–98 upgrading, 98		
boundary networks and, 255 schema compromise threats and, 313–314 designing modification process, 97–98 determining placement, 119 upgrading, 98		
compromise threats and, 313–314 designing modification process, 97–98 determining placement, 119 upgrading, 98	boundary networks and, 255	·
determining placement, 119 upgrading, 98		
disadvantages, 306 Schema Admins group, 141, 174, 201	disadvantages, 306	Schema Admins group, 141, 174, 201
DNS Server role, 11 screened subnets, 234, 238, 303		<u> </u>

SCSI (Small Computer System Interface)

SCVMM (System Center Virtual Machine Manager) additional information, 386 deploying virtual machines, 376 deployment components, 383–385 in branch offices, 385 planning for server consolidation, 382–383 portability support, 369 security Group Administrators, 175 security groups, 173, 201 security proups, 174, 201 security proups, 175, 175, 175, 175, 175,	SCSI (Small Computer System Interface), 370	RODCs and, 290
deploying virtual machines, 376 deployment components, 383–385 in branch offices, 385 planning for server consolidation, 382–383 planning for server consolidation, 382–385 SCVMM Administrator console, 385 SCVMM database, 384 SCVMM database, 384 SCVMM self-service portal, 385 SCVMM servers, 384 SCVMM servers, 384 Scwmd tool, 520–521 sealing process, 488 secondary sites, 504 secondary sites, 504 secondary sites, 504 secondary sites, 504 secure networks, 251, 255–257 Secure Sockets Layer. See SSL (Secure Sockets Layer) Secure Rockets Tunneling Protocol (SSTP), 228, 239, 297 Secure/Multipurpose Internet Mail Extensions (S/MIME), 455 Security Configuration Mizard, 235, 518–519 security Configuration Wizard, 235, 518–519 security considerations AD DS objects, 181 authentication protocols, 232 BitLocker, 423–425 branch offices, 288, 302–318 case scenarios, 448–49 certificates and, 457–458 data confidentiality, 296–297 data in storage, 316–317 DNS Cache Locking, 13 DNSSEC, 12 IPSec support, 12, 42 NAP support, 318 network leave went leave with layer and support, 324, 255 service or Poerators group, 174, 201 service autonomy, 80, 84 recrificate considerations, 746 Service or or analysis or or Network Vizard, 229 FNE-capport, 112, 42 NAP support, 318 network-level, 42 perimeter networks, 219–223 shadow groups, 201, 210 sharing data. See data sharing	SCVMM (System Center Virtual Machine Manager)	Server Core, 285
deployment components, 383–385 in branch offices, 385 planning for server consolidation, 382–383 portability support, 369 SCVMM Administrator console, 385 SCVMM Administrator console, 385 SCVMM Administrator console, 385 SCVMM database, 384 SCVMM database, 384 SCVMM server, 385 SCVMM server, 385 SCVMM servers, 385 SCVMM servers, 384 Sewerd tool, 520–521 Security Policy Administrators, 174 Sewerd tool, 520–521 Second-level Address Translation (SLAT), 346 Second Level Address Translation (SLAT), 346 Secure devorks, 251, 255–257 Secure Sockets Layer, Ses SU. (Secure Sockets Layer) Secure Sockets Layer, Ses SU. (Secure Sockets Layer) Secure Sockets Layer, Ses SU. (Secure Sockets Layer) Security Accounts Manager (SAM), 199 Security Accounts Manager (SAM), 199 Security Configuration Wizard, 235, 518–519 Security Configuration Protocols, 232 BitLocker, 423–425 Branch offices, 288, 302–318 Case scenarios, 448–449 Certificates and, 457–458 Case scenarios, 448–449 Certificates and, 457–458 Cate of Contain Cate Security Considerations Cate Security Considerations Cate Security Consolidation Cate Security Consolid	additional information, 386	stakeholders and, 173
in branch offices, 385 planning for server consolidation, 382–383 portability support, 369 SCVMM Administrator console, 385 SCVMM agents, 384 SCVMM agents, 384 SCVMM self-service portal, 385 SCVMM self-service portal, 385 SCVMM servers, 384 SCWM dolo, 520–521 sealing process, 488 Secondary sites, 504 secondary sites, 504 secure dynamic updates, 5, 23 secure networks, 251, 255–257 Secure Sockets Layer. See SSL (Secure Sockets Layer) Secure Sockets Tunneling Protocol (SSTP), 228, 239, 297 Secure Sockets Tunneling Protocol (SSTP), 228, 239, 297 Security Accounts Manager (SAM), 199 security Configuration and Analysis Tool, 520 Security Configuration Wizard, 235, 518–519 Security Configuration Wizard, 235, 518–519 server isolation, 267–270 Seture Sockets, 488 Seturity considerations AD DS objects, 181 authentication protocols, 232 BitLocker, 423–425 branch offices, 288, 302–318 case scenarios, 448–449 certificates and, 457–458 data confidentiality, 296–297 data in storage, 316–317 DNS Cache Locking, 13 DNSSEC, 12 domain design requirements, 85–86 EFS, 426–427 Forefront TMG Server, 220–222 IPsec support, 12, 42 NAP support, 318 network-level, 42 perimeter networks, 219–223 Separation of Samples and Samples and Samples, 254, 258 shadow groups, 201, 210 sharing data. See data sharing	deploying virtual machines, 376	TLS support, 344–345
in branch offices, 385 planning for server consolidation, 382–383 portability support, 369 SCVMM Administrator console, 385 SCVMM agents, 384 SCVMM agents, 384 SCVMM self-service portal, 385 SCVMM self-service portal, 385 SCVMM servers, 384 SCWM dolo, 520–521 sealing process, 488 Secondary sites, 504 secondary sites, 504 secure dynamic updates, 5, 23 secure networks, 251, 255–257 Secure Sockets Layer. See SSL (Secure Sockets Layer) Secure Sockets Tunneling Protocol (SSTP), 228, 239, 297 Secure Sockets Tunneling Protocol (SSTP), 228, 239, 297 Security Accounts Manager (SAM), 199 security Configuration and Analysis Tool, 520 Security Configuration Wizard, 235, 518–519 Security Configuration Wizard, 235, 518–519 server isolation, 267–270 Seture Sockets, 488 Seturity considerations AD DS objects, 181 authentication protocols, 232 BitLocker, 423–425 branch offices, 288, 302–318 case scenarios, 448–449 certificates and, 457–458 data confidentiality, 296–297 data in storage, 316–317 DNS Cache Locking, 13 DNSSEC, 12 domain design requirements, 85–86 EFS, 426–427 Forefront TMG Server, 220–222 IPsec support, 12, 42 NAP support, 318 network-level, 42 perimeter networks, 219–223 Separation of Samples and Samples and Samples, 254, 258 shadow groups, 201, 210 sharing data. See data sharing	· · · ·	Security event log, 181
planning for server consolidation, 382–383 portability support, 369 security groups, 173, 201 security policy SCVMM Administrator console, 385 SCVMM agents, 384 SCVMM database, 384 SCVMM self-service portal, 385 Scvarity policy administrators, 174 security zones boundary networks, 251, 255 security zones boundary networks, 251, 255 security consolidation (SLAT), 346 server consolidation case scenarios, 400 planning for, 381 SCVMM support, 381 Server ScVMM support, 381 Server ScVMM support, 381 Server ScVMM support, 381 Server Migration Toolkit, 381 Server Hydround server higration Toolkit, 381 Server Operators group, 174, 201 Server Operators group, 174, 201 server-side targeting, 498 Service autonomy, 80, 84 service solation on Network Wizard, 229 NAP support, 318 network-level,		Security Group Administrators, 175
portability support, 369 SCVMM Administrator console, 385 SCVMM Administrator console, 385 SCVMM database, 384 SCVMM database, 384 SCVMM self-service portal, 385 SCVMM self-service portal, 385 SCVMM self-service portal, 385 SCVMM self-service portal, 385 SCVMM servers, 384 Security Policy Administrators, 174 Secure Notice and Policy Policy Administrators, 174 Secure Notice and Policy Policy Administrators, 174 Secure Revorts, 251, 255 Secure networks, 251, 255 Secure networks, 251, 255 Secure networks, 251, 255 Secure networks, 251, 255 Secure Policy Administrators, 174 Server Consolidation Server Consolidation Server Migration Toolkit, 381 Server Core about, 284–286, 322 domain controllers and, 290 Hyper-V and, 370 Server for INI, 154–155, 161 Server Operators group, 174, 201 Server for INIS, 154–155, 161 Server Operators group, 174, 201 Server Server Administratory Server Administratory Server Administratory Server Administratory Server Administratory Server Administratory Server For INIS, 154–155, 161 Server Core about, 284–286, 322 domain controllers and, 290 Hyper-V and, 370 Server for INIS, 154–155, 161 Server Induce Administratory Server For INIS, 154–155, 161 Server Policy Administratory Server Fo	planning for server consolidation, 382–383	
SCVMM Administrator console, 385 SCVMM agents, 384 SCVMM dibrary server, 385 SCVMM self-service portal, 385 SCVMM self-service portal, 385 SCVMM self-service portal, 385 SCVMM servers, 384 Scvmd tool, 520–521 sealing process, 488 secondary sites, 504 secondry sites, 504 secondry zone, 71 Second-Level Address Translation (SLAT), 346 secure dynamic updates, 5, 23 secure sockets Layer. See SSL (Secure Sockets Layer) Secure Sockets Tunneling Protocol (SSTP), 228, 239, 297 Secure/Multipurpose Internet Mail Extensions (S/MIME), 455 Security Accounts Manager (SAM), 199 security baselines, 518–521 Security Configuration and Analysis Tool, 520 Security Configuration Wizard, 235, 518–519 security considerations AD DS objects, 181 authentication protocols, 232 BitLocker, 423–425 branch offices, 288, 302–318 case scenarios, 448–449 certificates and, 457–458 data confidentiality, 296–297 data in storage, 316–317 DNS Cache Locking, 13 DNSSEC, 12 domain design requirements, 85–86 EFS, 426–427 Forefront TMG Server, 220–222 IPsec support, 12, 42 NAP support, 12, 42 NAP support, 318 network-level, 42 perimeter networks, 219–223 sharing data. See data sharing	·	
SCVMM database, 384 SCVMM self-service portal, 385 SCVMM servers, 384 Scwcmd tool, 520–521 sealing process, 488 secondary sites, 504 secondary sites, 504 secure dynamic updates, 5, 23 secure dynamic updates, 5, 23 secure Sockets Layer. See SSL (Secure Sockets Layer) Secure Sockets Tunneling Protocol (SSTP), 228, 239, 297 Security Accounts Manager (SAM), 199 security Configuration and Analysis Tool, 520 Security Configuration and Analysis Tool, 520 Security considerations AD DS objects, 181 authentication protocols, 232 BitLocker, 423–425 branch offices, 288, 302–318 case scenarios, 448–449 certificates and, 457–458 data confidentiality, 296–297 data in storage, 316–317 DNS Cache Locking, 13 DNSSEC, 12 domain design requirements, 85–86 EFS, 426–427 Forefront TMG Server, 220–222 IPsec support, 12, 42 NAP support, 318 network-level, 42 perimeter networks, 219–223 securing data. See data sharing practice exercises, 522 reviewing, 459 role-based, 521–525 security policy Administrators, 174 security cones boundary networks, 251, 255 security zones boundary networks, 251, 255 security cones boundary networks, 251, 255 restricted networks, 254–255 secure networks, 251, 255–256 server consolidation case scenarios, 440 perimeter networks, 251, 255 security considication case scenarios, 448 Scric anterwick, 251, 255 secure networks, 254, 255 secure networks, 251, 255 secure networks, 254, 255 secure networks, 251, 255 secure networks, 254, 255 secure networks, 254, 255 secure networks, 254, 255 secure networks, 251, 256 server core alout, 264 Server for NIs, 154–155, 161 server for NIs, 154–155, 161 server for NIs, 1	SCVMM Administrator console, 385	
SCVMM library server, 385 CVMM self-service portal, 385 SCVMM servers, 384 Security Policy Administrators, 174 Secural tool, 520–521 sealing process, 488 secondary sites, 504 secural process, 488 secondary sites, 504 secure Address Translation (SLAT), 346 secure dynamic updates, 5, 23 secure networks, 251, 255–256 secure networks, 251, 255–256 secure sockets Layer, 256, 255–257 Secure Sockets Layer, See SSL (Secure Sockets Layer) Secure Sockets Tunneling Protocol (SSTP), 228, 239, 297 Security Accounts Manager (SAM), 199 security baselines, 518–521 Security Configuration and Analysis Tool, 520 Security Configuration wilzard, 235, 518–519 security Configuration Wizard, 235, 518–519 security Configuration Wizard, 235, 518–519 security considerations AD DS objects, 181 suthentication protocols, 232 BitLocker, 423–425 branch offices, 288, 302–318 case scenarios, 448–449 certificates and, 457–458 data confidentiality, 296–297 data in storage, 316–317 DNS Cache Locking, 13 DNSSEC, 12 domain design requirements, 85–86 EFS, 426–427 Forefront TMG Server, 220–222 IPsec support, 12, 42 NAP support, 318 network-level, 42 perimeter networks, 219–223 Security Administrators, 174 security zones boundary networks, 251, 255 security zones boundary networks, 251, 255 restricted networks, 251, 252 restricted networks, 251, 252 restricted networks, 251, 252 restricted networks,	SCVMM agents, 384	case scenarios, 529
SCVMM self-service portal, 385 SCVMM servers, 384 Scwcmd tool, 520–521 sealing process, 488 secondary sites, 504 secondary zone, 71 second-Level Address Translation (SLAT), 346 secure dynamic updates, 5, 23 secure networks, 251, 255–256 Secure Sockets Layer, See SSL (Secure Sockets Layer) Secure Sockets Tunneling Protocol (SSTP), 228, 239, 297 Security Accounts Manager (SAM), 199 security Accounts Manager (SAM), 199 security Configuration and Analysis Tool, 520 Security Configuration Wizard, 235, 518–519 security considerations AD DS objects, 181 authentication protocols, 232 BitLocker, 423–425 branch offices, 288, 302–318 case scenarios, 448–449 certificates and, 457–458 data confidentiality, 296–297 data in storage, 316–317 DNS Cache Locking, 13 DNSSEC, 12 domain design requirements, 85–86 EFS, 426–427 Forefront TMG Server, 220–222 IPsec support, 12, 42 NAP support, 318 network-level, 42 perimeter networks, 251, 255–256 security Policy Administratiors, 174 security zones security zones boundary networks, 251, 255 security considerion seturitors, 251, 255 secure tworks, 251, 255–256 secure networks, 251, 255–256 secure networks, 251, 255–256 secure networks, 251, 255–256 secure networks, 251, 255–256 secure rosolidation case scenarios, 440 planning for, 381 SCVMM support, 382–385 Virtual Server Migration Toolkit, 381 Server Core about, 284–286, 322 domain controllers and, 290 Hyper-V and, 370 Server for NIS, 154–155, 161 server hardening, 304–305, 323, 518 server isolation, 267–270 Server for NIS, 154–155, 161 server hardening, 304–305, 323, 518 server isolation, 267–270 server isolation, 267–270 AD D Sobjects, 181 authentication protocols, 232 service administration Managers, 174 service administration Managers, 174 service isolation, 80, 84 service autonomy, 80, 84 service autonomy, 80, 84 service management about, 169–170, 210 additional information, 174 certificate considerations, 456 PKI-enabled services, 453–455, 488 recommended roles, 174 Services for Network File System, 155, 161 Session-Timeout RADIUS	SCVMM database, 384	practice exercises, 522
SCVMM self-service portal, 385 SCVMM servers, 384 Scwcmd tool, 520–521 sealing process, 488 secondary sites, 504 secondary zone, 71 second-Level Address Translation (SLAT), 346 secure dynamic updates, 5, 23 secure networks, 251, 255–256 Secure Sockets Layer, See SSL (Secure Sockets Layer) Secure Sockets Tunneling Protocol (SSTP), 228, 239, 297 Security Accounts Manager (SAM), 199 security Accounts Manager (SAM), 199 security Configuration and Analysis Tool, 520 Security Configuration Wizard, 235, 518–519 security considerations AD DS objects, 181 authentication protocols, 232 BitLocker, 423–425 branch offices, 288, 302–318 case scenarios, 448–449 certificates and, 457–458 data confidentiality, 296–297 data in storage, 316–317 DNS Cache Locking, 13 DNSSEC, 12 domain design requirements, 85–86 EFS, 426–427 Forefront TMG Server, 220–222 IPsec support, 12, 42 NAP support, 318 network-level, 42 perimeter networks, 251, 255–256 security Policy Administratiors, 174 security zones security zones boundary networks, 251, 255 security considerion seturitors, 251, 255 secure tworks, 251, 255–256 secure networks, 251, 255–256 secure networks, 251, 255–256 secure networks, 251, 255–256 secure networks, 251, 255–256 secure rosolidation case scenarios, 440 planning for, 381 SCVMM support, 382–385 Virtual Server Migration Toolkit, 381 Server Core about, 284–286, 322 domain controllers and, 290 Hyper-V and, 370 Server for NIS, 154–155, 161 server hardening, 304–305, 323, 518 server isolation, 267–270 Server for NIS, 154–155, 161 server hardening, 304–305, 323, 518 server isolation, 267–270 server isolation, 267–270 AD D Sobjects, 181 authentication protocols, 232 service administration Managers, 174 service administration Managers, 174 service isolation, 80, 84 service autonomy, 80, 84 service autonomy, 80, 84 service management about, 169–170, 210 additional information, 174 certificate considerations, 456 PKI-enabled services, 453–455, 488 recommended roles, 174 Services for Network File System, 155, 161 Session-Timeout RADIUS	SCVMM library server, 385	reviewing, 459
Security zones sealing process, 488 secondary sites, 504 secondary sites, 504 secondary sone, 71 Second-Level Address Translation (SLAT), 346 secure dynamic updates, 5, 23 secure networks, 251, 255–256 Secure Sockets Layer, 525, 255–257 Secure Sockets Layer, 5ee SSL (Secure Sockets Layer) Secure Sockets Innneling Protocol (SSTP), 228, 239, 297 Secure/Multipurpose Internet Mail Extensions (S/MIME), 455 Security Accounts Manager (SAM), 199 security baselines, 518–521 Security Configuration and Analysis Tool, 520 Security Configuration wizard, 235, 518–519 security Considerations AD DS objects, 181 authentication protocols, 232 BitLocker, 423–425 BitLocker, 423–425 branch offices, 288, 302–318 case scenarios, 448–449 certificates and, 457–458 data confidentiality, 296–297 data in storage, 316–317 DNS Cache Locking, 13 DNSSEC, 12 domain design requirements, 85–86 EFS, 426–427 Forefront TMG Server, 220–222 IPsec support, 12, 42 NAP support, 318 network-level, 42 perimeter networks, 219–223 security condary networks, 251, 255 security consolidation case scenarios, 488 service autonomy, 80, 84 service osoiderations, 456 PKI-enabled services, 453–455, 488 recommended roles, 174 Services for Network File System, 155, 161 S	· · · · · · · · · · · · · · · · · · ·	
Security zones sealing process, 488 secondary sites, 504 secondary sites, 504 secondary sone, 71 Second-Level Address Translation (SLAT), 346 secure dynamic updates, 5, 23 secure networks, 251, 255–256 Secure Sockets Layer, 525, 255–257 Secure Sockets Layer, 5ee SSL (Secure Sockets Layer) Secure Sockets Innneling Protocol (SSTP), 228, 239, 297 Secure/Multipurpose Internet Mail Extensions (S/MIME), 455 Security Accounts Manager (SAM), 199 security baselines, 518–521 Security Configuration and Analysis Tool, 520 Security Configuration wizard, 235, 518–519 security Considerations AD DS objects, 181 authentication protocols, 232 BitLocker, 423–425 BitLocker, 423–425 branch offices, 288, 302–318 case scenarios, 448–449 certificates and, 457–458 data confidentiality, 296–297 data in storage, 316–317 DNS Cache Locking, 13 DNSSEC, 12 domain design requirements, 85–86 EFS, 426–427 Forefront TMG Server, 220–222 IPsec support, 12, 42 NAP support, 318 network-level, 42 perimeter networks, 219–223 security condary networks, 251, 255 security consolidation case scenarios, 488 service autonomy, 80, 84 service osoiderations, 456 PKI-enabled services, 453–455, 488 recommended roles, 174 Services for Network File System, 155, 161 S	SCVMM servers, 384	Security Policy Administrators, 174
sealing process, 488 secondary sites, 504 second-level Address Translation (SLAT), 346 secure dynamic updates, 5, 23 secure networks, 251, 255–256 secure dynamic updates, 5, 23 secure networks, 251, 255–257 Secure Sockets Layer. See SSL (Secure Sockets Layer) Secure Sockets Tunneling Protocol (SSTP), 228, 239, 297 Secure/Multipurpose Internet Mail Extensions (S/MIME), 455 Security Accounts Manager (SAM), 199 security baselines, 518–521 Security Configuration and Analysis Tool, 520 Security Configuration Wizard, 235, 518–519 security considerations AD DS objects, 181 authentication protocols, 232 Bittlocker, 423–425 branch offices, 288, 302–318 case scenarios, 400 planning for, 381 ScVMM support, 382–385 Virtual Server Migration Toolkit, 381 Server Core about, 284–286, 322 domain controllers and, 290 Hyper-V and, 370 Server for NIS, 154–155, 161 server hardening, 304–305, 323, 518 server hardening, 304–305, 323, 518 server Operators group, 174, 201 server Operators group, 174, 201 server Operators group, 174, 201 server daministration Managers, 174 service autonomy, 80, 84 service autonomy, 80, 84 service isolation, 80, 84 service isolation, 80, 84 service isolation, 80, 84 service management about, 169–170, 210 additional information, 174 certificate considerations, 456 PKI-enabled services, 453–455, 488 recommended roles, 174 Services for Network File System, 155, 161 Services	Scwcmd tool, 520-521	
second-Level Address Translation (SLAT), 346 secure dynamic updates, 5, 23 secure networks, 251, 255–257 Secure Sockets Layer. See SSL (Secure Sockets Layer) Secure Sockets Layer. See SSL (Secure Sockets Layer) Secure Sockets Tunneling Protocol (SSTP), 228, 239, 297 Secure/Multipurpose Internet Mail Extensions (S/MIME), 455 Security Accounts Manager (SAM), 199 security baselines, 518–521 Security Configuration and Analysis Tool, 520 Security Configuration Wizard, 235, 518–519 security considerations AD DS objects, 181 authentication protocols, 232 BitLocker, 423–425 branch offices, 288, 302–318 case scenarios, 400 server Migration Toolkit, 381 Server Core about, 284–286, 322 domain controllers and, 290 Hyper-V and, 370 Server for NIS, 154–155, 161 Server Onfiguration Wizard, 235, 518–519 server hardening, 304–305, 323, 518 server isolation, 267–270 AD DS objects, 181 surhentication protocols, 232 BitLocker, 423–425 branch offices, 288, 302–318 case scenarios, 448–449 certificates and, 457–458 data confidentiality, 296–297 data in storage, 316–317 DNS Cache Locking, 13 DNSSEC, 12 domain design requirements, 85–86 EFS, 426–427 Forefront TMG Server, 220–222 IPsec support, 12, 42 NAP support, 318 network-level, 42 perimeter networks, 219–223 server sonsolidation server consolidation server case scenarios, 400 case scenarios, 400 domain controllers and, 290 domain controllers and, 290 Virtual Server Migration Toolkit, 381 Server Core about, 284–286, 322 domain controllers and, 290 Hyper-V and, 370 Server Core about, 284–286, 322 domain controllers and, 290 Hyper-V and, 370 Server Core about, 284–286, 322 domain controllers and, 290 Hyper-V and, 370 Server Core about, 284–286, 322 domain controllers and, 290 Server For NIS, 154–155, 161 Server Core about, 284–286, 322 domain controllers and, 290 Server For NIS, 154–155, 161 Server Core about, 284–286, 322 domain controllers and, 290 Server For NIS, 154–155, 161 Server Core about, 284–286, 322 domain controllers and, 290 Server For NIS, 154–155, 161 Server Core about,	sealing process, 488	
Second-Level Address Translation (SLAT), 346 secure dynamic updates, 5, 23 secure networks, 251, 255–257 Secure Sockets Layer. See SSL (Secure Sockets Layer) Secure Sockets Tunneling Protocol (SSTP), 228, 239, 297 Securely Multipurpose Internet Mail Extensions (S/MIME), 455 Security Accounts Manager (SAM), 199 security Accounts Manager (SAM), 199 security Configuration and Analysis Tool, 520 Security Configuration wizard, 235, 518–519 security Configuration wizard, 235, 518–519 security considerations AD DS objects, 181 authentication protocols, 232 BitLocker, 423–425 branch offices, 288, 302–318 case scenarios, 448–449 certificates and, 457–458 data confidentiality, 296–297 data in storage, 316–317 DNS Cache Locking, 13 DNSSEC, 12 domain design requirements, 85–86 EFS, 426–427 Forefront TMG Server, 220–222 IPsec support, 12, 42 NAP support, 318 network-level, 42 perimeter networks, 219–223 Serving domain data confidential server in Mean and serving data. See data sharing	- ·	
Second-Level Address Translation (SLAT), 346 secure dynamic updates, 5, 23 secure networks, 251, 255–257 Secure Sockets Layer. See SSL (Secure Sockets Layer) Secure Sockets Tunneling Protocol (SSTP), 228, 239, 297 Securely Multipurpose Internet Mail Extensions (S/MIME), 455 Security Accounts Manager (SAM), 199 security Accounts Manager (SAM), 199 security Configuration and Analysis Tool, 520 Security Configuration wizard, 235, 518–519 security Configuration wizard, 235, 518–519 security considerations AD DS objects, 181 authentication protocols, 232 BitLocker, 423–425 branch offices, 288, 302–318 case scenarios, 448–449 certificates and, 457–458 data confidentiality, 296–297 data in storage, 316–317 DNS Cache Locking, 13 DNSSEC, 12 domain design requirements, 85–86 EFS, 426–427 Forefront TMG Server, 220–222 IPsec support, 12, 42 NAP support, 318 network-level, 42 perimeter networks, 219–223 Serving domain data confidential server in Mean and serving data. See data sharing	secondary zone, 71	secure networks, 251, 255-256
secure dynamic updates, 5, 23 secure networks, 251, 255–257 Secure Sockets Layer. See SSL (Secure Sockets Layer) Secure Sockets Tunneling Protocol (SSTP), 228, 239, 297 Secure/Multipurpose Internet Mail Extensions (S/MIME), 455 Security Accounts Manager (SAM), 199 security baselines, 518–521 Security Configuration and Analysis Tool, 520 Security Configuration Wizard, 235, 518–519 security considerations AD DS objects, 181 authentication protocols, 232 BitLocker, 423–425 branch offices, 288, 302–318 case scenarios, 400 planning for, 381 SCVMM support, 382–385 Virtual Server Migration Toolkit, 381 Server Core about, 284–286, 322 domain controllers and, 290 Hyper-V and, 370 Server for NIS, 154–155, 161 server hardening, 304–305, 323, 518 server isolation, 267–270 Server Operators group, 174, 201 server-side targeting, 498 Service Administration Managers, 174 service isolation, 80, 84 service autonomy, 80, 84 service autonomy, 80, 84 service management data confidentiality, 296–297 data in storage, 316–317 DNS Cache Locking, 13 DNSSEC, 12 domain design requirements, 85–86 EFS, 426–427 Forefront TMG Server, 220–222 IPsec support, 12, 42 NAP support, 318 network-level, 42 perimeter networks, 219–223 sceurity corsiders and support, 382 service sockets Luayer Virtual Server Migration Toolkit, 381 SCVMM support, 382–385 Virtual Server Migration Toolkit, 381 SCVMM support, 382–385 Virtual Server Migration Toolkit, 381 Service Fore NIS, 154–155, 161 Server Operators group, 174, 201 server-Port NIS, 154–155, 161 Server Operators group, 174, 201 additional information, 174 certificate considerations, 456 PKI-enabled services, 453–455, 488 recommended roles, 174 Services for Network File System, 155, 161 Services for Network File		
secure networks, 251, 255–257 Secure Sockets Layer. See SSL (Secure Sockets Layer) Secure Sockets Tunneling Protocol (SSTP), 228, 239, 297 Secure/Multipurpose Internet Mail Extensions (S/MIME), 455 Security Accounts Manager (SAM), 199 security baselines, 518–521 Security Configuration and Analysis Tool, 520 Security Configuration Wizard, 235, 518–519 security considerations AD DS objects, 181 authentication protocols, 232 BitLocker, 423–425 branch offices, 288, 302–318 case scenarios, 448–449 certificates and, 457–458 data confidentiality, 296–297 data in storage, 316–317 DNS Cache Locking, 13 DNSSEC, 12 domain design requirements, 85–86 EFS, 426–427 Forefront TMG Server, 220–222 IPsec support, 12, 42 NAP support, 318 network-level, 42 perimeter networks, 219–223 planning for, 381 SCVMM support, 382–385 Virtual Server Migration Toolkit, 381 Scrver Core about, 284–286, 322 domain controllers and, 290 Hyper-V and, 370 Server for NIS, 154–155, 161 server for NIS, 154–155, 161 server hardening, 304–305, 323, 518 server for NIS, 154–155, 161 server for NIS, 154–155, 161 Server Operators group, 174, 201 server-side targeting, 498 Server domain controllers and, 290 Hyper-V and, 370 Server Operators group, 174, 201 server-side targeting, 498 Server for NIS, 154–155, 161 server for NIS, 154–155, 161 Server Operators group, 174, 201 server-side targeting, 498 Server domain controllers and, 290 Hyper-V and, 370 Server Operators group, 290, 210 sharing domain controllers and, 290 Hyper-V and, 370 Server Core about, 284–286, 322 domain controllers and, 290 Hyper-V and, 370 Server for NIS, 154–155, 161 Server Operators group, 290, 291 about, 284–286, 322 domain controllers and, 290 Hyper-V and, 370 Serv		case scenarios, 400
Secure Sockets Layer. See SSL (Secure Sockets Layer) Secure Sockets Tunneling Protocol (SSTP), 228, 239, 297 Secure Sockets Tunneling Protocol (SSTP), 228, 239, 297 Secure/Multipurpose Internet Mail Extensions (S/MIME), 455 Security Accounts Manager (SAM), 199 Security baselines, 518–521 Security Configuration and Analysis Tool, 520 Security Configuration Wizard, 235, 518–519 Security Configuration Wizard, 235, 518–519 Security considerations AD DS objects, 181 Server Operators group, 174, 201 Server Operators group, 174, 201 Server Operators group, 174, 201 Service Administration Managers, 174 Service autonomy, 80, 84 Service autonomy, 80, 84 Service isolation, 80, 84 Service isolation, 267–270 Adat in storage, 316–317 DNS Cache Locking, 13 DNSSEC, 12 domain design requirements, 85–86 EFS, 426–427 Forefront TMG Server, 220–222 IPsec support, 12, 42 NAP support, 318 network-level, 42 perimeter networks, 219–223 SCVMM support, 382–385 Virtual Server Migration Toolkit, 381 Server Core about, 284–286, 322 domain controllers and, 290 Hyper-V and, 370 Server for NIS, 154–155, 161 Server Pore for NIS, 154–155, 161 Server Operators group, 174, 201 server for NIS, 154–155, 161 Server Operators group, 174, 201 server for NIS, 154–155, 161 Server Operators group, 174, 201 server for NIS, 154–155, 161 Server Operators group, 174, 201 server for NIS, 154–155, 161 Service autonomy, 80, 84 service autonomy, 80, 84 service autonomy, 80, 84 service isolation, 80, 84 service isolation, 80, 84 service isolation, 80, 84 service management about, 169–170, 210 additional information, 174 certificate considerations, 456 PKI-enabled services, 453–455, 488 recommended roles, 174 EFS, 426–427 Services for Network File System, 155, 161 Servi		planning for, 381
Secure Sockets Tunneling Protocol (SSTP), 228, 239, 297 Secure/Multipurpose Internet Mail Extensions (S/MIME), 455 Security Accounts Manager (SAM), 199 security Description and Analysis Tool, 520 Security Configuration and Analysis Tool, 520 Security Configuration Wizard, 235, 518–519 security Considerations AD DS objects, 181 authentication protocols, 232 BitLocker, 423–425 branch offices, 288, 302–318 case scenarios, 448–449 certificates and, 457–458 data confidentiality, 296–297 data in storage, 316–317 DNS Cache Locking, 13 DNSSEC, 12 domain design requirements, 85–86 EFS, 426–427 Forefront TMG Server, 220–222 IPsec support, 12, 42 NAP support, 318 network-level, 42 perimeter networks, 219–223 Virtual Server Migration Toolkit, 381 Server Core about, 284–286, 322 domain controllers and, 290 Hyper-V and, 370 Server for NIS, 154–155, 161 Server hardening, 304–305, 323, 518 server hardening, 304–305, 323, 518 server pardening, 304–305, 323, 518 server pardening, 304–305, 323, 518 server pardening, 304–305, 323, 518 server bardening, 304–305, 323, 518 server pardening, 304–305, 323, 518 server pardening, 304–305, 323, 518 server pardening, 304–305, 323, 518 server hardening, 304–305, 323, 518 server bardening, 304–305, 323, 518 server bardening, 304–305, 323, 518 server pardening, 304–305, 323, 518 server bardening, 304–305, 323, 518 server hardening, 304–305, 323, 518 server hardening, 304–305, 323, 518 server bardening,	Secure Sockets Layer. See SSL (Secure Sockets Layer)	
Secure/Multipurpose Internet Mail Extensions (S/MIME), 455 Security Accounts Manager (SAM), 199 security baselines, 518–521 Security Configuration and Analysis Tool, 520 Security Configuration Wizard, 235, 518–519 security Configuration Wizard, 235, 518–519 security Considerations AD DS objects, 181 authentication protocols, 232 BitLocker, 423–425 BitLocker, 423–425 branch offices, 288, 302–318 case scenarios, 448–449 certificates and, 457–458 data confidentiality, 296–297 data in storage, 316–317 DNS Cache Locking, 13 DNSSEC, 12 domain controllers and, 290 Hyper-V and, 370 Server Operators Server hardening, 304–305, 323, 518 server isolation, 267–270 Server Operators group, 174, 201 server-side targeting, 498 Service Administration Managers, 174 service autonomy, 80, 84 service autonomy, 80, 84 service isolation, 80, 84 service isolation, 80, 84 certificates and, 457–458 data confidentiality, 296–297 data in storage, 316–317 DNS Cache Locking, 13 DNSSEC, 12 domain certificate considerations, 456 PKI-enabled services, 453–455, 488 recommended roles, 174 EFS, 426–427 Services for Network File System, 155, 161 Session-Timeout RADIUS attribute, 263 IPsec support, 12, 42 Set Up a New Connection or Network Wizard, 229 NAP support, 318 SHA (System Health Agent), 254, 258 network-level, 42 perimeter networks, 219–223 sharing data. See data sharing		Virtual Server Migration Toolkit, 381
Security Accounts Manager (SAM), 199 security baselines, 518–521 Security Configuration and Analysis Tool, 520 Security Configuration Wizard, 235, 518–519 security Configuration Wizard, 235, 518–519 security Considerations AD DS objects, 181 authentication protocols, 232 BitLocker, 423–425 branch offices, 288, 302–318 case scenarios, 448–449 certificates and, 457–458 data confidentiality, 296–297 data in storage, 316–317 DNS Cache Locking, 13 DNSSEC, 12 domain design requirements, 85–86 EFS, 426–427 Forefront TMG Server, 220–222 IPSec support, 12, 42 NAP support, 318 network-level, 42 perimeter networks, 219–223 about, 284–286, 322 domain controllers and, 290 Hyper-V and, 370 Server for NIS, 154–155, 161 Server Poly Intervention, 304–305, 323, 518 server hardening, 304–305, 323, 518 server hardening, 304–305, 323, 518 server hardening, 304–305, 323, 518 server pardening, 304–305, 323, 518 server hardening, 304–305, 323, 518 server hardening, 304–305, 323, 518 server pardening, 304–305, 323, 518 server hardening, 304–305, 324, 518 server hardening, 304–305, 324, 518 server hardening, 304–305, 324, 518 server hardening, 304–305, 324 server hardening, 304–305, 324, 518 server hardening, 304–305, 324 server hardening, 304–305, 324, 518 server hardening, 304–305, 324 server side argening, 498 service darien, 304 service darien, 305 security and service ha	•	
security baselines, 518–521 Security Configuration and Analysis Tool, 520 Server for NIS, 154–155, 161 Security Configuration Wizard, 235, 518–519 Security considerations AD DS objects, 181 Server Operators group, 174, 201 Service Administration Managers, 174 Service Administration Managers, 174 Service autonomy, 80, 84 Case scenarios, 448–449 Service isolation, 80, 84 Certificates and, 457–458 data confidentiality, 296–297 data in storage, 316–317 DNS Cache Locking, 13 DNSSEC, 12 Gomain design requirements, 85–86 EFS, 426–427 Forefront TMG Server, 220–222 NAP support, 318 New York Desired Analysis Tool, 520 Server for NIS, 154–155, 161 Server operators group, 174, 201 Service Administration Managers, 174 Service autonomy, 80, 84 service isolation, 80, 84 service isolation, 80, 84 service management about, 169–170, 210 additional information, 174 Certificate considerations, 456 PKI-enabled services, 453–455, 488 recommended roles, 174 Services for Network File System, 155, 161 Session-Timeout RADIUS attribute, 263 IPsec support, 12, 42 Set Up a New Connection or Network Wizard, 229 NAP support, 318 NAP support, 318 SHA (System Health Agent), 254, 258 shadow groups, 201, 210 sharing data. See data sharing		about, 284–286, 322
Security Configuration and Analysis Tool, 520 Security Configuration Wizard, 235, 518–519 security considerations AD DS objects, 181 setver Operators group, 174, 201 authentication protocols, 232 BitLocker, 423–425 BitLocker, 423–425 Service Administration Managers, 174 branch offices, 288, 302–318 case scenarios, 448–449 service autonomy, 80, 84 certificates and, 457–458 data confidentiality, 296–297 data in storage, 316–317 DNS Cache Locking, 13 DNSSEC, 12 domain design requirements, 85–86 EFS, 426–427 Forefront TMG Server, 220–222 NAP support, 318 network-level, 42 perimeter networks, 219–223 Service for NIS, 154–155, 161 Server for NIS, 154–155, 161 Server for NIS, 154–155, 161 Server hardening, 304–305, 323, 518 server hardening, 304–305, 323, 518 server isolation, 267–270 Service Administration Managers, 174 service autonomy, 80, 84 service isolation, 80, 84 service isolation, 80, 84 service consideration, 174 certificate considerations, 456 PKI-enabled services, 453–455, 488 recommended roles, 174 EFS, 426–427 Services for Network File System, 155, 161 Session-Timeout RADIUS attribute, 263 IPsec support, 12, 42 Set Up a New Connection or Network Wizard, 229 NAP support, 318 network-level, 42 perimeter networks, 219–223 sharing data. See data sharing	Security Accounts Manager (SAM), 199	
Security Configuration and Analysis Tool, 520 Security Configuration Wizard, 235, 518–519 security considerations AD DS objects, 181 setver Operators group, 174, 201 authentication protocols, 232 BitLocker, 423–425 BitLocker, 423–425 Service Administration Managers, 174 branch offices, 288, 302–318 case scenarios, 448–449 service autonomy, 80, 84 certificates and, 457–458 data confidentiality, 296–297 data in storage, 316–317 DNS Cache Locking, 13 DNSSEC, 12 domain design requirements, 85–86 EFS, 426–427 Forefront TMG Server, 220–222 NAP support, 318 network-level, 42 perimeter networks, 219–223 Service for NIS, 154–155, 161 Server for NIS, 154–155, 161 Server for NIS, 154–155, 161 Server hardening, 304–305, 323, 518 server hardening, 304–305, 323, 518 server isolation, 267–270 Service Administration Managers, 174 service autonomy, 80, 84 service isolation, 80, 84 service isolation, 80, 84 service consideration, 174 certificate considerations, 456 PKI-enabled services, 453–455, 488 recommended roles, 174 EFS, 426–427 Services for Network File System, 155, 161 Session-Timeout RADIUS attribute, 263 IPsec support, 12, 42 Set Up a New Connection or Network Wizard, 229 NAP support, 318 network-level, 42 perimeter networks, 219–223 sharing data. See data sharing	security baselines, 518–521	Hyper-V and, 370
Security Configuration Wizard, 235, 518–519 security considerations AD DS objects, 181 server Operators group, 174, 201 authentication protocols, 232 BitLocker, 423–425 BitLocker, 423–425 Service Administration Managers, 174 branch offices, 288, 302–318 case scenarios, 448–449 service autonomy, 80, 84 certificates and, 457–458 data confidentiality, 296–297 data in storage, 316–317 DNS Cache Locking, 13 DNSSEC, 12 domain design requirements, 85–86 EFS, 426–427 Forefront TMG Server, 220–222 NAP support, 318 network-level, 42 perimeter networks, 219–223 server hardening, 304–305, 323, 518 service isolation, 267–270 service autonomy, 80, 84 service autonomy, 80, 84 service autonomy, 80, 84 service isolation, 80, 84 service management about, 169–170, 210 additional information, 174 certificate considerations, 456 PKI-enabled services, 453–455, 488 recommended roles, 174 Services for Network File System, 155, 161 Session-Timeout RADIUS attribute, 263 Sest Up a New Connection or Network Wizard, 229 SHA (System Health Agent), 254, 258 network-level, 42 perimeter networks, 219–223 sharing data. See data sharing		Server for NIS, 154–155, 161
security considerations AD DS objects, 181 authentication protocols, 232 BitLocker, 423–425 branch offices, 288, 302–318 case scenarios, 448–449 certificates and, 457–458 data confidentiality, 296–297 data in storage, 316–317 DNS Cache Locking, 13 DNSSEC, 12 domain design requirements, 85–86 EFS, 426–427 Forefront TMG Server, 220–222 IPsec support, 12, 42 NAP support, 318 network-level, 42 perimeter networks, 219–223 server isolation, 267–270 Service Administration Managers, 174 service autonomy, 80, 84 service isolation, 80, 84 service isolation, 80, 84 service management about, 169–170, 210 additional information, 174 certificate considerations, 456 PKI-enabled services, 453–455, 488 recommended roles, 174 Services for Network File System, 155, 161 Session-Timeout RADIUS attribute, 263 SHA (System Health Agent), 254, 258 shadow groups, 201, 210 sharing data. See data sharing		server hardening, 304–305, 323, 518
AD DS objects, 181 authentication protocols, 232 BitLocker, 423–425 branch offices, 288, 302–318 case scenarios, 448–449 certificates and, 457–458 data confidentiality, 296–297 data in storage, 316–317 DNS Cache Locking, 13 DNSSEC, 12 domain design requirements, 85–86 EFS, 426–427 Forefront TMG Server, 220–222 IPsec support, 12, 42 NAP support, 318 network-level, 42 perimeter networks, 219–223 BitLocker, 498 Service Administration Managers, 174 service autonomy, 80, 84 service autonomy, 80, 84 service autonomy, 80, 84 service autonomy, 80, 84 service isolation, 80, 84 service management about, 169–170, 210 additional information, 174 certificate considerations, 456 PKI-enabled services, 453–455, 488 recommended roles, 174 Services for Network File System, 155, 161 Session-Timeout RADIUS attribute, 263 Set Up a New Connection or Network Wizard, 229 Sharing data. See data sharing	security considerations	_
authentication protocols, 232 BitLocker, 423–425 Branch offices, 288, 302–318 case scenarios, 448–449 certificates and, 457–458 data confidentiality, 296–297 data in storage, 316–317 DNS Cache Locking, 13 DNSSEC, 12 domain design requirements, 85–86 EFS, 426–427 Forefront TMG Server, 220–222 IPsec support, 12, 42 NAP support, 318 network-level, 42 perimeter networks, 219–223 service Administration Managers, 174 service autonomy, 80, 84 service isolation, 80, 84 service management about, 169–170, 210 additional information, 174 certificate considerations, 456 PKI-enabled services, 453–455, 488 recommended roles, 174 Services for Network File System, 155, 161 Session-Timeout RADIUS attribute, 263 Set Up a New Connection or Network Wizard, 229 Sharing data. See data sharing		Server Operators group, 174, 201
BitLocker, 423–425 branch offices, 288, 302–318 case scenarios, 448–449 certificates and, 457–458 data confidentiality, 296–297 data in storage, 316–317 DNS Cache Locking, 13 DNSSEC, 12 domain design requirements, 85–86 EFS, 426–427 Forefront TMG Server, 220–222 IPsec support, 12, 42 NAP support, 318 network-level, 42 perimeter networks, 219–223 Service Administration Managers, 174 service autonomy, 80, 84 service isolation, 80, 84 service management about, 169–170, 210 additional information, 174 certificate considerations, 456 PKI-enabled services, 453–455, 488 recommended roles, 174 Services for Network File System, 155, 161 Session-Timeout RADIUS attribute, 263 Set Up a New Connection or Network Wizard, 229 Sharing data. See data sharing		_ · · · · · · · · · · · · · · · · · · ·
branch offices, 288, 302–318 case scenarios, 448–449 certificates and, 457–458 data confidentiality, 296–297 data in storage, 316–317 DNS Cache Locking, 13 DNSSEC, 12 domain design requirements, 85–86 EFS, 426–427 Forefront TMG Server, 220–222 IPsec support, 12, 42 NAP support, 318 network-level, 42 perimeter networks, 219–223 service autonomy, 80, 84 service isolation, 80, 84 service isolation, 80, 84 service management about, 169–170, 210 additional information, 174 certificate considerations, 456 PKI-enabled services, 453–455, 488 recommended roles, 174 Services for Network File System, 155, 161 Session-Timeout RADIUS attribute, 263 Set Up a New Connection or Network Wizard, 229 SHA (System Health Agent), 254, 258 shadow groups, 201, 210 sharing data. See data sharing	·	
certificates and, 457–458 data confidentiality, 296–297 data in storage, 316–317 DNS Cache Locking, 13 DNSSEC, 12 domain design requirements, 85–86 EFS, 426–427 Forefront TMG Server, 220–222 IPsec support, 12, 42 NAP support, 318 network-level, 42 perimeter networks, 219–223 service management about, 169–170, 210 additional information, 174 certificate considerations, 456 PKI-enabled services, 453–455, 488 recommended roles, 174 Services for Network File System, 155, 161 Session-Timeout RADIUS attribute, 263 Set Up a New Connection or Network Wizard, 229 SHA (System Health Agent), 254, 258 shadow groups, 201, 210 sharing data. See data sharing	branch offices, 288, 302–318	
data confidentiality, 296–297 data in storage, 316–317 DNS Cache Locking, 13 DNSSEC, 12 domain design requirements, 85–86 EFS, 426–427 Forefront TMG Server, 220–222 IPsec support, 12, 42 NAP support, 318 network-level, 42 perimeter networks, 219–223 about, 169–170, 210 additional information, 174 certificate considerations, 456 PKI-enabled services, 453–455, 488 recommended roles, 174 Services for Network File System, 155, 161 Session-Timeout RADIUS attribute, 263 Set Up a New Connection or Network Wizard, 229 SHA (System Health Agent), 254, 258 shadow groups, 201, 210 sharing data. See data sharing	case scenarios, 448–449	service isolation, 80, 84
data in storage, 316–317 DNS Cache Locking, 13 DNSSEC, 12 domain design requirements, 85–86 EFS, 426–427 Forefront TMG Server, 220–222 IPsec support, 12, 42 NAP support, 318 network-level, 42 perimeter networks, 219–223 additional information, 174 certificate considerations, 456 PKI-enabled services, 453–455, 488 recommended roles, 174 Services for Network File System, 155, 161 Session-Timeout RADIUS attribute, 263 Set Up a New Connection or Network Wizard, 229 SHA (System Health Agent), 254, 258 shadow groups, 201, 210 sharing data. See data sharing	certificates and, 457–458	service management
data in storage, 316–317 DNS Cache Locking, 13 DNSSEC, 12 domain design requirements, 85–86 EFS, 426–427 Forefront TMG Server, 220–222 IPsec support, 12, 42 NAP support, 318 network-level, 42 perimeter networks, 219–223 additional information, 174 certificate considerations, 456 PKI-enabled services, 453–455, 488 recommended roles, 174 Services for Network File System, 155, 161 Session-Timeout RADIUS attribute, 263 Set Up a New Connection or Network Wizard, 229 SHA (System Health Agent), 254, 258 shadow groups, 201, 210 sharing data. See data sharing	data confidentiality, 296–297	about, 169–170, 210
DNS Cache Locking, 13 DNSSEC, 12 domain design requirements, 85–86 EFS, 426–427 Forefront TMG Server, 220–222 IPsec support, 12, 42 NAP support, 318 network-level, 42 perimeter networks, 219–223 Certificate considerations, 456 PKI-enabled services, 453–455, 488 recommended roles, 174 Services for Network File System, 155, 161 Session-Timeout RADIUS attribute, 263 Set Up a New Connection or Network Wizard, 229 SHA (System Health Agent), 254, 258 shadow groups, 201, 210 sharing data. See data sharing		additional information, 174
DNSSEC, 12 domain design requirements, 85–86 EFS, 426–427 Forefront TMG Server, 220–222 IPsec support, 12, 42 NAP support, 318 network-level, 42 perimeter networks, 219–223 PKI-enabled services, 453–455, 488 recommended roles, 174 Services for Network File System, 155, 161 Services	DNS Cache Locking, 13	
EFS, 426–427 Forefront TMG Server, 220–222 IPsec support, 12, 42 NAP support, 318 network-level, 42 perimeter networks, 219–223 Services for Network File System, 155, 161 Session-Timeout RADIUS attribute, 263 Set Up a New Connection or Network Wizard, 229 SHA (System Health Agent), 254, 258 shadow groups, 201, 210 sharing data. See data sharing		PKI-enabled services, 453-455, 488
EFS, 426–427 Forefront TMG Server, 220–222 IPsec support, 12, 42 NAP support, 318 network-level, 42 perimeter networks, 219–223 Services for Network File System, 155, 161 Session-Timeout RADIUS attribute, 263 Set Up a New Connection or Network Wizard, 229 SHA (System Health Agent), 254, 258 shadow groups, 201, 210 sharing data. See data sharing	domain design requirements, 85–86	recommended roles, 174
Forefront TMG Server, 220–222 IPsec support, 12, 42 NAP support, 318 network-level, 42 perimeter networks, 219–223 Session-Timeout RADIUS attribute, 263 Set Up a New Connection or Network Wizard, 229 SHA (System Health Agent), 254, 258 shadow groups, 201, 210 sharing data. See data sharing		Services for Network File System, 155, 161
IPsec support, 12, 42 NAP support, 318 network-level, 42 perimeter networks, 219–223 Set Up a New Connection or Network Wizard, 229 SHA (System Health Agent), 254, 258 shadow groups, 201, 210 sharing data. See data sharing	Forefront TMG Server, 220–222	-
NAP support, 318 SHA (System Health Agent), 254, 258 network-level, 42 shadow groups, 201, 210 perimeter networks, 219–223 sharing data. See data sharing		Set Up a New Connection or Network Wizard, 229
network-level, 42 shadow groups, 201, 210 perimeter networks, 219–223 sharing data. <i>See</i> data sharing		· · · · · · · · ·
perimeter networks, 219–223 sharing data. See data sharing		
	perimeter networks, 219–223	
	•	-

shortcut trusts	SoH (Statement of Health), 254
about, 99–100, 175	SoHRs (Statement of Health Responses), 254
additional information, 100	solicited-node multicast addresses, 41
practice exercises, 104	SPAP (Shiva Password Authentication Protocol), 232
SHV (System Health Validator), 251, 259	special addresses, 35, 39
SID filtering, 144	SQL Server
SID History feature, 144, 161	Accounting Configuration Wizard and, 241
SIDHistory attribute, 144	fault tolerance and, 293
signing process, 455–456, 488	SCVMM support, 382, 384
Simple Mail Transfer Protocol (SMTP), 111, 220	SQL Server Express, 384
single site model, 110	SRV (Service Location) records
single-domain model, 86, 118	about, 9, 72, 312
site link bridge, 116	GlobalNames zone and, 14, 26
site link properties, 115–116	SSL (Secure Sockets Layer)
site links	Federation Service and, 149
branch office considerations, 296	OCSP considerations, 223
designing, 114–115	PKI support, 455
determining costs, 115	SCVMM considerations, 384
determining interval, 116	smart card authentication, 202
determining schedule, 116	SSTP support, 297
site-level aggregator, 36	SSoHR (System Statement of Health Response), 254
site-local unicast addresses, 35, 37–38	SSTP (Secure Sockets Tunneling Protocol)
sites	about, 228
automatic coverage, 312–313, 322	NLB support, 239
case scenarios, 134	SSL support, 297
designing site model, 110–112	VPN support, 455
gathering design requirements, 102–110	staging folders, 412
practice exercises, 126–127	stakeholders, management, 172–173
slash notation, 34	stand-alone CAs, 466–468, 488
SLAT (Second-Level Address Translation), 346	starter GPOs, 178–179, 210
Small Computer System Interface (SCSI), 370	stateful inspection firewalls, 219
smart card authentication, 202–204, 455	Statement of Health (SoH), 254
SMP (symmetric multiprocessor), 370	Statement of Health Responses (SoHRs), 254
SMTP (Simple Mail Transfer Protocol), 111, 220	storage area network (SAN), 370, 373, 444
snapshots, 377	storage considerations
SOA (Start of Authority) records, 5, 9, 71	document storage, 414
software and application requirements, IPv6 networks,	failover clusters and, 444
58–60	for virtual machines, 373
software update points, 505	practice exercises, 431–432
software updates	security for data, 316–317
managing compliance, 513–521	stub zones, 5–6, 71
MBSA tool, 513	SUA (Subsystem for UNIX-Based Applications), 153, 161
Microsoft Update server solution, 493–494	subject/end entity, 456, 468, 479, 488
planning automatic approvals, 500	subnet-router anycast addresses, 41
System Center Configuration Manager support,	subordinate CAs, 468–469, 488
504–505	Subsystem for UNIX-Based Applications (SUA), 153, 161
System Center Essentials support, 501–504	Summary dialog box, 309
WSUS solution, 494–501	SUSE operating system, 371

symmetric cryptography

symmetric cryptography, 426	tracert tool, 51, 53
symmetric multiprocessor (SMP), 370	transition planning, IPv4-to-IPv6, 48-50
synchronization, password, 151–152	Transmission Control Protocol (TCP), 43, 55, 239
system access control list (SACL), 180	Transmission Control Protocol/Internet Protocol
System Center Configuration Manager	(TCP/IP), 284
about, 364	Transport Layer Security (TLS), 297, 344–345
compliance and reporting, 517–518	Tripwire tool, 305
planning application deployment, 356–358	troubleshooting
software update support, 504–505	connectivity problems, 51, 53–55
System Center Essentials	DNS problems, 55
about, 364	URLs, 259
planning application deployment, 354–355	trust anchor, 12
practice exercises, 509–510, 522–523	trust relationships
reporting support, 517	certificate trust list, 488
software update support, 501–504	designing, 99–100
System Center Operations Manager, 384	forest, 143–144, 175–176
System Center Virtual Machine Manager. See SCVMM	planning trust type and direction, 175–176
(System Center Virtual Machine Manager)	RADIUS authentication and, 239
System File Checker (SFC.exe), 305	Trusted Platform Module. See TPM (Trusted Platform
System Health Agent (SHA), 254, 258	Module)
System Health Validator (SHV), 251, 259	TS CALs, 335
system recoverability. See also restore procedures	TS Web Access, 337–338
failover clusters and high availability, 441–444	TTL (Time-to-Live), 13
NLB supporting high-usage servers, 439–441	tunnel brokers, 49
planning maintenance and recovery procedures,	tunnels. See also specific tunneling protocols
434–438	6to4, 50
seizing operations master roles, 438	about, 49
System Statement of Health Response (SSoHR), 254	automatic tunneling, 49
	explicit, 49
	two-phase migration, 140, 161
т	
Т	
T flag, 39	U
TCP (Transmission Control Protocol), 43, 55, 239	U
TCP/IP (Transmission Control Protocol/Internet	UDDI Services, 416
Protocol), 284	UDP (User Datagram Protocol), 43, 239, 297
TCP/IPv6 Properties dialog box, 52	UNC (Universal Naming Convention), 405
Telnet tool, 55	unicast addresses, 35–39, 72
Teredo technology, 45–46, 50, 72	unique-local unicast addresses, 35, 37–38, 72
Terminal Services Web Access, 337–338	universal groups, 173
third-party CAs, 465–466	Universal Naming Convention (UNC), 405
Time-to-Live (TTL), 13	UNIX interoperability
TLA (top-level aggregator), 36, 43	identity management, 151–152
TLS (Transport Layer Security), 297, 344–345	Server for NIS, 154–155, 161
TPM (Trusted Platform Module)	Services for Network File System, 155, 161
BitLocker support, 317, 423–424	SUA support, 153
with PIN, 425	unspecified addresses, 39, 72
with USB flash device, 424	updates. See software updates

upgrade-then-restructure migration path, 140, 161	virtualized servers
upgrading	licensing considerations, 378
domains, 89–90, 139, 141–142, 161	managing, 377
schema, 98	modifying hardware settings, 378
URLs	practice exercises, 386–387
CRL publication and, 482	snapshots, 377
troubleshooting, 259	VLANs (virtual local area networks), 263, 374–376
USB flash devices, 424–425	VMK (Volume Master Key), 424
User Datagram Protocol (UDP), 43	VMMLibrary library share, 385
UTC (Coordinated Universal Time), 411	VMs (virtual machines)
	editing settings, 378
	guest operating systems and, 371
M	Hyper-V and, 294, 370–371
V	installing guest operating systems, 376
VDI (Virtual Desktop Infrastructure), 295	licensing considerations, 378
vendor-specific attributes (VSAs), 263	limiting processor usage, 378
verifying	planning deployment, 372–376
certificates, 454, 488	planning memory settings, 373–374
Group Policy settings, 179	planning network configuration, 374–376
	planning processor settings, 373–374
IPv6 connectivity, 52–53, 55	planning virtual hard disks configuration, 376
zone signatures, 12	RemoteApp and Desktop Connection, 330
VHD file extension, 284	RemoteFX and, 345
VHDs (virtual hard disks), 376	storage considerations, 373
virtual adapters, 375	VMware ESX, 382
Virtual Desktop Infrastructure (VDI), 295	Volume Master Key (VMK), 424
virtual DNS servers, 57	volume shadow copy, 370
virtual hard disks (VHDs), 376	VPN (virtual private network)
virtual local area networks (VLANS), 263, 374–376	centralized access management, 235
Virtual Machine Manager. See SCVMM (System Center	designing secure deployment, 234–235
Virtual Machine Manager)	designing solution, 225–233
virtual machines. See VMs (virtual machines)	load balancing and, 239
Virtual Network Manager feature, 374	NAP enforcement, 259–261
virtual private network. See VPN (virtual private	PKI support, 455
network)	planning remote access connections, 224–225
Virtual Server Migration Toolkit, 381	practice exercises, 242
virtual switches, 375 virtualization	RADIUS remote access solution, 238–239
	RRAS support, 294
about, 368–370	SSTP support, 297
application, 390–395	VPN Reconnect, 225, 229, 297
candidates for, 380–381	VSAs (vendor-specific attributes), 263
in branch offices, 294	V3A3 (Vertuor specific attributes), 203
licensing considerations, 378	
managing virtualized servers, 377–378	107
planning for guest operating systems, 371–376	W
planning for Hyper-V, 370–371	1 1 1 1 1 1 1 1 1 1 1 1 1 1 1 1 1 1 1 1
planning for server consolidation, 381–385	wbadmin tool, 435–436
practice exercises, 394–396	WDDM drivers, 347
Virtualization Management console, 284	

WDS (Windows Deployment Services)

WDS (Windows Deployment Services), 283–287,
372, 380
Web Enrollment Support pages, 476, 478
Web Server (IIS) server role, 203, 229, 286
Web Single Sign On (SSO) design 150
Web Single Sign-On (SSO) design, 150 Windows Deployment Services (WDS), 283–287,
372, 380
Windows Firewall, 54, 235
Windows Internet Name Service. See WINS (Windows
Internet Name Service)
Windows PowerShell, 382
Windows Recovery Environment (RE), 436
Windows Security Health Validator SHV, 259
Windows Server 2008 R2
configuring DNS, 5
installation options, 284–287
IPv6 addresses, 12
planning DNS, 5–10
securing in branch offices, 303–318
Windows Server Backup, 435–436
Windows Server Update Services. See WSUS (Windows
Server Update Services)
Windows Server Virtualization, 293–294
Windows SharePoint Services
accessing needs, 413–416
deployment options, 416
downloading, 413
Microsoft Office SharePoint Server comparison,
417–418
reviewing features, 414–415
Windows System Resources Manager (WSRM), 416
WINS (Windows Internet Name Service)
NAP support, 250
NetBIOS considerations, 3
planning replication for legacy support, 15–17
support considerations, 14
Windows Server integration, 5 WINS replication partners, 72
wireless access points, 238, 251
witness disk, 444
Workstation Administrators, 174
WSRM (Windows System Resources Manager), 416
WSUS (Windows Server Update Services)
about, 294
administration models, 496–497
boundary networks and, 255
case scenarios, 528
case section 103, 520

compliance reporting, 514–517
computer groups, 497–498
deployment hierarchies, 495
managing, 495
NAP infrastructure and, 250
planning automatic approvals, 500
planning deployment, 501
practice exercises, 505–508
software update support, 494–501
update policy settings, 499–500
Windows SharePoint Services and, 416
WSUS Administrators group, 495, 515
WSUS Reporters group, 495, 515
WSV servers, 293



X.509 standard, 296, 456, 487 XDDM drivers, 347 XPS (XML Paper Specification), 431

Ζ

zone signatures, 12 zone transfers, 8, 71 zone walking, 12 zones. *See* DNS zones

About the Authors



DAVID R. MILLER (PCI QSA, SME; MCT; MCITPro; MCSE Windows NT 4.0, Windows 2000, and Windows 2003: Security; CISSP; LPT; ECSA; CEH; CWNA; CCNA; CNE; Security+; A+; N+, etc.) is a consultant in the IT industry who specializes in compliance, security, and network engineering. David is an instructor, an author, and a technical editor of books, curricula, certification exams, and computer-based training videos. He regularly contributes as a

Microsoft subject matter expert (SME) on product lines including Microsoft Windows Server 2008, Windows Server 2008 R2, Microsoft Exchange Server 2007, Windows 7, and Windows Vista. He is the lead author on this book, now in its second edition, and on the information systems security book titled *Security Administrator Street Smarts* for Sybex and Wiley Publishing, about to be released in its third edition. David has coauthored two books on Windows Vista for Que Publishing and another book on Exchange Server 2007 for Microsoft Press. In addition, David is working on two new titles for Microsoft Press and a new book for Pearson Education; all three new books are scheduled for publication in 2011.

PAUL MANCUSO (SME, CCSI, DCUCSS, DCNISS, CCNP, CCIP, CCNA, CCDA, VCP, VCAP-DCA, CTT+, CCISP, MCT, MCITP:EA) has offered consulting in the network services area for more than 21 years and has also provided authorized instruction for Cisco, VMware, and Microsoft for more than 18 years.

Paul currently provides extensive training and consulting in data center design and support for Cisco, VMware, and Microsoft technologies. He earned a bachelor of science in zoology and pre-med from Ohio State University, deciding late in his studies to turn his attention toward business services, finance, marketing, and computers. His studies in these areas introduced him to the emerging field of local area networks (LANs), which later spearheaded a revolution in business processes. This early introduction to LANs prompted him to begin a career in network integration upon his graduation. It has become a passion ever since.

He has previously authored books on Windows Vista, Microsoft Exchange Server 2007, and Windows Server 2008. In addition to books, Paul has authored courseware for Microsoft and Cisco courses, and he is currently involved in authoring Cisco labs. Combining his real-world consulting and training experiences, Paul has come to understand the complexities involved in delivering network services in the data center that is rapidly evolving today. His enthusiasm for networking is evident in every lecture he gives and work he authors.



JOHN POLICELLI (MVP for Directory Services) is a solutions-focused IT consultant with Avanade Canada. John has more than a decade of success in architecture, security, strategic planning, and disaster recovery planning. He has designed and implemented dozens of complex directory service, collaboration, web, networking, and enterprise security solutions. John has spent many years focused on identity and access management and has provided

thought leadership for some of the largest installations of Active Directory directory service in Canada. He has been involved as an author, technical reviewer, and SME for more than 75 training, certification, and technical white paper projects.



ORIN THOMAS, (MCITP, MCT, MVP) is an author, trainer, and frequent public speaker who has authored more than a dozen books for Microsoft Press. He is the convener of the Melbourne Security and Infrastructure Group and a Microsoft vTSP. His most recent books are on Windows 7 and Exchange Server 2010.



IAN MCLEAN (MCSE, MCITP, MCT) has more than 40 years' experience in industry, commerce, and education. He started his career as an electronics engineer before going into distance learning and then education as a university professor. He currently provides technical support for a government organization and runs his own consultancy company. Ian has written 22 books in addition to many papers and technical articles. Books he has previously

coauthored include MCITP Self-Paced Training Kit (Exam 70-444): Optimizing and Maintaining a Database Administration Solution Using Microsoft SQL Server 2005 and MCITP Self-Paced Training Kit (Exam 70-646): Windows Server Administration: Windows Server 2008 Administrator. When not writing, lan annoys everyone by playing guitar very badly. However, he is forced to play instrumentals because his singing is even worse.



J.C. MACKIN (MCITP, MCTS, MCSE, MCDST, MCT) is a writer, editor, consultant, and trainer who has been working with Microsoft networks for more than a decade. Books he has previously authored or coauthored include MCSA/MCSE Self-Paced Training Kit (Exam 70-291): Implementing, Managing, and Maintaining a Microsoft Windows Server 2003 Network Infrastructure, MCITP Self-Paced Training Kit (Exam 70-443): Designing a Database Server

Infrastructure Using Microsoft SQL Server 2005, and MCITP Self-Paced Training Kit (Exam 70-622): Supporting and Troubleshooting Applications on a Windows Vista Client for Enterprise Support Technicians. He also holds a master's degree in telecommunications and network management. When not working with computers, J.C. can be found with a panoramic camera photographing medieval villages in Italy or France.