
Microsoft<sup>\*</sup>

Updated for Service Pack 1

Microsoft\*

# Exchange Server 2007

2 SECOND EDITION



William R. Stanek
Author and Series Editor

Administrator's Pocket Consultant

PUBLISHED BY

Microsoft Press

A Division of Microsoft Corporation

One Microsoft Way

Redmond, Washington 98052-6399

Copyright © 2008 by William Stanek

All rights reserved. No part of the contents of this book may be reproduced or transmitted in any form or by any means without the written permission of the publisher.

Library of Congress Control Number: 2008923654

Printed and bound in the United States of America

123456789 QWE 321098

Distributed in Canada by H.B. Fenn and Company Ltd.

A CIP catalogue record for this book is available from the British Library.

Microsoft Press books are available through booksellers and distributors worldwide. For further information about international editions, contact your local Microsoft Corporation office or contact Microsoft Press International directly at fax (425) 936-7329. Visit our Web site at www.microsoft.com/mspress. Send comments to mspinput@microsoft.com.

Microsoft, Microsoft Press, Active Directory, ActiveSync, Authenticode, Entourage, Excel, Forefront, Hotmail, InfoPath, Internet Explorer, MSN, Outlook, PowerPoint, SharePoint, Tahoma, Windows, and Windows Vista are either registered trademarks or trademarks of Microsoft Corporation in the United States and/or other countries. Other product and company names mentioned herein may be the trademarks of their respective owners.

The example companies, organizations, products, domain names, e-mail addresses, logos, people, places, and events depicted herein are fictitious. No association with any real company, organization, product, domain name, e-mail address, logo, person, place, or event is intended or should be inferred.

This book expresses the author's views and opinions. The information contained in this book is provided without any express, statutory, or implied warranties. Neither the authors, Microsoft Corporation, nor its resellers, or distributors will be held liable for any damages caused or alleged to be caused either directly or indirectly by this book.


Acquisitions Editor: Martin DelRe Developmental Editor: Karen Szall Project Editor: Maria Gargiulo

**Editorial Production:** Interactive Composition Corporation

**Cover:** Tom Draper Design Body Part No. X14-86389

# **Contents at a Glance**

Part I	Exchange Server 2007 Administration Overview
1	Microsoft Exchange Server 2007 Administration Overview 3
2	Deploying Microsoft Exchange Server 2007
3	Managing Microsoft Exchange Server 2007 Clients 43
4	Managing Mobile Messaging Users
Part II	Exchange Server 2007 Administration Essentials
5	Microsoft Exchange Server 2007 Administration Essentials 95
6	Configuring Microsoft Exchange Server with
	Exchange Management Shell
7	User and Contact Administration
8	Mailbox Administration
9	Working with Distribution Groups and Address Lists 209
10	Implementing Exchange Server 2007 Security
Part III	Server and Group Administration
11	Managing Microsoft Exchange Server 2007 Data and
	Storage Groups
12	Mailbox and Public Folder Database Administration 287
13	Implementing Managed Folders and Managed Records 315
14	Accessing and Managing Public Folders
15	Managing Hub Transport and Edge Transport Servers 361
16	Managing Client Access Servers
Part IV	<b>Exchange Server 2007 Optimization and Maintenance</b>
17	Microsoft Exchange Server 2007 Maintenance, Monitoring, and Queuing
18	Backing Up and Restoring Microsoft Exchange Server 2007 525



# **Table of Contents**

	Acknowleagments	XIX
	Introduction	xx
	Who Is This Book For?	<i>xx</i>
	How Is This Book Organized?	xxi
	Conventions Used in This Book	<i>xxi</i> \
	Support	<i>xxi</i> \
Part I	Exchange Server 2007 Administration Overview	
1	Microsoft Exchange Server 2007 Administration Overview	3
	Exchange Server 2007 and Your Hardware	4
	Microsoft Exchange Server 2007 Editions	6
	Exchange Server and Windows	11
	Services for Exchange Server	11
	Exchange Server Authentication and Security	13
	Exchange Server Security Groups	14
	Exchange Server and Active Directory	15
	Understanding How Exchange Stores Information	16
	Understanding How Exchange Routes Messages	16
	Using the Graphical Administration Tools	17
	Using the Command-Line Administration Tools	20
2	Deploying Microsoft Exchange Server 2007	21
	Exchange Server Messaging Roles	21
	Understanding Exchange Server Messaging Roles	21
	Deploying Mailbox Servers: The Essentials	23
	Deploying Client Access Servers: The Essentials	24
	Deploying Unified Messaging Servers: The Essentials	25
	Deploying Transport Servers: The Essentials	26

#### What do you think of this book? We want to hear from you!

Microsoft is interested in hearing your feedback so we can continually improve our books and learning resources for you. To participate in a brief survey, please visit:

www.microsoft.com/learning/booksurvey

	Integrating Exchange Server Roles with Active Directory	. 27
	Using Hub Transport Servers with Active Directory	. 27
	Using Client Access Servers with Active Directory	. 28
	Using Unified Messaging Servers with Active Directory	. 28
	Using Mailbox Servers with Active Directory	. 28
	Using Edge Transport Servers with Active Directory	. 28
	Integrating Exchange Server 2007 into Existing Exchange	
	Organizations	
	Preparing Active Directory for Exchange Server 2007	. 30
	Configuring Exchange Server 2007 for Use with	
	Existing Exchange Organizations	
	Moving to Exchange Server 2007	
	Running and Modifying Exchange Server 2007 Setup	
	Installing New Exchange Servers	
	Installing Exchange Server	
	Adding, Modifying, or Uninstalling Server Roles	. 41
3	Managing Microsoft Exchange Server 2007 Clients	. 43
	Configuring Mail Support for Outlook 2007 and Windows Mail	
	Configuring Outlook 2007 for the First Time	. 44
	Configuring Windows Mail for the First Time	. 49
	Configuring Outlook 2007 for Exchange	. 51
	Adding Internet Mail Accounts to Outlook 2007 and Windows Mail	. 51
	Repairing and Changing Outlook 2007 Mail Accounts	. 52
	Leaving Mail on the Server with POP3	. 54
	Leaving Mail on the Server: Outlook 2007	. 54
	Leaving Mail on the Server: Windows Mail	. 56
	Checking Private and Public Folders with IMAP4 and	
	UNIX Mail Servers	
	Checking Folders: Outlook 2007	
	Checking Folders: Windows Mail	. 57
	Managing the Exchange Server Service in Outlook 2007	. 58
	Managing Delivery and Processing E-Mail Messages	
	Accessing Multiple Exchange Server Mailboxes	. 63
	Granting Permission to Access Folders Without	
	Delegating Access	
	Using Mail Profiles to Customize the Mail Environment	
	Creating, Copying, and Removing Mail Profiles	
	Selecting a Specific Profile to Use on Startup	. 69

	Table of Contents	vii
4	Managing Mobile Messaging Users	71
	Mastering Outlook Web Access Essentials	71
	Getting Started with Outlook Web Access	72
	Connecting to Mailboxes and Shared Non-Mail Data	
	Over the Web	74
	Working with Outlook Web Access	75
	Mastering Mobile Device and Wireless Access Essentials	
	Using Exchange ActiveSync	80
	Managing Wireless Synchronization and Exchange Server ActiveSync	81
	Managing Wireless Browsing on Mobile Devices	
	Configuring Mobile Device Access and Wireless Browsing .	
	Mastering Remote Mail and Outlook Anywhere Essentials	
	Using Remote Mail and Outlook Anywhere	
	Creating Outlook Profiles for Dial-Up Connections to	
	Corporate Networks	86
	Configuring Outlook Profiles for Outlook Anywhere	89
Part II	Exchange Server 2007 Administration Essentials	
5	Microsoft Exchange Server 2007 Administration Essentials	95
	Validating the Exchange Server Licensing	
	Understanding Exchange Server 2007 Organizations	97
	Using Site-Based Routing Instead of Routing Groups	97
	Using Configuration Containers Instead of	
	Administrative Groups	100
	Understanding Data Storage in Exchange Server 2007	108
	Working with the Active Directory Data Store	
	Working with the Exchange Server Information Store	
	Working with the Exchange Server Message Queues	
	Using and Managing Exchange Server Services	
	Starting, Stopping, and Pausing Exchange Server Services .	
	Configuring Service Startup	
	Configuring Service Recovery	119
6	Configuring Microsoft Exchange Server with Exchange	
	Management Shell	
	Using the Windows PowerShell	
	Introducing the Windows PowerShell	
	Running and Using Windows PowerShell	122

	Running and Using Cmdlets124
	Running and Using Other Commands and Utilities
	Working with Cmdlets
	Using Windows PowerShell Cmdlets
	Using Cmdlet Parameters
	Understanding Cmdlet Errors
	Using Cmdlet Aliases
	Using the Exchange Management Shell
	Running and Using the Exchange Management Shell $\dots 130$
	Working with Exchange Cmdlets
	Working with Object Sets and Redirecting Output 132
	Working with Exchange Cmdlets
	Using General-Purpose Cmdlets
	Using Contact Management Cmdlets134
	Using User Management Cmdlets
	Using Distribution Group Management Cmdlets
	Using Mailbox Management Cmdlets141
	Using Database Management Cmdlets
	Using Storage Group Management Cmdlets147
7	User and Contact Administration151
	Understanding Users and Contacts
	Understanding the Basics of E-mail Routing
	Managing User Accounts and Mail Features
	Finding Existing Mailboxes, Contacts, and Groups
	Creating Mailbox-Enabled and Mail-Enabled
	User Accounts
	Adding Mailboxes to Existing Domain User Accounts 165
	Setting or Changing the Display Name and Logon Name for User Accounts
	Setting or Changing Contact Information for User Accounts
	Changing a User's Exchange Server Alias and Display Name
	Adding, Changing, and Removing E-Mail Addresses 169
	aag, eag, aaeo tilig L itiali / laai e55e5 105
	Setting a Default Reply-To Address for a User Account 170
	Setting a Default Reply-To Address for a User Account 170 Changing a User's Web, Wireless Service, and
	Setting a Default Reply-To Address for a User Account 170

	Table of Contents	Х
	Deleting Mailboxes from User Accounts	2
	Deleting User Accounts and Their Mailboxes173	
	Managing Contacts	4
	Creating Mail-Enabled Contacts	4
	Mail-Enabling Existing Contacts	6
	Setting or Changing a Contact's Name and Alias	7
	Setting Additional Directory Information for Contacts178	8
	Changing E-mail Addresses Associated with Contacts 179	9
	Disabling Contacts and Removing Exchange Attributes180	0
	Deleting Contacts	0
8	Mailbox Administration	1
	Creating Special-Purpose Mailboxes	1
	Using Room and Equipment Mailboxes	1
	Creating Room and Equipment Mailboxes184	4
	Creating Linked Mailboxes	6
	Creating Forwarding Mailboxes	8
	Managing Mailboxes: The Essentials	9
	Viewing Current Mailbox Size, Message Count,	
	and Last Logon	9
	Setting Alternate Mailbox Display Names for	1
	Multilanguage Environments	
	Hiding Mailboxes from Address Lists	
	Defining Custom Mailbox Attributes for Address Lists	
	Moving Mailboxes	
	Moving Mailboxes: The Essentials	2
	Management Console	3
	Moving Mailboxes Using the Exchange Management Shell 194	
	Importing and Exporting Mailbox Data	
	Configuring Mailbox Delivery Restrictions, Permissions,	
	and Storage Limits19	9
	Setting Message Size Restrictions for Contacts	9
	Setting Message Size Restrictions on Delivery to and	
	from Individual Mailboxes19	
	Setting Send and Receive Restrictions for Contacts200	0
	Setting Message Send and Receive Restrictions	^
	on Individual Mailboxes	
	Permitting Others to Access a Mailbox	2

#### x Table of Contents

	Forwarding E-mail to a New Address
	Setting Storage Restrictions on an Individual Mailbox205
	Setting Deleted Item Retention Time on
	Individual Mailboxes
9	Working with Distribution Groups and Address Lists209
	Using Security and Distribution Groups
	Group Types, Scope, and Identifiers
	When to Use Security and Standard Distribution Groups 210
	When to Use Dynamic Distribution Groups
	Working with Security and Standard Distribution Groups
	Creating Security and Standard Distribution Groups
	Assigning and Removing Membership for
	Individual Users, Groups, and Contacts
	Working with Dynamic Distribution Groups
	Creating Dynamic Distribution Groups
	Changing Apply-To Filters221
	Changing Filter Conditions
	Designating an Expansion Server
	Modifying Dynamic Distribution Groups Using Cmdlets 223
	Previewing Dynamic Distribution Group Membership 224
	Other Essential Tasks for Managing Groups
	Changing a Group's Name Information
	Changing, Adding, or Deleting a Group's E-mail Addresses 225
	Hiding Groups from Exchange Address Lists
	Setting Usage Restrictions on Groups
	Setting Message Size Restrictions for Delivery to Groups 228
	Setting Out-of-Office and Delivery Report Options
	for Groups
	Deleting Groups
	Managing Online Address Lists
	Using Default Address Lists
	Creating and Applying New Address Lists
	Configuring Clients to Use Address Lists
	Updating Address List Configuration and Membership Throughout the Domain
	Editing Address Lists
	Renaming and Deleting Address Lists 237

	Table of Contents	хi
	Managing Offline Address Books	237
	Creating Offline Address Books	238
	Configuring Clients to Use an Offline Address Book	240
	Assigning a Time to Rebuild an Offline Address Book	240
	Rebuilding Offline Address Books Manually	241
	Setting the Default Offline Address Book	241
	Changing Offline Address Book Properties	241
	Changing the Offline Address Book Server	243
	Deleting Offline Address Books	243
10	Implementing Exchange Server 2007 Security	. 245
	Controlling Exchange Server Administration and Permissions	
	Assigning Exchange Server Permissions to Users,	
	Contacts, and Groups	245
	Understanding the Exchange Administration Groups	246
	Assigning Exchange Administrator Permissions in	
	Active Directory Users and Computers	
	Understanding Advanced Exchange Server Permissions	
	Assigning Advanced Exchange Server Permissions	252
	Adding Exchange Administrator Permissions in the Exchange Management Console	253
	Understanding Administration Roles	
	Adding Exchange Permissions to a User or Group	
	Removing Exchange Permissions	
	Auditing Exchange Server Usage	
	Using Auditing	
	Configuring Auditing	
Part III	Server and Group Administration	
11	Managing Microsoft Exchange Server 2007 Data	
	and Storage Groups	
	Navigating the Information Store	
	Using Storage Groups and Databases	
	Configuring Storage Groups and Databases for Availability	
	Improving Availability	
	Controlling the Information Store	269
	Creating Storage Groups	269

#### xii Table of Contents

	Enabling Local Continuous Replication for an Existing Storage Group	. 271
	Disabling, Suspending, or Resuming Local	
	Continuous Replication	. 273
	Initiating or Resynchronizing Local Continuous	
	Replication	
	Moving Storage Groups.	
	Tracking Local Continuous Replication Status	
	Verifying Your Local Continuous Replication Copies	
	Enabling and Disabling Circular Logging	
	Renaming Storage Groups	
	Deleting Storage Groups	
	Content Indexing	
	Understanding Indexing	
	Managing Full-Text Indexing	. 285
12	Mailbox and Public Folder Database Administration	. 287
	Using Mailbox Databases	. 287
	Understanding Mailbox Databases	. 287
	Creating Mailbox Databases	. 288
	Setting the Default Public Folder Database and Default	
	Offline Address Book	
	Setting Mailbox Database Limits and Deletion Retention	
	Recovering Deleted Mailboxes	
	Recovering Deleted Items from Mailbox Databases	. 295
	Using Public Folder Databases	
	Understanding Public Folder Databases	. 296
	Creating Public Folder Databases	. 297
	Setting Public Folder Database Limits	. 299
	Configuring Public Folder Replication	. 301
	Configuring Public Folder Referrals	. 302
	Recovering Deleted Items from Public Folder Databases	. 304
	Managing Databases	. 305
	Mounting and Dismounting Databases	. 305
	Setting the Maintenance Interval	. 310
	Moving Databases	. 310
	Renaming Databases	. 312
	Deleting Databases	. 313

	Table of Contents	xiii
13	Implementing Managed Folders and Managed Records	315
	Introducing Messaging Records Management	315
	Implementing Records Management	316
	Managing Mailbox Folders	317
	Managing Content Settings	322
	Deploying Managed Custom Mailbox Folders	
	Applying Managed Mailbox Policy to User Mailboxes	
	Applying Records Management to a Mailbox Server	
14	Accessing and Managing Public Folders	337
	Accessing Public Folders	337
	Accessing Public Folders in Mail Clients	338
	Accessing Public Folders Through the Information Store	338
	Creating and Working with Public Folders	342
	Creating Public Folders in Microsoft Outlook	342
	Creating Public Folders Using the Public Folder	
	Management Console	343
	Creating Public Folders Using the Exchange	
	Management Shell	344
	Determining Public Folder Size, Item Count, and	
	Last Access Time	
	Adding Items to Public Folders Using Outlook	347
	Managing Public Folder Settings	351
	Controlling Folder Replication, Messaging Limits,	
	Quotas, and Deleted Item Retention	
	Setting Client Permissions	353
	Granting and Revoking Send As Permissions for	25.6
	Public Folders	
	Propagating Public Folder Settings and Data	
	Manipulating, Renaming, and Recovering Public Folders.	
15	Managing Hub Transport and Edge Transport Servers	
	Working with SMTP Connectors, Sites, and Links	
	Connecting Source and Destination Servers	
	Viewing and Managing Active Directory Site Details	
	Viewing and Managing Active Directory Site Link Details.	
	Creating Send Connectors	
	Viewing and Managing Send Connectors	
	Configuring Send Connector DNS Lookups	373
	Setting Send Connector Limits	374

#### xiv Table of Contents

Creating Receive Connectors	. 375
Viewing and Managing Receive Connectors	. 380
Connecting to Exchange 2003 or Exchange 2000	
Routing Groups	. 383
Completing Transport Server Setup	. 385
Configuring the Postmaster Address and Mailbox	. 386
Configuring Transport Limits	. 386
Configuring the Transport Dumpster	. 388
Enabling Antispam Features	. 389
Subscribing Edge Transport Servers	. 390
Configuring Journal Rules	. 395
Configuring Transport Rules	. 396
Managing Message Pickup and Replay	. 399
Understanding Message Pickup and Replay	400
Configuring and Moving the Pickup and Replay	
Directories	401
Changing the Message Processing Speed	. 402
Configuring Messaging Limits for the Pickup Directory	403
Creating and Managing Accepted Domains	404
Understanding Accepted Domains, Authoritative	
Domains, and Relay Domains	
Viewing Accepted Domains	
Creating Accepted Domains	
Changing the Accepted Domain Type and Identifier	
Removing Accepted Domains	
Creating and Managing E-mail Address Policies	
Viewing E-mail Address Policies	
Creating E-mail Address Policies	410
Editing and Applying E-mail Address Policies	
Removing E-mail Address Policies	
Creating and Managing Remote Domains	415
Viewing Remote Domains	415
Creating Remote Domains	416
Configuring Messaging Options for Remote Domains	417
Removing Remote Domains	419
Configuring Antispam and Message Filtering Options	420
Filtering Spam and Other Unwanted E-mail by Sender	420
Filtering Spam and Other Unwanted E-mail by Recipient	421
Filtering Connections with Real-Time Block Lists	123

	Defining Block List Exceptions and Global Allow/Block Lists	, -
	Preventing Internal Servers from Being Filtered	
16	Managing Client Access Servers	
	Managing Web and Mobile Access	3 L
	Using Outlook Web Access and Exchange ActiveSync with HTTP Virtual Servers43	۲1
	Working with HTTP Virtual Servers	
	Enabling and Disabling Outlook Web Access Features 43	
	Configuring Ports, IP Addresses, and Host Names Used	
	by HTTP Virtual Servers	35
	Enabling SSL on HTTP Virtual Servers	37
	Restricting Incoming Connections and Setting	
	Time-Out Values	
	Redirecting Users to Alternate URLs	
	Controlling Access to the HTTP Server	10
	Starting, Stopping, and Pausing HTTP Virtual Servers	
	and Web Sites	
	Configuring URLs and Authentication for OAB	
	Configuring URLs and Authentication for OWA	16
	Configuring URLs and Authentication for Exchange ActiveSync44	17
	Configuring POP3 and IMAP444	
	Enabling the Exchange POP3 and IMAP4 Services	
	Configuring POP3 and IMAP4 Bindings	
	Configuring POP3 and IMAP4 Authentication45	
	Configuring Connection Settings for POP3 and IMAP445	
	Configuring Message Retrieval Settings for POP3	
	and IMAP4	53
	Deploying Outlook Anywhere	54
	Managing Exchange Server Features for Mobile Devices45	58
	Understanding and Using Autodiscovery	59
	Understanding and Using Direct Push46	51
	Understanding and Using Exchange ActiveSync Mailbox Policy	52
	Understanding and Using Remote Device Wipe	
	Understanding and Using Password Recovery47	
	Understanding and Configuring Direct File Access47	
	Understanding and Configuring Remote File Access 47	
	Understanding and Using WebPeady Document Viewing 49	


# Part IV Exchange Server 2007 Optimization and Maintenance

17	Microsoft Exchange Server 2007 Maintenance, Monitoring, and Queuing
	Understanding Troubleshooting Basics
	Performing Tracking and Logging Activities in the Organization
	Using Message Tracking
	Using Protocol Logging497
	Using Connectivity Logging
	Monitoring Events, Services, Servers, and Resource Usage 505
	Managing Essential Services509
	Monitoring Exchange Messaging Components510
	Using Performance Alerting
	Working with Queues518
	Understanding Exchange Queues
	Accessing the Queue Viewer519
	Managing Queues520
	Understanding Queue Summaries and Queue States 520
	Refreshing the Queue View
	Working with Messages in Queues
	Forcing Connections to Queues
	Suspending and Resuming Queues
	Deleting Messages from Queues
18	Backing Up and Restoring Microsoft Exchange Server 2007 525
	Understanding the Essentials of Exchange Server
	Availability, Backup, and Recovery
	Ensuring Data Availability
	Backing Up Exchange Server: The Basics
	Creating a Disaster Recovery Plan Based on Exchange Roles
	Finalizing Your Exchange Server Disaster Recovery Plan 530
	Choosing Backup Options
	Performing Backup and Recovery on Windows Server 2003 533
	Getting Started with the Backup Utility for Windows
	Server 2003
	Backing Up Exchange Server with the Backup Wizard 534
	Backing Up Exchange Server Manually537

	Table of Contents	xvii	
	Recovering Exchange Server on Windows Server 2003	541	
	Recovering Exchange Server with the Restore Wizard	542	
	Recovering Exchange Server Manually	544	
Perf	forming Backup and Recovery on Windows Server 2008	546	
	Getting Started with Windows Server Backup	547	
	Backing Up Exchange Server on Windows Server 2008	548	
	Performing a Full Server Recovery	551	
	Recovering Exchange Server	552	
Rest	toring Mailboxes Selectively from Backup	554	
	Step 1: Creating and Using Recovery Storage Groups	554	
	Step 2: Restoring and Mounting the Recovery Databases .	556	
	Step 3: Selecting and Restoring Mailboxes	558	
	Step 4: Dismounting Recovery Databases and		
	Removing the Recovery Storage Group	559	
Perf	forming Additional Backup and Recovery Tasks	559	
	Using the Recover Server Mode	560	
	Cloning Edge Transport Server Configurations	560	
	Troubleshooting Database Mount Problems	561	
	Mounting Mailbox Databases on Alternate Servers	561	
To do y			

What do you think of this book? We want to hear from you!

Microsoft is interested in hearing your feedback so we can continually improve our books and learning resources for you. To participate in a brief survey, please visit:



# **Acknowledgments**

You know you've been at this thing called writing a long time when people ask how many books you've written and you just have no idea. (This number is somewhere over 70 for those who may be wondering.) For me, it's always been about the craft of writing. I love writing, and I love challenging projects most of all. When I began my research for the original *Microsoft Exchange Server 2007 Administrator's Pocket Consultant* back in 2005, I had no idea how challenging this project would be. To say that Exchange Server 2007 is completely different from its predecessors is a considerable understatement. Exchange Server 2007 represents a massive top-to-bottom overhaul of Exchange Server, and every corner of Exchange Server has been tweaked, overhauled, or replaced entirely. In fact, I'll go so far as to say that Exchange Server 2007 seems more like an entirely different product than a new release of Exchange Server—and Exchange Server 2007 SP1 and later have even more features, which I cover in this new edition.

Exchange Server has evolved into a comprehensive messaging and collaboration platform that is completely integrated with Active Directory and fully scalable to meet the needs of the most demanding environments. What's more, just about every facet of Exchange Server 2007 is completely customizable, and many of the customizations can be performed only from the command line. With literally thousands of customizations and an extensive role-based architecture that can easily span multiple servers even in small businesses, the challenge in writing a day-to-day administrator's guide to Exchange Server 2007 lay in figuring out the best way to approach and organize the material as well as in determining the essential information so that I could provide you, the reader, with all the essential details in one portable, precise, and concise guide. With that in mind, I had to carefully review the text, making sure I organized the material appropriately, focused on the core topics, and included all the tips, tricks, and techniques you've come to expect from the pocket consultants. The result is the book you hold in your hand, which I hope you'll agree is one of the best practical, portable guides to Exchange Server 2007.

As I've stated in *Windows Vista Administrator's Pocket Consultant* and in *Microsoft Windows Command-Line Administrator's Pocket Consultant*, the team at Microsoft Press is top-notch. On this project, I worked with Karen Szall, Devon Musgrave, Maria Gargiulo, Martin DelRe, and others. Everyone was great to work with and very supportive of my unique approach to this book. Martin DelRe in particular believed in the book from the beginning and was really great to work with. Completing and publishing the book wouldn't have been possible without their help!

Unfortunately for the writer (but fortunately for readers), writing is only one part of the publishing process. Next came editing and author review. I must say, Microsoft Press has the most thorough editorial and technical review process I've seen anywhere—and

#### xx Acknowledgments

I've written a lot of books for many different publishers. John Pierce was the project editor and Becka McKay was the copy editor. I believe this was the first time I worked with John, and it turned out to be a good experience. Thank you!

I would also like to thank Lucinda Rowley and everyone else at Microsoft who has helped at many points of my writing career and been there when I needed them the most. Thank you also for shepherding my many projects through the publishing process!

Thanks also to Studio B literary agency and my agents, David Rogelberg and Neil Salkind. David and Neil are great to work with.

I hope I haven't forgotten anyone, but if I have, it was an oversight. *Honest.*;-)

# Introduction

Microsoft Exchange Server 2007 Administrator's Pocket Consultant, Second Edition, is designed to be a concise and compulsively usable resource for Exchange Server 2007 administrators. This is the readable resource guide that you'll want on your desk at all times. The book covers everything you need to perform the core administrative tasks for Exchange Server 2007 with SP1 or later, whether your servers are running on Windows Server 2003 or Windows Server 2008. Because the focus is on giving you maximum value in a pocket-sized guide, you don't have to wade through hundreds of pages of extraneous information to find what you're looking for. Instead, you'll find exactly what you need to get the job done.

In short, the book is designed to be the one resource you turn to whenever you have questions regarding Exchange Server 2007 administration. To this end, the book zeroes in on daily administrative procedures, frequently used tasks, documented examples, and options that are representative although not necessarily inclusive. One of the goals is to keep the content so concise that the book remains compact and easy to navigate while at the same time ensuring that the book is packed with as much information as possible—making it a valuable resource. Thus, instead of a hefty 1,000-page tome or a lightweight 100-page quick reference, you get a valuable resource guide that can help you quickly and easily perform common tasks, solve problems, and implement advanced Exchange Server 2007 technologies such as EdgeSync subscriptions, local continuous replication, Outlook Anywhere, SMTP connectors, and Active Directory site links.

## Who Is This Book For?

Microsoft Exchange Server 2007 Administrator's Pocket Consultant, Second Edition, covers the Standard and Enterprise editions of Exchange Server 2007. The book is designed for the following readers:

- Current Exchange Server 2007 administrators
- Current Windows administrators who want to learn Exchange Server 2007
- Administrators upgrading to Exchange Server 2007 from Exchange 2000
- Administrators upgrading to Exchange Server 2007 from Exchange 2003
- Administrators transferring from other messaging servers
- Managers and supervisors who have been delegated authority to manage mailboxes or other aspects of Exchange Server 2007

To pack in as much information as possible, I had to assume that you have basic networking skills and a basic understanding of e-mail and messaging servers. With this in mind, I don't devote entire chapters to explaining why e-mail systems are

#### xxii Introduction

needed or how they work. I don't devote entire chapters to installing Exchange Server 2007, either. I do, however, provide complete details on the components of Exchange organizations and how you can use these components to build a fully redundant and highly available messaging environment. You will also find complete details on all the essential Exchange administration tasks.

I also assume that you are fairly familiar with Windows Server. If you need help learning Windows Server, I highly recommend that you buy *Windows Server 2008 Administrator's Pocket Consultant or Windows Server 2008 Inside Out.* 

# **How Is This Book Organized?**

Microsoft Exchange Server 2007 Administrator's Pocket Consultant, Second Edition, is designed to be used in the daily administration of Exchange Server 2007. As such, the book is organized by job-related tasks rather than by Exchange Server 2007 features. If you are reading this book, you should be aware of the relationship between Pocket Consultants and Administrator's Companions. Both types of books are designed to be part of an administrator's library. While Pocket Consultants are the down-and-dirty, in-the trenches books, Administrator's Companions are the comprehensive tutorials and references that cover every aspect of deploying a product or technology in the enterprise.

Speed and ease of reference is an essential part of this hands-on guide. The book has an expanded table of contents and an extensive index for finding answers to problems quickly. Many other quick reference features have been added as well. These features include quick step-by-step instructions, lists, tables with fast facts, and extensive cross-references. The book is broken down into both parts and chapters.

Part I, "Exchange Server 2007 Administration Fundamentals," provides an overview of Exchange servers and Exchange clients. Chapter 1 provides an overview of Exchange Server 2007 administration concepts, tools, and techniques. Chapter 2 discusses deploying Exchange Server. Chapter 3 covers Exchange client setup and management. Chapter 4 extends the Exchange client discussion and looks at mobile Microsoft Office Outlook users as well as Exchange Active Sync, Outlook Web Access, and Outlook Anywhere. With more and more users working on the road or from home, this chapter helps ensure that you can give these mobile users the best support possible.

In Part II, "Exchange Server 2007 Administration Essentials," I cover the fundamental tasks you need for Exchange Server administration. Chapter 5 details how Exchange environments are organized, how information is stored in Exchange Server, and how Exchange Server works. The chapter also explores Exchange message queues and Exchange Server service management. Chapter 6 discusses Windows PowerShell and Exchange Management Shell, providing the essential background for using these powerful command-line environments for Exchange Server administration. Chapter 7

takes a look at creating and managing users and contacts. You'll learn all about Exchange aliases, enabling and disabling exchange mail for individual users, forwarding mail offsite, and more. Chapter 8 discusses mailbox administration, including techniques for configuring special-purpose resource mailboxes, moving mailboxes, and configuring mailbox delivery restrictions. In Chapter 9, you'll find a detailed discussion of how to use distribution groups and address lists. You'll also learn how to manage these resources. The final chapter in this part covers implementing Exchange security.

In Part III, "Server and Group Administration," I discuss advanced tasks for managing and maintaining Exchange organizations. Chapter 11 provides the essentials for managing the Exchange information store, implementing local continuous replication, managing storage groups, and using full-text indexing. Chapter 12 examines administration of mailbox and public folder databases. The chapter also covers how to recover disconnected mailboxes and deleted messaging items. Chapter 13 discusses how you can use messaging resource management to help retain messaging content that your organization may need for business or legal reasons and how to delete messages that are no longer needed. Chapter 14 looks at how you can use public folders in the enterprise.

Chapter 15 provides a comprehensive discussion of deploying and managing Hub Transport servers and Edge Transport servers. The chapter examines SMTP connectors, Active Directory sites, Active Directory links, and connecting to Exchange 2000 and Exchanged 2003 routing groups. The chapter also examines configuring EdgeSync subscriptions, journal rules, transport rules, and antispam features. Chapter 16 provides a comprehensive discussion of deploying and managing Client Access servers. The chapter examines HTTP virtual servers, POP3, IMAP4, and Outlook Anywhere. The chapter also examines configuring Exchange Server features for mobile devices including Autodiscovery, Direct Push, Exchange ActiveSync Mailbox Policy, Remote Device Wipe, Password Recovery, Direct File Access, Remote File Access, and WebReady Document Viewing.

Part IV, "Exchange Server 2007 Optimization and Maintenance," discusses optimization and maintenance. Chapter 17 discusses troubleshooting essentials as well as Exchange maintenance, monitoring, and queuing. You'll learn key techniques for using message tracking, protocol logging, and connectivity logging for troubleshooting. You'll also learn techniques for automated monitoring and managing Exchange message queues—both of which can help ensure that your Exchange organization runs smoothly. Finally, Chapter 18 details how to back up and restore Exchange Server. You'll learn key techniques that can help you reliably back up and, more important, recover Exchange Server in case of failure.

## **Conventions Used in This Book**

I've used a variety of elements to help keep the text clear and easy to follow. You'll find code terms and listings in monospace type, except when I tell you to actually type a command. In that case, the command appears in **bold** type. When I introduce and define a new term, I put it in *italics*.

Other conventions include:

- **Notes** To provide details on a point that needs emphasis.
- Best Practices To examine the best technique to use when working with advanced configuration and administration concepts.
- Cautions To warn you of potential problems you should look out for.
- More Info To provide more information on the subject.
- **Real World** To provide real-world advice when discussing advanced topics.
- Security Alerts To point out important security issues.
- **Tips** To offer helpful hints or additional information.

I truly hope you find that Microsoft Exchange Server 2007 Administrator's Pocket Consultant, Second Edition provides everything you need to perform essential administrative tasks as quickly and efficiently as possible. You're welcome to send your thoughts to me at williamstanek@aol.com, or visit http://www.williamstanek.com/. Thank you.

# Support

Every effort has been made to ensure the accuracy of this book. Microsoft Press provides corrections for books through the World Wide Web at the following address: <a href="http://www.microsoft.com/mspress/support/">http://www.microsoft.com/mspress/support/</a>.

If you have comments, questions, or ideas about this book, please send them to Microsoft Press using either of the following methods:

Postal Mail:

Microsoft Press

Attn: Editor, Microsoft Exchange Server 2007 Administrator's Pocket Consultant, Second Edition

One Microsoft Way

Redmond, WA 98052-6399

F-mail:

mspinput@microsoft.com

Please note that product support isn't offered through the mail addresses. For support information, visit Microsoft's Web site at <a href="http://support.microsoft.com/">http://support.microsoft.com/</a>.

# Chapter 3

# Managing Microsoft Exchange Server 2007 Clients

As a Microsoft Exchange administrator, you need to know how to configure and maintain Exchange clients. With Microsoft Exchange Server 2007, you can use any mail client that supports standard mail protocols. For ease of administration, however, you'll want to choose a specific client for on-site users as a standard and supplement it with a specific client for off-site or mobile users. The on-site and off-site clients can be the same. I recommend focusing on Microsoft Windows Mail, Microsoft Office Outlook 2007, and Outlook Web Access. Each client supports a slightly different set of features and messaging protocols, and each client has its advantages and disadvantages, including the following:

- With Outlook 2007, you get a full-featured client that on-site, off-site, and mobile users can use. Outlook 2007 is part of the 2007 Microsoft Office system of applications, and is the only mail client spotlighted here that features full support for the latest messaging features in Exchange Server. Corporate and workgroup users often need its rich support for calendars, scheduling, voice mail, and e-mail management.
- With Windows Mail, you get a lightweight client that's best suited for off-site or mobile users. Windows Mail is the replacement for Outlook Express and is installed by default with Windows Vista. Although Windows Mail supports standard messaging protocols for POP3 and IMAP4, the client doesn't support HTTP mail, calendars, scheduling, voice mail, or key messaging features of Exchange Server. Windows Mail is, however, fairly easy to configure.
- With Outlook Web Access, you get a mail client that you can access securely through a standard Web browser. With Microsoft Internet Explorer 5.0 or later, Outlook Web Access supports most of the features found in Outlook 2007, including calendars, scheduling, and voice mail. With other browsers, the client functionality remains the same, but some features, such as voice mail, might not be supported. You don't need to configure Outlook Web Access on the client, and it's ideal for users who want to access e-mail while away from the office.

Outlook 2007 is the most common Exchange client for corporate and workgroup environments. With the Outlook Anywhere feature of Exchange, which eliminates the need for a virtual private network (VPN) to securely access Exchange Server over the Internet by using a remote procedure call (RPC) over Hypertext Transfer Protocol (HTTP) connection, Outlook 2007 might also be your client of choice for off-site and

mobile users. The catch with Outlook Anywhere is that the feature is not enabled by default, requires additional components, and is supported only when Exchange Server 2007 is running on Microsoft Windows Server 2003 or later releases of Windows Server

Windows Mail and Outlook Web Access, on the other hand, aren't designed for corporate users and are really meant for off-site or mobile users. Both clients are easy to configure and require relatively little back-end configuration. In fact, you can quickly and easily configure Exchange Server to work with these clients.

This chapter shows you how to manage Outlook 2007 and Windows Mail. Chapter 4, "Managing Mobile Messaging Users," describes using Outlook 2007, Outlook Web Access, and Outlook Anywhere.

## **Configuring Mail Support for Outlook 2007** and Windows Mail

You can install both Outlook 2007 and Windows Mail as clients on a user's computer. The following sections look at these topics:

- Configuring Outlook 2007 and Windows Mail for the first time
- Adding Internet mail accounts to Outlook 2007 and Windows Mail
- Reconfiguring Outlook 2007 mail support
- Setting advanced mail options

## Configuring Outlook 2007 for the First Time

You can install Outlook 2007 as a stand-alone product or as part of the 2007 Office system. Outlook 2007 can be used to connect to the following types of e-mail servers:

- Microsoft Exchange Server Connects directly to Exchange Server; best for users who are connected to the organization's local area network (LAN). Users will have full access to Exchange Server. If users plan to connect to Exchange Server using Outlook Anywhere, this is the option to choose as well. With Exchange Server, users can check mail on an e-mail server and download the mail to their inbox. They can access any private or public folders to which they have been granted permissions.
- POP3 Connects to Exchange or another Post Office Protocol 3 (POP3) e-mail server through the Internet; best for users who are connecting from a remote location, such as a home or a remote office, using dial-up or broadband Internet access. With POP3, users can check mail on an e-mail server and download it to their inboxes. Users can't, however, synchronize mailbox folders or access private or public folders on the server. By using advanced configuration settings, the user can elect to download the mail and leave it on the server for future use.

By leaving the mail on the server, the user can check mail on a home computer and still download it to an office computer later.

- IMAP4 Connects to Exchange or another Internet Message Access Protocol Version 4 (IMAP4) e-mail server through the Internet; best for users who are connecting from a remote location, such as a home or a remote office, using dial-up or broadband Internet access. Also well suited for users who have a single computer, such as a laptop, that they use to check mail both at the office and away from it. With IMAP4, users can check mail on an e-mail server and synchronize mailbox folders. Users can also download only message headers and then access each e-mail individually to download it. Unlike POP3, IMAP4 has no option to leave mail on the server. IMAP4 also lets users access public and private folders on an Exchange server.
- HTTP Connects to an HTTP e-mail server, such as MSN Hotmail, through the Internet; best as an additional e-mail configuration option. Here, users can have an external e-mail account with a Web-based e-mail service that they can check in addition to corporate e-mail.
- Additional Server Types Connects to a third-party mail server or other types of mail servers. If your organization has multiple types of mail servers, including Exchange Server, you'll probably want to configure a connection to Exchange Server first and then add additional e-mail account configurations later.

Unlike earlier releases of Outlook, Outlook 2007 is fairly easy to configure. To begin, log on to the computer as the user whose e-mail you are configuring. If the computer is part of a domain, you should log on using the user's domain account. If you are configuring e-mail for use with a direct Exchange Server connection rather than a POP3, IMAP4, or HTTP connection, you should ensure that the user's mailbox has been created. If the user's mailbox has not been created, auto-setup will fail, as will the rest of the account configuration.

**Note** You can configure both Outlook 2007 and Windows Mail on the same computer. If you configure Windows Mail after configuring Outlook 2007, Windows Mail assumes you may be migrating from Outlook 2007 to Windows Mail and offers to import Outlook mail after you complete the initial e-mail setup. If you configure Outlook 2007 after configuring Windows Mail, Outlook 2007 does not offer to import mail from Windows Mail. If you want to import mail from Windows Mail or another program to Outlook 2007, you'll need to use the Import And Export Wizard, which you can start by selecting File and then clicking Import And Export.

The first time you start Outlook 2007, the application runs the Outlook 2007 Startup Wizard. You can use the Startup Wizard to configure e-mail for Exchange Server, POP3, IMAP4, and HTTP mail servers, as discussed in the sections that follow.

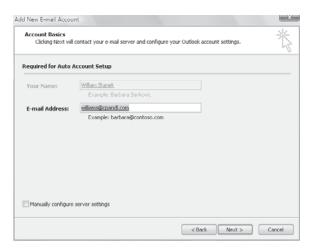
#### First-Time Configuration: Connecting to Exchange Server

You can use the Startup Wizard to configure e-mail for Exchange Server in Outlook 2007 by completing the following steps:

1. Start Outlook 2007 and click Next on the Welcome page.

**Note** If you've previously configured Outlook Express or Windows Mail, you'll see the E-Mail Upgrade Options page. You can then elect to upgrade from or not upgrade from Outlook Express or Windows Mail. If you elect to upgrade, Outlook 2007 will attempt to import e-mail messages, address books, and settings from the e-mail programs detected during initial setup.

- 2. When prompted as to whether you would like to configure an e-mail account, verify that Yes is selected, and then click Next.
- **3.** The next page of the wizard varies depending on the computer's current configuration:
  - ☐ For computers that are part of a domain and for users that have an existing Exchange Server mailbox, the Startup Wizard uses the new Auto Account Setup feature to automatically discover the required account information, as shown in Figure 3-1.
  - For computers that are part of a domain and for users for which you have not created an Exchange mailbox, you must exit the wizard by clicking Cancel, create the user's Exchange mailbox, and then restart Outlook 2007 to restart the Startup Wizard.
  - ☐ For computers that are part of a workgroup or for which you are logged on locally, Outlook 2007 assumes that you want to configure the user to use an Internet e-mail account. You must next enter the user's account name, e-mail address, and password. Then type and confirm the user's password.
- 4. When you click Next, the Startup Wizard, taking advantage of the new Auto Account Setup feature, attempts to automatically discover the rest of the information needed to configure the account and then uses the settings to log on to the server. If the auto-configuration and server logon are successful, click Finish, and skip the remaining steps in this procedure. The wizard will then set up the user's Exchange mailbox on the computer as appropriate.
- 5. If auto-configuration is not successful, click Next so that the wizard can attempt to establish an unencrypted connection to the server. If the auto-configuration and server logon are successful this time, click Finish, and then skip the remaining steps in this procedure.



**Figure 3-1** The Microsoft Outlook Startup Wizard automatically fills in your account information when you are logged on to a domain.

- **6.** If auto-configuration fails twice, you'll see a prompt to confirm the user's e-mail address. If the e-mail address is incorrect, change it to the correct one, and then click Retry. If the auto-configuration and server logon are successful this time, click Finish, and then skip the remaining steps in this procedure.
- 7. If all attempts at auto-configuration fail, you can try to configure settings manually. The wizard automatically selects the Manually Configure Server Settings check box. Click Next. On the Choose E-Mail Service page, select Internet E-Mail, Microsoft Exchange, or Other. Use Other to configure Outlook 2007 to connect to the Outlook Mobile Service. Click Next. On the next wizard page, complete the necessary information for the type of e-mail service you selected. If necessary, click More Settings, and then use the Properties dialog box provided to configure the additional required settings. When you are finished, click OK to close the Properties dialog box, and then click Finish to complete the mail configuration.

#### First-Time Configuration: Connecting to Internet E-mail Servers

When a user is logged on to a domain, Outlook 2007 will automatically attempt to configure itself for use with the user's Exchange mailbox as part of its initial configuration. This configuration works for internal users but not for remote users who need to access Exchange using POP3 or IMAP4. For these users, you can complete the first-time configuration of Outlook 2007 by completing the following steps:

- 1. In the Startup Wizard, when you are prompted as to whether you would like to configure an e-mail account, verify that Yes is selected, and then click Next.
- 2. Select the Manually Configure Server Settings Or Additional Server Types check box, and then click Next.

- 3. On the Choose E-Mail Service page, select Internet E-Mail and then click Next.
- **4.** In the Your Name text box, type the name that will appear in the From field of outgoing messages for this user, such as **William Stanek**.
- 5. In the E-Mail Address text box, type the e-mail address of the user. Be sure to type the e-mail user name as well as the domain name, such as williams@cpandl.com.
- **6.** From the Account Type list, select the type of protocol to use for the incoming mail server as POP3, IMAP4, or HTTP. The advantages and disadvantages of these protocols are as follows:
  - POP3 is used to check mail on an e-mail server and download it to the user's inbox. The user can't access private or public folders on the server. By using advanced configuration settings, the user can elect to download the mail and leave it on the server for future use. By leaving the mail on the server, the user can check mail on a home computer and still download it to an office computer later.
  - □ IMAP4 is used to check mail on an e-mail server and download message headers. The user can then access each e-mail individually and download it. Unlike POP3, IMAP4 has no option to leave mail on the server. IMAP4 also lets users access public and private folders on an Exchange server. It is best suited for users who have a single computer, such as a laptop, that they use to check mail both at the office and away from it.
  - □ HTTP is used to check mail on a Web-based e-mail server, such as Hotmail or MSN. The user can then access e-mail through Outlook 2007 instead of through a Web browser.
- 7. If you select POP3 or IMAP4, you must enter the fully qualified domain name for the incoming and outgoing mail servers. Although these entries are often the same, some organizations have different incoming and outgoing mail servers. If you are not certain of your mail servers' fully qualified domain names, contact your network administrator.

**Note** If you're connecting to Exchange with POP3 or IMAP4, enter the fully qualified domain name for the Exchange server instead of the host name. For example, you would use MailServer.cpandl.com instead of MailServer.

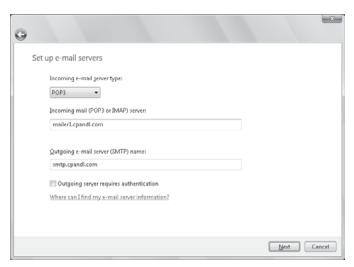
- **8.** If you select HTTP, a server URL is required. With Hotmail or MSN, the required URL is entered for you. With other services, you must enter the required URL.
- Under Logon Information, type the user's log on name and password. If the mail server requires secure logon, select the Require Logon Using Security Password Authentication check box.

- 10. To verify the settings, click Test Account Settings. Outlook 2007 will then send a test message to the specified mail server. If the test fails, note the errors and make corrections as necessary.
- 11. If necessary, click More Settings, and then use the Properties dialog box provided to configure the additional required settings. When you are finished, click Next, and then click Finish to complete the configuration. If other e-mail applications are configured on the computer, the Windows Mail Import Wizard is started and you have the option of importing the user's messages and address book.

## **Configuring Windows Mail for the First Time**

Windows Mail is installed with Windows Vista. It runs the Internet Connection Wizard the first time you start the application. You configure the user's Internet connection for startup by completing the following steps:

- In the Display Name text box, type the name that will appear in the From field of outgoing messages for this user, such as William Stanek. Click Next.
- 2. Type the e-mail address of the user. Be sure to type the e-mail user name as well as the domain name, such as williams@cpandl.com. Click Next.
- 3. As shown in Figure 3-2, select the type of protocol to use for the incoming mail server as POP3 or IMAP4. The advantages and disadvantages of these protocols are as follows:
  - POP3 is used to check mail on an e-mail server and download it to the user's inbox. The user can't access private or public folders on the server. By using advanced configuration settings, the user can elect to download the mail and leave it on the server for future use. By leaving the mail on the server, the user can check mail on a home computer and still download it to an office computer later.
  - ☐ IMAP4 is used to check mail on an e-mail server and download message headers. The user can then access each e-mail individually and download it. Unlike POP3, IMAP4 has no option to leave mail on the server. IMAP4 also lets users access public and private folders on an Exchange server. It is best suited for users who have a single computer, such as a laptop, that they use to check mail both at the office and away from it.



**Figure 3-2** Specify incoming and outgoing mail server options with the Internet Connection Wizard.

4. If you select POP3 or IMAP4, you must enter the fully qualified domain name for the incoming and outgoing mail servers. Although these entries are often the same, some organizations have different incoming and outgoing mail servers. If you are not certain of your mail servers' fully qualified domain names, contact your network administrator.

**Note** If you're connecting to Exchange with POP3 or IMAP4, enter the fully qualified domain name for the Exchange server instead of the host name. For example, you would use MailServer.cpandl.com instead of MailServer.

If the mail server requires a user name and password when a user sends mail in addition to when a user retrieves mail, select the Outgoing Server Requires Authentication check box. Click Next.

**Note** To enhance security, most mail servers should require a user name and password for both sending and receiving mail. If a password isn't required for sending mail, the mail server may be vulnerable to exploitation.

6. On the Internet Mail Logon page, type the account name and password for the user for logging on to the POP3 or IMAP4 server, or have the user type this information. The account name is usually the same as the e-mail user name. For some mail servers, however, you might need to enter the name of the domain as well. You type this information in the form: <code>domain\e-mail\_alias</code>, such as technology\williams. In some cases, you might need to type this information in the form: <code>domain/e-mail\_alias</code>, such as technology/williams.

7. Click Next, and then click Finish to complete the configuration. If other e-mail applications are configured on the computer, the Windows Mail Import Wizard is started and you have the option of importing the user's messages and address book.

## Configuring Outlook 2007 for Exchange

If you didn't configure Outlook 2007 to use Exchange Server the first time it was started, don't worry: You can change the Outlook 2007 configuration to use Exchange. It does take a bit of extra work, however.

To get started, you should close Outlook 2007, if it is started, and then follow these steps to configure Outlook 2007 to use Exchange:

- Start the Mail utility. Click Start, and then click Control Panel. In Control Panel, click Classic View and then double-click Mail. If you are using a 64-bit operating system, the Mail utility is listed under the 32-bit Control Panel. In Control Panel, click Classic View, double-click 32-Bit Control Panel, and then double-click Mail.
- 2. In the Mail Setup-Outlook dialog box, click E-Mail Accounts. The Accounts Settings dialog box appears.
- 3. In the Account Settings dialog box, the E-Mail tab is selected by default. Click New.
- On the Choose E-Mail Service page, select Microsoft Exchange, POP3, IMAP, Or HTTP and then click Next.
- **5.** Follow steps 3–7 outlined previously in the section of this chapter entitled "First-Time Configuration: Connecting to Exchange Server."
- **6.** When you finish the previous procedure, close the Mail Setup–Outlook dialog box, and then start Outlook 2007. If you elected to use a local copy of the user's mailbox (as per the default configuration), Outlook 2007 begins creating this local copy. The creation process can take several minutes.

# Adding Internet Mail Accounts to Outlook 2007 and Windows Mail

Through e-mail account configuration, Outlook 2007 supports only one Exchange Server account at a time. If you need access to multiple Exchange mailboxes, you must configure access to these mailboxes as discussed in the section "Accessing Multiple Exchange Server Mailboxes" later in the chapter.

Although you can configure only one Exchange e-mail account at a time, both Outlook 2007 and Windows Mail allow you to retrieve mail from multiple Internet servers. For example, you could configure Outlook 2007 to check mail on the corporate Exchange server, a personal account on Earthlink, and a personal account on MSN Hotmail.

#### Adding Internet Mail Accounts in Outlook 2007

You add Internet mail accounts to Outlook 2007 by completing the following steps:

- 1. Display the Account Settings dialog box by selecting Tools and then selecting Account Settings.
- In the Account Settings dialog box, the E-Mail tab is selected by default. Click New.
- On the Choose E-Mail Service page, select Microsoft Exchange, POP3, IMAP, Or HTTP and then click Next.
- **4.** Follow steps 2–11 outlined previously in the section of this chapter entitled "First-Time Configuration: Connecting to Internet E-mail Servers."

#### Adding Internet Mail Accounts in Windows Mail

With Windows Mail, you add Internet mail accounts by completing the following steps:

- 1. On the Tools menu, click Accounts. In the Internet Accounts dialog box, click Add.
- 2. Select E-Mail Account as the account type, and then click Next.
- **3.** Follow the steps outlined previously in the section of this chapter entitled "Configuring Windows Mail for the First Time."

### Repairing and Changing Outlook 2007 Mail Accounts

When you first configure Outlook 2007 on a computer, you can configure it to connect to an Exchange Server, Internet e-mail, or other e-mail server. With Exchange Server, the underlying Mailbox server is transparent to users—they are connected automatically to the appropriate Mailbox server. If a user's mailbox is moved to a different server within the Exchange organization, the user is connected to this server automatically the next time he or she starts Outlook 2007. If, for some reason, a user has a problem connecting to Exchange Server or needs to get updated configuration settings, you can accomplish this with a repair operation. Repairing the user's account restarts the Auto Account Setup feature.

With non-Exchange servers, access to e-mail very much depends on the account and server configuration remaining the same. If the account or server configuration changes, the account configuration in Outlook 2007 must be updated. The easiest way to do this is with a repair operation.

To start a repair, follow these steps:

- 1. Log on as the domain account of the user for which you are repairing e-mail.
- 2. In Outlook 2007, display the Account Settings dialog box by selecting Tools, and then selecting Account Settings.
- 3. In the Account Settings dialog box, the E-Mail tab lists all currently configured e-mail accounts by name. Select the account to repair, and then click Repair.

- **4.** On the Auto Account Setup page, check the account settings. With Exchange accounts for domain users, you cannot change the displayed information. With other accounts, you can modify the user's e-mail address and password, which may be necessary.
- 5. When you click Next, the Repair E-Mail Account Wizard will contact the mail server and try to determine the correct account settings. If the auto-configuration and server logon are successful, click Finish. Skip the remaining steps in this procedure.
- **6.** If auto-configuration is not successful, click Next so that the wizard can attempt to establish an unencrypted connection to the server. If the auto-configuration and server logon are successful this time, click Finish, and then skip the remaining steps in this procedure.
- 7. If auto-configuration fails twice, you can try to configure settings manually. Select the Manually Configure Settings check box, and then click Next.
- 8. Use the fields provided to update the mail account configuration. If you need to configure additional settings beyond the user, server, and logon information, click More Settings, and then use the Properties dialog box provided to configure the additional required settings. When you are finished, click OK to close the Properties dialog box.
- 9. Check the new settings by clicking Test Account Settings.
- 10. Click Next, and then click Finish.

In some cases, if you've incorrectly configured Exchange, you might not be able to start Outlook 2007 and access the Account Settings dialog box. In this case, you can repair the settings using the following procedure:

- Start the Mail utility. Click Start, and then click Control Panel. In Control Panel, click Classic View and then double-click Mail. If you are using a 64-bit operating system, the Mail utility is listed under the 32-Bit Control Panel. In Control Panel, click Classic View, double-click 32-Bit Control Panel and then double-click Mail.
- In the Mail Setup-Outlook dialog box, click E-Mail Accounts. The Accounts Settings dialog box appears.
- 3. In the Account Settings dialog box, the E-Mail tab is selected by default. Click the incorrectly configured Exchange account and then do the following:
  - Click Change to modify the Exchange settings using the techniques discussed previously.
  - Click Remove to remove the Exchange settings so that they are no longer used by Outlook 2007.
- 4. When you are finished, close the Mail Setup–Outlook dialog box, and then start Outlook 2007

For POP3, IMAP4, and HTTP, you can change a user's e-mail configuration at any time by completing the following steps:

- 1. In Outlook 2007, display the Account Settings dialog box by selecting Tools, and then selecting Account Settings.
- 2. In the Account Settings dialog box, the E-Mail tab lists all currently configured e-mail accounts by name. Select the account you want to work with, and then click Change.
- 3. Use the fields provided to update the mail account configuration. If you need to configure additional settings beyond the user, server, and logon information, click More Settings, and then use the Properties dialog box provided to configure the additional required settings. When you are finished, click OK to close the Properties dialog box.
- 4. Check the new settings by clicking Test Account Settings.
- 5. Click Next, and then click Finish.

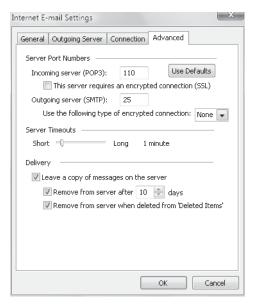
# **Leaving Mail on the Server with POP3**

If the user connects to an Internet e-mail server, an advantage of POP3 is that it lets the user leave mail on the server. By doing this, the user can check mail on a home computer and still download it to an office computer later.

### Leaving Mail on the Server: Outlook 2007

With Outlook 2007, you can configure POP3 accounts to leave mail on the server by completing the following steps:

- 1. Start Outlook 2007. Then, on the Tools menu, click Account Settings.
- 2. In the Account Settings dialog box, select the POP3 mail account you want to modify, and then click Change.
- 3. Click More Settings to display the Internet E-Mail Settings dialog box.
- 4. In the Internet E-Mail Settings dialog box, click the Advanced tab, as shown in Figure 3-3.



**Figure 3-3** Use the Advanced tab to configure how and when mail should be left on the server.

- **5.** Use the options below Delivery to configure how and when mail should be left on the server. To enable this option, select the Leave A Copy Of Messages On The Server check box. The additional options depend on the client configuration. Options you might see include the following:
  - □ **Remove From Server After N Days** Select this option if you're connecting to an Internet service provider (ISP) and want to delete messages from the server after a specified number of days. By deleting ISP mail periodically, you ensure that your mailbox size doesn't exceed your limit.
  - □ Remove From Server When Deleted From "Deleted Items" Select this option to delete messages from the server when you delete them from the Deleted Items folder. You'll see this option with Internet-only Outlook 2007 configurations.
- **6.** Click OK when you've finished changing the account settings.
- Click Next, and then click Finish. Click Close to close the Account Settings dialog box.

## Leaving Mail on the Server: Windows Mail

With Windows Mail, you can configure POP3 accounts to leave mail on the server by completing the following steps:

- 1. Start Windows Mail. Then, on the Tools menu, click Accounts.
- 2. Select the POP3 mail account you want to modify, and then click Properties.
- **3.** In the Properties dialog box, click the Advanced tab.
- **4.** Use the options below Delivery to configure how and when mail should be left on the server. To enable this option, select Leave A Copy Of Messages On The Server. The additional options depend on the client configuration. Options you might see include the following:
  - □ **Remove From Server After N Days** Select this option if you're connecting to an ISP and want to delete messages from the server after a specified number of days. By deleting ISP mail periodically, you ensure that your mailbox size doesn't exceed your limit.
  - □ **Remove From Server When Deleted From "Deleted Items"** Select this option to delete messages from the server when you delete them from the Deleted Items folder. You'll see this option with Internet-only Outlook 2007 configurations.
- 5. Click OK, and then click Close.

# Checking Private and Public Folders with IMAP4 and UNIX Mail Servers

With IMAP4, you can check public and private folders on a mail server. This option is enabled by default, but the default settings might not work properly with UNIX mail servers.

## **Checking Folders: Outlook 2007**

With Outlook 2007, you can check or change the folder settings used by IMAP4 by completing the following steps:

- 1. Start Outlook 2007. Then, on the Tools menu, click Account Settings.
- 2. In the Account Settings dialog box, select the IMAP4 mail account you want to modify, and then click Change.
- 3. Click More Settings to display the Internet E-Mail Settings dialog box.
- **4.** In the Internet E-mail Settings dialog box, click the Advanced tab, as shown in Figure 3-4.

- **5.** If the account connects to a UNIX mail server, enter the path to the mailbox folder on the server, such as **williams/mail**. Don't end the folder path with a forward slash (/), and then click OK.
- 6. Click Next, and then click Finish.

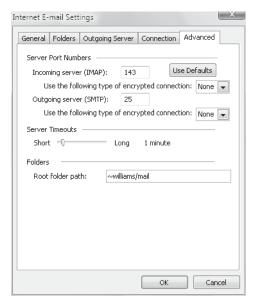


Figure 3-4 Use the Advanced tab to configure how folders are used with IMAP4 mail accounts

## **Checking Folders: Windows Mail**

With Windows Mail, you can check or change the folder settings used by IMAP4 by completing the following steps:

- 1. Start Windows Mail. Then, on the Tools menu, click Accounts.
- 2. Select the IMAP4 mail account you want to modify, and then click Properties.
- **3.** In the Properties dialog box, select the IMAP4 tab.
- **4.** If the account connects to a UNIX mail server, enter the path to the mailbox folder on the server, such as **~williams/mail**. Don't end the folder path with a forward slash (/).
- **5.** To automatically check for new messages in all public, private, and hidden folders, make sure the Check For New Messages In All Folders check box is selected.

- 6. To store sent items, draft messages, deleted items, and junk e-mail on the IMAP4 server, select the Store Special Folders On IMAP4 Server check box, and then type the name for these folders. The default names are Sent Items, Drafts, Deleted Items, and Junk E-Mail, respectively.
- 7. Click OK, and then click Close.

# Managing the Exchange Server Service in Outlook 2007

Whenever you use Outlook 2007 to connect to Exchange Server, you can use the Exchange Server Service to optimize the way mail is handled. This service has many advanced configuration and management options, including those for the following:

- E-mail delivery and processing
- Remote mail
- Scheduled connections
- Multiple mailboxes

Each of these options is examined in the sections that follow.

## Managing Delivery and Processing E-Mail Messages

When Outlook 2007 uses Exchange Server, you have strict control over how e-mail is delivered and processed. Exchange mail can be delivered in one of three ways:

- Server mailboxes
- Server mailboxes with local copies
- Personal folders

Exchange mail can be processed by any of the information services configured for use in Outlook 2007. These information services include the following:

- Microsoft Exchange
- Internet e-mail

Let's look at how you use each of these delivery and processing options.

## **Using Server Mailboxes**

Server mailboxes are the default configuration option. With server mailboxes, new e-mail is delivered to a mailbox on the Exchange server, and you can view or receive new mail only when you're connected to Exchange. Server mailboxes are best suited for corporate users with dedicated connections and users who can remotely access Exchange through a dial-up connection or through Outlook Anywhere (RPC over HTTP).

With server mailboxes, you have the option of storing a local copy of e-mail on the user's computer in addition to the e-mail stored on Exchange Server, or you can store

e-mail only on the Exchange server. The default configuration is to use a local copy of the user's mailbox. In most cases, this is a good configuration. You might want to change this configuration if the user's computer has limited hard disk space or if the user doesn't have a dedicated computer. Another reason for changing this configuration is if the user makes use of multiple computers for e-mail and you don't want local copies of mail stored on several different computers.

Changing the configuration doesn't necessarily mean storing e-mail only on the server. Three caching configurations are available:

- **Download Full Items** Downloads the full text of a message, including the header, body, and attachments, at the same time. All messages are fully cached on the user's computer for possible offline use. This option is best when a user is connected directly to the LAN or has a continuous remote access connection over dial-up, wireless, or broadband.
- **Download Headers And Then Full Items** Downloads all message headers first and then full items. When a user opens a message, the message body and any attachments are downloaded. The message is then fully cached on the user's computer for possible offline use. This option lets users quickly see all message headers without having to download the full message text.
- **Download Headers** Downloads only message headers. When a user opens a message, the message body is retrieved. If a user tries to open a message attachment, the attachment is retrieved at that time. Only message headers are cached. The message body and attachments are not cached. Use this option when the user has an unreliable or slow connection.

With any of these caching options, you can also select On Slow Connections Download Only Headers. This additional option downloads only message headers when a slow link is detected. The full item is downloaded when opened. Whether the item is stored depends on the other caching options selected in combination with this option.

**Tip** You can think of local copies as mirror images of the user's mailbox on Exchange Server. Local copies of Exchange mailboxes are stored in .ost files. With Windows Vista, the default location of an .ost file is <code>%LocalAppData%\Microsoft\Outlook</code>, where <code>%LocalAppData%</code> is a user-specific environment variable that points to a user's local application data.

When caching is enabled, you can easily change the caching options by following these steps:

- 1. Start Outlook 2007. Click File, and then click Cached Exchange Mode.
- 2. Select the caching option you want to use. You can select only one caching option at a time.
- To add slow-link detection and handling, select On Slow Connections Download Only Headers.

To configure how server mailboxes and local copies of server mailboxes are used, complete the following steps:

- 1. Log on as the user for whom you are configuring e-mail.
- 2. Start Outlook 2007. Then, on the Tools menu, click Account Settings. The Account Settings dialog box appears.
- **3.** Select the Exchange mail account you want to modify, and then click Change. This starts the Change E-Mail Account Wizard.
- **4.** If the user should store e-mail only on the server, clear the Use Cached Exchange Mode check box. Otherwise, if the user should store e-mail on the server and cache mail locally, select the Use Cached Exchange Mode check box.
- 5. Click Next, and then click Finish.

#### **Using Personal Folders**

An alternative to using server mailboxes is to use personal folders. Personal folders are stored in a file on the user's computer. With personal folders, mail delivered to the user's inbox is no longer stored on the server. Users have personal folders when Outlook 2007 is configured to use Internet e-mail or other e-mail servers. Users might also have personal folders if the auto-archive feature is used to archive messages.

**Real World** Personal folders are stored in .pst files. With Windows Vista, the default location of a .pst file is %LocalAppData%\Microsoft\Outlook, where %LocalAppData% is a user-specific environment variable that points to a user's local application data. Personal folders are best suited for mobile users who check mail through dial-up connections and who might not be able to use a dial-up connection to connect directly to Exchange.

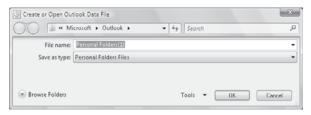
Users with personal folders lose the advantages that server-based folders offer—namely, single-instance storage and the ability to have a single point of recovery in case of failure. In addition, .pst files have many disadvantages. They get corrupted more frequently and, on these occasions, you must use the Inbox Repair Tool to restore the file. If the hard disk on a user's computer fails, you can recover the mail only if the .pst file has been backed up. Unfortunately, most workstations aren't backed up regularly (if at all), and the onus of backing up the .pst file falls on the user, who might or might not understand how to do this.

**Determining the Presence of Personal Folders** You can determine the presence of personal folders by following these steps:

- 1. Start Outlook 2007. On the Tools menu, click Account Settings.
- 2. In the Account Settings dialog box, click the Data Files tab.
- **3.** The location of the data file associated with each e-mail account is listed. If the file name ends in .pst, the account is using a personal folder.

**Creating New or Opening Existing Personal Folders** If personal folders aren't available and you want to configure them, follow these steps:

- 1. Start Outlook 2007. On the Tools menu, click Account Settings.
- 2. In the Account Settings dialog box, click the Data Files tab.
- 3. Click Add. The New Outlook Data File dialog box appears.
- **4.** Office Outlook Personal Folders File (.pst) should be selected by default. Click OK, and the Create Or Open Outlook Data File dialog box appears, as shown in Figure 3-5.



**Figure 3-5** Use the Create Or Open Outlook Data File dialog box to search for an existing .pst file or to create a new one.

- 5. You can now create a new .pst file or open an existing .pst file:
  - □ To create a new .pst file in the default folder, type the file name in the text box provided, and then click OK. In the Create Microsoft Personal Folders dialog box, specify a password, verify a password for the .pst file, and click OK.
  - □ To create a new .pst file in a nondefault folder, click Browse Folders to expand the dialog box. Browse for the folder you want to use, type the file name in the text box provided, and then click OK. In the Create Microsoft Personal Folders dialog box, specify a password, verify a password for the .pst file, and click OK.
  - □ To open an existing .pst file, click Browse Folders to expand the dialog box. Browse to the folder containing the .pst file. Select the .pst file, and then click OK. In the Personal Folders dialog box, you can use the options provided to change the current password or compact the personal folder, and then click OK.

**Note** It is important to be aware that Exchange Server does not ship with any password recovery utility for .pst files. If a user sets a password on a .pst file and forgets it, the Exchange administrator has no way to reset it. You might find third-party vendors who make password-cracking or recovery tools, but they are not guaranteed to work and they are not supported by Microsoft.

**6.** Click Close. The personal folder you've selected or created is displayed in the Outlook 2007 folder list. You should see related subfolders as well.

**Delivering Mail to Personal Folders** When you deliver mail to a personal folder, Outlook 2007 saves e-mail messages only locally on your computer. As a result, Outlook 2007 removes the messages from Exchange Server and you can access the messages only on the currently logged-on computer. If you want mail to be delivered to a personal folder, complete the following steps:

- 1. Start Outlook 2007. On the Tools menu, click Account Settings.
- 2. In the Account Settings dialog box, click the Data Files tab.
- Select the .pst file to use in the list of data files provided, and then click Set As Default.
- **4.** When prompted to confirm, click Yes. Click Close.
- **5.** Exit and restart Outlook 2007. Outlook 2007 will now use personal folders.

If you want mail to resume using server-stored mail, complete the following steps:

- 1. Start Outlook 2007. On the Tools menu, click Account Settings.
- 2. In the Account Settings dialog box, click the Data Files tab.
- 3. Select the .ost file to use in the list of data files provided, and then click Set As Default.
- 4. When prompted to confirm, click OK. Click Close.
- 5. Exit and restart Outlook 2007. Outlook 2007 will now use personal folders.

**Backing Up Personal Folders** The Personal Folders Backup Tool is available as a free download on the Microsoft Office Online Web site. Be sure to exit Outlook 2007 before installing this tool. After you download and install this backup tool, you can back up a user's personal folders by completing the following steps:

- 1. Log on as the user, and then start Outlook 2007.
- 2. In Outlook 2007, on the File menu, click Backup.
- 3. Click Options. Select the check boxes for the personal folders you want to back up.
- **4.** Click Browse. Navigate to the location where you want to save the backup, and then click Open.
- 5. To remind users to create personal folder backups, select the Remind Me To Backup Every ... Days check box, specify the reminder interval, and then click OK.
- 6. Click Save Backup.
- 7. Exit Outlook 2007 so that the backup process can begin.

**Restoring Backed Up Personal Folder Data** After you've created a backup of a personal folder, you can recover any backed up messages or data by following these steps:

1. In Outlook 2007, open the .pst file as discussed in "Creating New or Opening Existing Personal Folders."

**2.** Drag messages or data entries from the backup personal folder to the current personal folder. You'll restore the selected items.

To recover the entire .pst file from backup, follow these steps:

- 1. In Outlook 2007, on the Tools menu, click Account Settings.
- 2. In the Account Settings dialog box, click the Data Files tab. Write down the name and folder location of the damaged .pst file.
- 3. Exit Outlook 2007.
- 4. In Windows Explorer, rename the damaged .pst file.
- In Windows Explorer, copy the backup .pst file to the folder containing the original .pst file.
- 6. In Windows Explorer, give the backup .pst file the original name of the .pst file.
- 7. Restart Outlook 2007.

## **Accessing Multiple Exchange Server Mailboxes**

Earlier in the chapter, I discussed how users could check multiple Internet mail accounts in Outlook 2007. You might have wondered whether users could check multiple Exchange mailboxes as well—and they can. Users often need to access multiple Exchange mailboxes for many reasons:

- Help desk administrators might need access to the help desk mailbox in addition to their own mailboxes.
- Managers might need temporary access to the mailboxes of subordinates who are on vacation
- Mailboxes might need to be set up for long-term projects and project members need access to those mailboxes.
- Resource mailboxes might need to be set up for accounts payable, human resources, corporate information, and so on.

Normally, a one-to-one relationship exists between user accounts and Exchange mailboxes. You create a user account and assign a mailbox to it; only this user can access the mailbox directly through Exchange. To change this behavior, you must do the following:

- 1. Log on to Exchange as the owner of the mailbox.
- 2. Delegate access to the mailbox to one or more additional users.
- **3.** Have users with delegated access log on to Exchange and open the mailbox.

The sections that follow examine each of these steps in detail.

#### Logging On to Exchange as the Mailbox Owner

Logging on to Exchange as the mailbox owner allows you to delegate access to the mailbox. Before you can do this, however, you must complete the following steps:

- 1. Create a domain user account for the mailbox, if one doesn't already exist.
- 2. Log on as the user. You'll need to know the account name and password for the domain
- Start Outlook 2007. Make sure that mail support is configured to use Exchange Server. If necessary, configure this support, which creates the mail profile for the user.
- **4.** After you configure Outlook 2007 to use Exchange Server, you should be able to log on to Exchange Server as the mailbox owner.

**Tip** With multiple mailbox users, you should configure the mailbox to deliver mail to the server rather than to a personal folder. In this way, the mail is available to be checked by one or more mailbox users.

#### **Delegating Mailbox Access**

After you've logged on as the mailbox owner, you can delegate access to the mailbox by completing these steps:

- In Outlook 2007, on the Tools menu, click Options. On the Delegates tab, click Add.
- 2. The Add Users dialog box appears, as shown in Figure 3-6. To add users, double-click the name of a user who needs access to the mailbox. Repeat this step as necessary for other users, and then click OK when you're finished.
- 3. In the Delegate Permissions dialog box, assign permissions to the delegates for the Calendar, Tasks, Inbox, Contacts, Notes, and Journal items. The available permissions are as follows:
  - None No permissions
     Reviewer Grants read permission only
     Author Grants read and create permissions
  - **Note** If the user needs total control over the mailbox, you should grant the user Editor permission for all items.

■ **Editor** Grants read, create, and modify permissions

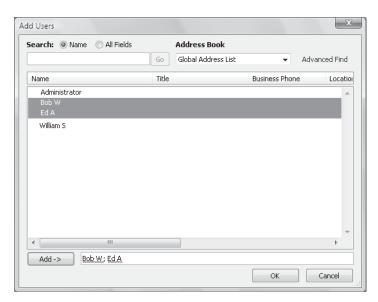


Figure 3-6 Use the Add Users dialog box to delegate access to mailboxes.

- 4. Click OK twice. These changes take place when the user restarts Outlook 2007.
- 5. Delegated users can access the mailbox and send mail on behalf of the mailbox owner. To change this behavior, set folder permissions as described in the section of this chapter entitled "Granting Permission to Access Folders Without Delegating Access."

#### **Opening Additional Exchange Mailboxes**

The final step is to let Exchange Server know about the additional mailboxes the user wants to open. To do this, follow these steps:

- Have the user who wants access to additional mailboxes log on and start Outlook 2007.
- 2. In Outlook 2007, on the Tools menu, click Account Settings.
- 3. Select the Microsoft Exchange Server account, and then click Change.
- 4. Click More Settings to display the Microsoft Exchange Server dialog box.
- **5.** In the Change E-Mail Account Wizard, click More Settings.
- **6.** In the Microsoft Exchange dialog box, on the Advanced tab, click Add. Then type the name of a mailbox to open. Generally, this is the same as the mail alias for the user or account associated with the mailbox. Click OK, repeat this step to add other mailboxes, and click OK again.

- 7. Click Next, and then click Finish.
- Click Close. The additional mailboxes are displayed in the Outlook 2007 folder list.

## Granting Permission to Access Folders Without Delegating Access

When a mailbox is stored on the server, you can grant access to individual folders in the mailbox. Granting access in this way allows users to add the mailbox to their mail profiles and work with the folder. Users can perform tasks only for which you've granted permission.

To grant access to folders individually, follow these steps:

 Right-click the folder for which you want to grant access, and then select Change Sharing Permissions. This displays the Permissions tab, as shown in Figure 3-7.



Figure 3-7 Grant access to a folder through the Permissions tab.

- 2. The Name and Permission Level lists display account names and their permissions on the folder. Two special names might be listed:
  - ☐ **Default** Provides default permissions for all users
  - □ **Anonymous** Provides permissions for anonymous users, such as those who anonymously access a published public folder through the Web

- 3. If you want to grant users permission that differs from the default permission, click Add
- 4. In the Add Users dialog box, double-click the name of a user who needs access to the mailbox. Click Add to put the name in the Add Users list. Repeat this step as necessary for other users, and click OK when finished.
- **5.** In the Name and Role lists, select one or more users whose permissions you want to modify. Afterward, use the Roles list to assign permissions or select individual permission items. The roles are defined as follows:
  - □ **Owner** Grants all permissions in the folder. Users with this role can create, read, modify, and delete all items in the folder. They can create subfolders and change permissions on folders as well.
  - □ **Publishing Editor** Grants permission to create, read, modify, and delete all items in the folder. Users with this role can create subfolders as well.
  - □ **Editor** Grants permission to create, read, modify, and delete all items in the folder.
  - □ **Publishing Author** Grants permission to create and read items in the folder, to modify and delete items the user created, and to create subfolders.
  - **Author** Grants permission to create and read items in the folder and to modify and delete items the user created.
  - Nonediting Author Grants permission to create and read items in the folder.
  - □ **Reviewer** Grants read-only permission.
  - □ **Contributor** Grants permission to create items but not to view the contents of the folder.
  - □ **None** Grants no permission in the folder.
- **6.** When you're finished granting permissions, click OK.

## Using Mail Profiles to Customize the Mail Environment

The mail profile used with Outlook 2007 determines which information services are available and how they are configured. A default mail profile is created when you install and configure Outlook 2007 for the first time. This mail profile is usually called Outlook.

The active mail profile defines the service setup for the user who is logged on to the computer. You can define additional profiles for the user as well. You can use these

additional profiles to customize the user's mail environment for different situations. Here are two scenarios:

- A manager needs to check the Technical Support and Customer Support mailboxes only on Mondays when she writes summary reports. On other days, the manager doesn't want to see these mailboxes. To solve this problem, you create two mail profiles: Support and Standard. The Support profile displays the manager's mailbox as well as the Technical Support and Customer Support mailboxes. The Standard profile displays only the manager's mailbox. The manager can then switch between these mail profiles as necessary.
- A laptop user wants to check Exchange mail directly while connected to the LAN. When at home, the user wants to use remote mail with scheduled connections. On business trips, the user wants to use Simple Mail Transfer Protocol (SMTP) and POP3. To solve this problem, you create three mail profiles: On-Site, Off-Site, and Home. The On-Site profile uses the Exchange Server service with a standard configuration. The Off-Site profile configures Exchange Server for remote mail and scheduled connections. The Home profile doesn't use the Exchange information service and uses the Internet mail service instead.

Common tasks you'll use to manage mail profiles are examined in the sections that follow.

## Creating, Copying, and Removing Mail Profiles

You manage mail profiles through the Mail utility. To access this utility and manage profiles, follow these steps:

- Start the Mail utility. Click Start, and then click Control Panel. In Control Panel, click Classic View and then double-click Mail. If you are using a 64-bit operating system, the Mail utility is listed under the 32-bit Control Panel. In Control Panel, click Classic View, double-click 32-Bit Control Panel, and then double-click Mail.
- 2. In the Mail Setup-Outlook dialog box, click Show Profiles.
- 3. As Figure 3-8 shows, you should see a list of mail profiles for the current user. Mail profiles for other users aren't displayed. You can now perform the following actions:
  - ☐ Click Add to create a new mail profile using the Account Settings Wizard.
  - □ Delete a profile by selecting it and clicking Remove.
  - □ Copy an existing profile by selecting it and clicking Copy.
  - □ View a profile by selecting it and clicking Properties.



**Figure 3-8** To add, remove, or edit mail profiles, click Show Profiles to display this dialog box.

## Selecting a Specific Profile to Use on Startup


You can configure Outlook 2007 to use a specific profile on startup or to prompt for a profile to use. To start with a specific profile, follow these steps:

- Start the Mail utility. Click Start, and then click Control Panel. In Control Panel, click Classic View and then double-click Mail. If you are using a 64-bit operating system, the Mail utility is listed under the 32-bit Control Panel. In Control Panel, click Classic View, double-click 32-Bit Control Panel, and then double-click Mail.
- 2. In the Mail Setup-Outlook dialog box, click Show Profiles.
- **3.** Select Always Use This Profile, and then use the drop-down list to choose the startup profile. Click OK.

To prompt for a profile before starting Outlook 2007, follow these steps:

- Start the Mail utility. Click Start, and then click Control Panel. In Control Panel, click Classic View and then double-click Mail. If you are using a 64-bit operating system, the Mail utility is listed under the 32-bit Control Panel. In Control Panel, click Classic View, double-click 32-Bit Control Panel, and then double-click Mail.
- 2. In the Mail Setup-Outlook dialog box, click Show Profiles.
- 3. Select Prompt For A Profile To Be Used, and then click OK.

The user will be prompted for a profile the next time Outlook 2007 is started.



## Index

139, 217

Numerics	add-ExchangeAdministrator cmdlet, 255
32-bit processors, 5	add-MailboxPermission cmdlet, 202
I/O performance for Mailbox servers, 24	Add or Remove Programs, managing roles
64-bit processors, 5	with, 41
I/O performance for Mailbox servers, 24	add-PublicFolderClientPermission cmdlet, 355
A	Add/Remove Self As Member permission,
About page (Outlook Web Access), 76, 78	251
accepted domains, 404-408	Address Book feature (Outlook Web
changing type and identifier, 407	Access), 76
creating, 406–407	Address Book Search feature (Outlook Web
removing, 408	Access), 76
access to mailboxes. See permissions for	address books, managing, 237-244
mailboxes	address books, offline, 237-244
accessibility of Outlook Web Access, 77	changing server for, 243
account management events, auditing, 258	configuring clients to use, 240
Account Settings dialog box, 52, 53	configuring for remote access, 445-447
accounts. See users	creating, 238
active clustered Mailbox servers	default for mailbox databases, setting, 290
Exchange Server installation and, 9	deleting, 243
installing and deploying new, 35	no need to replicate, 33
Active Directory, 13, 15–17	properties of, 241
Global Catalogs, 109, 211	rebuilding, assigning times for, 240
integrating multiple Exchange Server	rebuilding manually, 241
versions, 30	setting default, 241
integrating roles with, 27-29	address lists, managing, 105, 230-237.
multimaster replication, 108	See also address books, managing
site-based routing, 97–99	configuring clients to use, 234
Active Directory Cleanup Wizard, 19	creating and applying, 231-233
Active Directory data store, 108-109	custom mailbox attributes, defining, 191
Active Directory IP site links, 98, 303, 362	domain-wide configuration and updates,
viewing and managing details, 364	235
Active Directory layer, Exchange Server	editing lists, 235
2007, 3	hiding groups from, 226
Active Directory site details, 362	hiding mailboxes from, 191
Active Directory Users and Computers,	renaming and deleting lists, 237
assigning permissions with,	using default lists, 230
249-250	administration groups, predefined, 246-249
active mail profile. See mail profiles	administration of Exchange Server 2007,
ActiveSync. See Exchange Server ActiveSync	95-120
Add A Recipient To The To Field Addresses	data storage, understanding, 108-116
action (transport rules), 398	license validation, 95-96
add-ADPermission cmdlet, 203, 356	organizations, understanding, 97-108
add-DistributionGroupMember cmdlet	configuration containers 100–108

site-based routing, 97-99

responsibility for backup and recovery, 531	Allow External Out-Of-Office Messages options (remote domains), 417
services, 116-120	Allow Impersonation To Personal Exchange
configuring recovery of, 119	Info permission, 252
configuring startup of, 118	Allow Non-Provisionable Devices setting
starting, stopping, and pausing, 117	(mailbox policy), 464
administration of mailboxes, 181–189,	Allow None (out-of-office messages), 417
181-207	Allow Simple Password setting (mailbox
configuring mailbox properties,	policy), 465
199–207	allowed lists, global, 428
management essentials, 189–192	Allowed To Authenticate permission, 252
moving mailboxes, 192–198	alternate location, restoring to, 546
special-purpose mailboxes, 181–189	anonymous authentication or permissions
forwarding mailboxes, 188–189	HTTP virtual servers, 440
linked mailboxes, 186–188	for mailboxes, 66
room and equipment mailboxes,	for public folders, 353
181-185	antispam capabilities, Exchange Server
administration roles, 253–256	2007, 9–11
administration tools	antispam features, 420–429
command-line tools, 20	filtering mail. See also antispam features;
running within Windows PowerShell,	junk e-mail filter lists
125	in message queues, 523
graphical tools, 17–19	preventing on internal servers, 429
Adobe PDF documents, viewing without	real-time block lists, 423–427
opening applications, 482	by recipient, 421
AdoNavSvc, 11	remote mail, 88
Advanced filter (remote mail), 89	by sender, 420
advanced permissions, assigning, 252	preventing on internal servers, 429
age limits	real-time block lists, 423–427
connectivity logs, 503	exceptions and global lists, 427
message tracking logs, 493	Transport servers, 389–390
protocol logging files, 497	antivirus capabilities, Exchange Server
public folder database items, 299	2007, 9-11
Age Limits For All Folders, 300	API for Microsoft Internet Explorer 6.0, 72
alerts, performance, 512-518	Append Disclaimer Text action (transport
aliases	rules), 397
for cmdlets, 128	application data, storing, 16
for contacts, 175, 177	application events, monitoring, 505–508.
for distribution and security groups, 225	See also monitoring Exchange Server
Exchange Server aliases, 168	apply-filter containers (dynamic groups),
for Exchange Servers, 151	221
All Address Lists segmentation (OWA), 433	Apply Message Classification action
All Contacts address list, 230	(transport rules), 397
All Extended Writes permission, 251	area code (dial-up connections), 86
All Groups address list, 230	ASP.NET Forms-based authentication,
All Rooms address list, 230	HTTP virtual servers, 441
All Users address list, 230	ASP.NET impersonation, HTTP virtual
All Validated Writes permission, 251	servers, 441, 444
Allow Attachments To Be Downloaded To	assigning permissions, 245-253
Device setting (mailbox policy), 464	about, 250-252

assigning (Active Directory Users and	В
Computers), 249-250	Backup In Progress database state, 306
for mailboxes, 66-67	Backup utility for Windows Server 2003,
giving to others, 202	533
message tracking logs, 492	Backup Wizard, 537
predefined security groups, 246-249	backups. See also restoring from backup
protocol logging, 497	of Exchange Server 2007, 525
public folders, 353–355	basics of, 526–528
security groups for. See security groups	choosing backup options, 531–532
speed of data recovery, 531	cloning Edge Transport server
using administration roles, 253–256 attachments	configurations, 560
	database mount problems,
data files for, 111	troubleshooting, 561
direct file access (Outlook Anywhere), 475-479	disaster recovery plan, creating, 528–531
size restrictions, 199	mounting mailboxes on alternate
viewing without opening applications,	services, 561
482-485	recoverserver mode, 560
auditing Exchange activity, 257-259	selected mailboxes only. See recovery
configuration options, 258	storage groups
authentication, 13-14. See also security	Windows Server 2003, 533-546
Exchange Server ActiveSync policies, 82	Windows Server 2008, 546-554
HTTP virtual servers, 440–444	of personal folders, 62
incoming connections, 381	of storage groups, 267
messaging protocols (POP3 and IMAP4),	basic authentication
450-451	HTTP virtual servers, 441, 443
public folder access, 353	smart hosts, 369
•	
Remote Device Wipe, 471–474	basic authentication over TLS (smart hosts),
requiring for all received mail, 200	369
to smart hosts, 369	Best Practices Analyzer, 18
Web and mobile access, 445–447	binary files, 7
Author permission (delegated users), 64	bindings
Author permission (public folders), 353	HTTP virtual servers, 435–437
Author role (mailbox permissions), 67	messaging protocols (POP3 and IMAP4),
authoritative domains, 404	449-450
Auto Account Setup (Outlook Startup	Blind Carbon Copy (Bcc) The Message To
Wizard), 46	Addresses action (transport rules),
auto-reply messages (Outlook Web Access), 77	398
Autodiscover directory (HTTP virtual	block lists, real-time, 423-427
servers), 432, 442, 459	exceptions and global lists, 427
Autodiscovery feature, 459-460	multiple, prioritizing, 426
automatic mounting of databases, 309	preventing on internal servers, 427
availability, 525	Bluetooth functionality, configuring,
continuous replication, 23, 267, 525	469
deleted-item retention, 526	bridgehead servers. See Hub Transport
mailbox databases, 291	servers
mailboxes, 207	Broken (LCR statistic), 279
public folder databases, 299	BrokenMessage (LCR statistic), 279
public folders, 352	browser-enabled cell phones. See mobile
storage groups, 267–269	devices
51014gc g104ps, 201 205	ac rices

browsers	installing and deploying new, 35
Outlook Web Access and, 73	integrating with Active Directory, 28
wireless access, 80, 82-83	messaging protocols (POP3 and IMAP4),
built-in groups, deleting, 229	447-454
built-in local scope (security groups), 210	authentication, 450-451
built-in user accounts, deleting, 173	bindings, 449-450
	connection settings, 452
C	enabling services, 448-449
C Shell, 121	message retrieval settings, 453-454
caching options with server mailboxes, 58	mobile device features, managing
Calendar (Outlook Web Access), 76	Autodiscovery, 459-460
accessing using wireless device, 83	direct file access, 475-479
Calendar folder, 317	Direct Push, 461
calendar retrieval settings, POP3 and IMAP4, 453	Exchange ActiveSync Mailbox Policy, 462–471
Calendar segmentation (OWA), 433	password recovery, 474
CALs (Client Access Licenses), 7	Remote Device Wipe, 471-474
Categorizer, 27, 152, 518	remote file access, 479-482
cc:Mail connector, 33	WebReady Document Viewing,
CCR (cluster continuous replication), 23,	482-485
267	Outlook Web Access and, 71, 74
transport dumpster, 388	with previous Exchange Server versions,
cell phones, browser-enabled. See mobile	31
devices	processor configurations for, 22
Change E-Mail Account Wizard, 60	site-based routing, 98
Change Password option (Outlook Web Access), 76	troubleshooting with HTTP protocol log files, 502
Change Password permission, 251	Web and mobile access, 431–447
Change Password segmentation (OWA),	configuring URLs and authentication,
checkpoint files, 265	HTTP virtual servers, 431–445
for mailbox data, 112	Client connector type, 377
for message queues, 115	client permissions. See permissions
circular logging, 281	Client Settings page, Exchange Server 2007
connectivity logs, 503	Setup, 38
message tracking, 493	clients, 43-69
protocol logging, 497	accessing public folders, 337-342
clean-MailboxDatabase cmdlet, 145	adding accounts to, 51
clear-ActiveSyncDevice cmdlet, 473	checking private and public folders,
clear-Host cmdlet, 129	56-58
Client Access servers, 21, 264, 431-485	configuring for the first time
administrative settings	Outlook 2007, 44-49
organization-level, 101	Windows Mail, 49–51
server-level, 102, 104	leaving mail on server (POP3), 54-56
data encryption, 437	managing in Outlook 2007, 58-67
deploying, 24	delivery and processing, 58-63
deploying Outlook Anywhere, 454–458	folder permissions, granting, 66-67
disaster recovery plan for, 529	multiple Exchange mailboxes, 63-66
Exchange Server installation and, 9, 39	reconfiguring for Exchange, 51

repairing and changing accounts, 52-54	contacts, 151-152
using mail profiles, 67-69	assigning permissions, 245
cluster continuous replication (CCR), 23,	using Active Directory Users and
267	Computers, 249-250
transport dumpster, 388	using administration roles, 253-256
clustered Mailbox Server roles	auditing activity, 257-259
active, 9, 35	configuration options, 258
Exchange Server installation and, 9	creating, 174
installing new, 35	disabling or deleting, 180
passive, 9, 35	finding, 153
cmdlets, 126-130. See also Exchange	managing, 174-180
Management Shell; specific cmdlet by	changing e-mail addresses, 179
name	changing names and aliases, 177
aliases for, 128	mail-enabling existing accounts, 176
errors from, 128	message size restrictions, 199
Exchange-specific, 131-132, 133-149	send and receive restrictions, 200
parameters, 127	setting additional directory
redirecting output from, 132	information, 178
command-line administration tools, 20	membership in groups, managing, 217
running within Windows PowerShell,	Contacts folder, 317
125	managing, 105
company-specific filters	Outlook Web Access, accessing wirelessly, 83
for address lists, 232	Contacts segmentation (OWA), 433
creating e-mail address policies, 411	content conversion (Transport servers), 26
for dynamic groups, 220, 222	content filtering, 10
compare-Object cmdlet, 129	content indexing, 283-285
compatibility mode, Forefront Security, 11	managing full-text indexing, 285
Completion page, Exchange Server 2007	content-management cmdlets, 134
Setup, 39	continuous replication, 23, 267, 525
Compose New (Outlook Web Access), 83	Contributor permission (public folders),
compressing backup data, 536	354
Computer Management tool, 19	Contributor role (mailbox permissions), 67
configuration containers, 100-108. See also	convertFrom-SecureString cmdlet, 126
specific administrative node	convertTo-SecureString cmdlet, 126
configuration data, storing, 16	Copied (Cc) To Me filter (remote mail), 89
configuration tracking, 490	copy backups, 532
Configure Your Server tool, 19	copy-Item cmdlet, 129
-Confirm parameter (cmdlets), 128	Copy The Message To Addresses action
connect-Mailbox cmdlet, 295	(transport rules), 398
connection filtering, 10	copying Edge Transport server
connection time-out values	configurations, 560
Direct Push feature, 462	copying mail profiles, 68
HTTP virtual server connections, 452	copying public folders, 358
HTTP virtual servers, 438	CopyQueueLength (LCR statistic), 279
connectivity logging, 503-504	CopySuspend (LCR statistic), 279
contact information	CopySuspendComment (LCR statistic), 279
for room and equipment mailboxes, 182	corruption of .pst files, 60
setting/changing, 168	cost value, IP site link, 98
contact names, 175, 177	counters, performance, 510

## 570 CPU requirements

CPU requirements, 4	availability improvement, 267-269
CPU utilization tracking, 515	backup and recovery, 526, 535, 538,
Create All Child Objects permission, 251	552-554
custom attributes for mailboxes, 191	deleting, 313
Custom connector type, 368, 377	mailbox databases, 263, 287-296
custom e-mail addresses	default public folder database and OAB,
for contacts, 176, 179	290
creating new, 169	mounting and dismounting, 305-309
selecting, 157, 160	multiple, using, 526
custom message folders. See managed	reasons to create additional, 287
folders	recovery of, 530
	size limits and deleted-item retention,
D	291
data availability. See availability	maximum recommended size of, 265
Data Collector Sets, 512-518	moving, 310-312
data encryption on HTTP virtual servers,	naming, 265, 312
437-438	number of, disaster recovery and, 530
data protection requirements, 5	public folder databases, 263, 296-305
data storage, 16, 108-116	adding items to, using Outlook,
Active Directory data store, 108–109	347-350
capacity requirements, 5	creating, 297
Mailbox servers, 24	default for mailbox databases, setting,
information stores. See information stores;	290
storage groups	mounting and dismounting, 305-309
limits on. See storage limits	recovering deleted items from, 304
message queues, 114-116	recovering folders from, 359
connectivity logging, 503-504	recovery of, 530
off-site storage of backups, 531	referrals, configuring, 302-304
tracking disk usage, 516	removing, 41
database files, about, 112	replication, configuring, 301
recovery storage groups (RSGs), 555	setting storage limits, 299-300
database management cmdlets, 144	setting maintenance interval, 310
database mount problems, troubleshooting,	-Debug parameter (cmdlets), 128
561	default address lists, 230
database policies, 105, 409-415	default message folders. See managed
creating, 410	folders
editing and applying, 413	default permissions for mailboxes, 66
removing, 414	default public folders, 337
viewing, 409	default reply-to address, 170
database portability, 561	delegating mailbox access, 64
Database Recovery Management tool, 18,	Delete All Child Objects permission, 251
489	Delete And Allow Recovery option, 324
Database Troubleshooter tool, 18, 489	Delete permission, 251
Database.edb file	Delete Subtree permission, 251
for mailbox data, 112	deleted-item retention, 526
for message queues, 115	mailbox databases, 291
naming, 265	mailboxes, 207
databases. See also data storage	public folder databases, 299
availability configuration, 265-266	public folders, 352

Deleted Items folder, 317	installing new Exchange servers, 35-36
managing, 105	server role management, 41-42
Outlook Web Access, accessing wirelessly, 77	deploying managed custom folders, 329-330
deleted-mailbox retention, 526	deploying new Exchange servers, 35
deleting. See also recovering from deletion	deploying Outlook Anywhere, 454-458
address lists, 237	Details Templates Editor, 18
contacts, 180	dial-up connections for Outlook 2007.
databases, 313	See remote mail
distribution and security groups, 229	dialing options (dial-up connections), 86
e-mail addresses, 169, 179	differential backups, 532
Exchange ActiveSync Mailbox policies,	recovering from, 541
471	digest authentication, HTTP virtual servers,
journal rules, 396	441, 443
mailboxes, 172-174	direct file access (Outlook Anywhere),
managed content settings, 327	475-479
managed custom folders, 319	Direct Push feature, 81, 461
messages from message queues, 524	directory information for contacts, 178
offline address books, 243	Directory Service access, auditing, 258
public folders, 359	disable-DistributionGroup cmdlet,
Remote Device Wipe, 471-474	138, 215
servers, 33, 41	disable-Mailbox cmdlet, 141, 173
SMTP connectors, 371, 380	disable-MailContact cmdlet, 134, 180
storage groups, 283	disable-MailPublicFolder cmdlet, 348
user accounts, 161, 173	disable-MailUser cmdlet, 136, 161
delivery of e-mail messages. See also	disable-StorageGroupCopy cmdlet, 148,
attachments	273
managing, 58–63	Disable verb (cmdlets), 124
to personal folders, 62	disaster recovery, 528–531
restrictions on, 199–207	full-text indexes, 285
delivery reports, distribution groups and,	storage groups, 267
228	Disconnected Mailbox subnode (Recipient
department-specific filters	Configuration), 106
for address lists, 233	disconnected mailboxes, 106, 528
creating e-mail address policies, 411	disk drive requirements, 5
for dynamic groups, 220, 222	Mailbox servers, 24
deploying Exchange Server 2007, 21–42	disk usage, tracking, 516
integrating multiple Exchange Server	dismount-Database cmdlet, 146, 308
versions, 29–35	dismounting databases, 305–309
integrating roles with Active Directory,	display names
27-29 messaging roles, 21-27	alternate, in multilanguage environments, 191
Client Access server deployment, 24	for contacts, 175
Mailbox server deployment, 23–24	for distribution and security groups, 225
Transport server deployment, 26	for Exchange Servers, 168
Unified Messaging server deployment,	for room and equipment mailboxes, 182
25	for user accounts, 167
using Exchange Server 2007 setup, 35-42	Distribution Group subnode (Recipient
installing Exchange Server 2007, 36–40	Configuration), 105

distribution groups, 209-218. See also	modifying filter conditions, 222
security groups	modifying filter containers, 221
cmdlets for managing, 137	previewing memberships, 224
deleting, 229	usage restrictions, 227
dynamic. See dynamic distribution groups	modifying with cmdlets, 223
essential management tasks, 225-229	when to use, 211
changing group name information, 225	
configuring membership, 217	E
creating groups, 215-217	e-mail addresses
delivery reports and out-of-office	adding, changing, or removing, 169
messages, 228	for contacts, changing, 178
e-mail address management, 225–226	default reply-to address, 170
hiding from address lists, 226	for distribution and security groups,
message size restrictions, 228	225–226
usage restrictions, 227	policies for, 105
finding, 153	policies regarding, 105, 409–415
types of, 209	creating, 410
DNS Lookup servers, 373	editing and applying, 413
DNS MX records, 366	removing, 414
DNS tool, 19	viewing, 409
Do Not Permanently Delete Mailboxes	postmaster, 386
setting, 293, 300	E-Mail Addresses properties (public
domain accounts, 14	folders), 349
domain configuration requirements, 8	e-mail clients, 43–69
domain controllers, 8	accessing public folders, 337–342
Global Catalogs, 109, 211	adding accounts to, 51
multimaster replication, 108	checking private and public folders, 56–58
domain data, storing, 16	configuring for the first time
domain local scope (security groups), 210 domains. <i>See</i> user domains	Outlook 2007, 44-49 Windows Mail, 49-51
Download Full Items option, 59	
•	leaving mail on server (POP3), 54–56
Download Headers option, 59 Download Headers And Then Full Items	managing in Outlook 2007, 58–67 delivery and processing, 58–63
option, 59	folder permissions, granting, 66–67
Drafts folder, 317	multiple Exchange mailboxes, 63–66
managing, 105	reconfiguring for Exchange, 51
dynamic distribution groups, 105, 109, 209,	repairing and changing accounts, 52–54
218–224. <i>See also</i> distribution	using mail profiles, 67–69
groups	e-mail messages
deleting, 229	deleted, retention time for, 526
essential management tasks, 225–229	mailbox databases, 291
changing group name information, 225	mailboxes, 207
creating groups, 218	public folder databases, 299
delivery reports and out-of-office	public folders, 352
messages, 228	filtering e-mail messages. See also antispam
designating expansion servers, 222	features; junk e-mail filter lists
e-mail address management, 225–226	in message queues, 523
hiding from address lists, 226	preventing on internal servers, 429
message size restrictions, 228	real-time block lists, 423–427

by recipient, 421	processor configurations for, 22
remote mail, 88	remote domains, 415-419
by sender, 420	creating, 416
forwarding. See forwarding e-mail to new	messaging options for, 417
addresses	removing, 419
routing, 152, 361	viewing, 415
about, 16, 152	subscribing, 390–395
least-cost path, determining, 365.	synchronization of. See EdgeSync service
See also IP site links	working with SMTP, 361–384
site-based, 97–99	configuring DNS lookups, 373
E-mail segmentation (OWA), 434	creating Receive connectors, 380–382
E-Mail Upgrade Options page (Outlook	creating Send connectors, 366–370
Startup Wizard), 46	routing group connectors, 383
.edb files, 555	setting limits on Send connectors,
	374–375
Edge Transport servers, 22, 361–429	_
accepted domains, 404–408	viewing and managing connectors,
antispam and message filtering, 420–429	371-375, 380-382
by recipient, 421	EdgeSync service, 29, 508
by sender, 420	subscribing Edge Transport servers,
cloning configurations of, 560	390-395
completing setup after installation,	editions of Exchange Server 2007, 6–11
385–399	Enterprise Edition, 6
antispam features, 389	integrating multiple versions, 29–35
journal rules, 395–396	product keys and, 95
postmaster address and mailbox, 386	RTM release, 7
transport dumpster, 388	upgrading, 37
transport limits, 386	SP1 re-release, 7
transport rules, 396–399	Standard Edition, 6, 97
deploying, 26	Editor permission (delegated users), 64
disaster recovery plan for, 529	Editor permission (public folders), 353
e-mail address policies, 409–415	Editor role (mailbox permissions), 67
creating, 410	enable-DatabaseCopy cmdlet, 146, 272
editing and applying, 413	enable-DistributionGroup cmdlet, 137, 214
removing, 414	enable-Mailbox cmdlet, 141, 166
viewing, 409	enable-MailContact cmdlet, 134, 177
Exchange Server installation and, 9, 39	enable-MailPublicFolder cmdlet, 348
installing and deploying new, 35	enable-MailUser cmdlet, 136, 160
integrating with Active Directory, 28-29	Enable Password Recovery setting
message queues, 114, 518-519. See also	(mailbox policy), 465
message queues	enable-StorageGroupCopy cmdlet, 148, 272
connectivity logging, 503-504	Enable verb (cmdlets), 124
message tracking, 26, 491-497	encryption
reviewing logs manually, 495–497	on HTTP virtual servers, 437-438
searching logs, 493-495	messages in delivery queues, 518
Pickup and Replay directories, 399-404	Enforce Password History setting (mailbox
configuring or moving, 401	policy), 466
processing speed, 402	Enterprise CALs, 7
with previous Exchange Server versions,	Enterprise Edition, Exchange Server 2007, 6
32	Entire Mailbox folder 317

enumerating messages in message queues, recovery storage groups (RSGs), 555 Exchange directory (HTTP virtual servers), environmental modifications from 432, 433 Exchange Server 2007, 11-15 Exchange General properties (public equipment mailboxes, 181, 181-183 folders), 349 All Rooms address list, 230 Exchange Information Store service, 110 creating, 184-185 Exchange Install Domain Servers group, Error event level, 505 247, 248 error messages for blocked content, 426 Exchange Management Console, 17, 31 Error Reporting page, Exchange Server providing product key. See product keys Exchange Management Shell, 8, 20, 121, 2007 Setup, 38 130-149. See also specific cmdlet by -ErrorAction parameter (cmdlets), 128 errors, cmdlet, 128 name; Windows PowerShell -ErrorVariable parameter (cmdlets), 128 creating public folders, 344 ESE (Extensible Storage Engine), 110, 507, Exchange-specific cmdlets, 131-132, 133-149. See also cmdlets Eseutil.exe (Extensible Storage Engine redirecting cmdlet output, 132 Exchange Migration, 507 Utility), 281 ESMTP standard, 376 Exchange Organization Administrators essential services, Exchange Server, 509 security group, 15, 247, 248, 253 event logging. See logging Exchange Organization page, Exchange event monitoring, 505-508. See also Server 2007 Setup, 38 monitoring Exchange Server Exchange Public Folder Administrators Event Viewer, 19 security group, 247, 248, 253 EWS (Exchange Web Services), 432 Exchange queues. See message queues Exadmin directory (HTTP virtual servers), Exchange Recipient Administrators security 432, 433 group, 15, 247, 248, 254 EXCDO EXOLEDB, 507 Exchange Routing Group, 31 Excel documents, viewing without opening Exchange security groups, 14-15, 209, 209-218 applications, 482 exception criteria for transport rules, 398 assigning permissions, 245 exceptions to block filters, 427 in Active Directory Users and Exch Web directory (HTTP virtual servers), Computers, 249-250 using administration roles, 253-256 432, 433 Exchange 2000 Conferencing Server, 33 auditing Exchange activity, 257-259 Exchange 2000 Server, migrating from, configuration options, 258 32 - 35availability configuration, 265-266 default membership in, 248 Exchange ActiveSync Integration segmentation (OWA), 434 deleting, 229 Exchange ActiveSync Mailbox Policy, essential management tasks, 225-229 462-471 changing group name information, 225 assigning policies, 470 configuring membership, 217 creating policies, 464 delivery reports and out-of-office optimizing policies, 468 messages, 228 e-mail address management, 225-226 removing policies, 471 Exchange Administrative Group, 14, 31 hiding from address lists, 226 Exchange Chat service, 33 mail-enabling groups, 212-214 Exchange clients. See clients message size restrictions, 228 Exchange database files, 112 usage restrictions, 227

predefined, 246–249	basics of, 263-269
spam prevention, 420-429	availability improvement, 267-269
filtering mail. See filtering e-mail	content indexing, 283-285
messages	controlling, 269-283. See also storage
preventing on internal servers, 429	groups, continuous replication of
real-time block lists, 423–427	circular logging, enabling, 281
Transport servers, 389–390	creating storage groups, 269–270
when to use, 210	deleting storage groups, 283
Exchange Server, direct connection to, 44,	moving storage groups, 275–277
45	renaming storage groups, 282
	_
first-time configuration, 46–47	Exchange Server message queues.
Exchange Server 2003, migrating from,	See message queues
32-35	Exchange Server Service, 58–67
Exchange Server 2007 editions, 6-11	accessing multiple Exchange mailboxes,
Enterprise Edition, 6	63-66
integrating multiple versions, 29-35	granting folder permissions, 66-67
RTM release, 7	managing delivery and processing, 58-63
upgrading, 37	Exchange Server services, 116-120. See also
shared non-mail data, 73	individual service by name
SP1 re-release, 7	configuring recovery of, 119
Standard Edition, 6, 97	configuring startup of, 118
Exchange Server 2007 setup, 35-42	starting, stopping, and pausing, 117
installing Exchange Server 2007, 36-40	Exchange servers. See also specific server by
installing new Exchange servers, 35-36	role
server role management, 41-42	aliases for, 151
Exchange Server ActiveSync, 80-84	disaster recovery plan for, 528-530
configuring access and browsing, 83	installing new, 35-42
mailbox policies, 462-471	moving mailboxes between, 192-198
assigning, 470	recovering individual, 552-554
creating, 464	removing
optimizing, 468	Exchange 2000 Server or Exchange
removing, 471	Server 2003, 33
managing, 431-447	Mailbox servers, 41
configuring URLs and authentication,	site-based routing, 98
447	tracking configuration changes, 490
HTTP virtual servers, 431-445	Exchange Servers security group, 247, 248
user account settings, 171	Exchange System Manager, 31
wireless browser access, 80, 82-83	Exchange View-Only Administrators
wireless synchronization with Exchange,	security group, 15, 247, 248, 254
80, 81-82	Exchange Web Services directory (HTTP
Exchange Server Administrators security	virtual servers), 432, 442
group, 15, 254	Exchange2003Interop security group, 15
Exchange Server Authentication (smart	ExchangeLegacyInterop security group,
hosts), 369	247, 248
Exchange Server information store,	expansion servers, designating for dynamic
110–113, 263–285. <i>See also</i> data	groups, 222
storage; storage groups	export-Alias cmdlet, 129
accessing public folders through, 338	export-Gsv cmdlet, 129
auditing access to, 258	export-Mailbox cmdlet, 197
andining access to, 250	emport municon cinatet, 171

forwarding e-mail to new addresses, 204 forwarding mailboxes, 181, 188-189

exporting mailbox data, 197	free/busy system folders, no need to
extended message tracking, 492	replicate, 33
External DNS Lookup servers, 373	From A Member Of A Distribution List
external relay domains, 404	(transport rule condition), 397
ExternalUrl property (OAB distribution	From filter (remote mail), 88
point), 445	From People (transport rule condition), 396
1	FSCController, 12
F	FSCMonitor, 11
failed installations, resuming, 37	FSCStatisticsService, 12
File Shares, 73	FSEIMC, 11
filtering e-mail messages. See also antispam	FSEMailPickup, 11
features; junk e-mail filter lists	Full Control permission, 250
in message queues, 523	full (normal) backups, 532
preventing on internal servers, 429	with Backup Wizard, 535
real-time block lists, 423–427	creating manually, 538
exceptions and global lists, 427	full-text indexing, 284
by recipient, 421	managing, 285
remote mail, 88	0 0,
by sender, 420	G
filtering members of dynamic groups.	general-purpose Exchange cmdlets, 133
See dynamic distribution groups	General Settings (Outlook Web Access), 77
Find feature, Outlook, 284	get-AcceptedDomain cmdlet, 405
Find Someone (Outlook Web Access), 83	get-ActiveSyncDeviceStatistics cmdlet, 475
finding mailboxes, contacts, and groups,	get-ActiveSyncMailboxPolicy cmdlet, 462
153	get-AdSite cmdlet, 363
Firefox. See Mozilla Firefox browsers	get-AdSiteLink cmdlet, 364
First Storage Group, 264	get-Alias cmdlet, 126, 129
for dynamic groups, 538	get-AuthenticodeSignature cmdlet, 126, 129
forcing connections to message queues, 523	get-AutodiscoverVirtualDirectory cmdlet,
ForEach-Object cmdlet, 129	459
Forefront Security for Exchange Server,	get-ClientAccessServer cmdlet, 490
10-11	get-command (Exchange Management
editions and variants, 37	Shell), 20
modes of operation, 11	get-Contact cmdlet, 135
forest-to-forest delegation, 8	get-Credential cmdlet, 126, 129
forests	get-Date cmdlet, 126, 129
moving mailboxes across, 196. See also	get-DistributionGroup cmdlet, 138
moving mailboxes	get-DistributionGroupMember cmdlet, 139
transitioning to resource forest	get-DynamicDistributionGroup cmdlet, 140
organization, 34	get-EdgeSubscription cmdlet, 393
forgotten passwords, recovering, 474	get-EmailAddressPolicy cmdlet, 409
format-List cmdlet, 129	get-EventLog cmdlet, 126, 129
format, message (POP3 and IMAP4), 453	get-ExchangeCertificate cmdlet, 133
format-Table cmdlet, 129	get-ExchangeServer cmdlet, 133, 490
format-Wide cmdlet, 129	get-excommand (Exchange Management
forms-based authentication, HTTP virtual	Shell), 20
servers, 441, 444	get-ExecutionPolicy cmdlet, 126, 129
forwarding e-mail to new addresses, 204	get-Group cmdlet, 139

get-Host cmdlet, 126, 129

get-IMAPSettings cmdlet, 449	usage auditing, enabling, 257
get-JournalRule cmdlet, 396	groups. See address lists, managing;
get-Location cmdlet, 126, 129	distribution groups; dynamic
get-Mailbox cmdlet, 141, 195	distribution groups; security groups
get-MailboxDatabase cmdlet, 144, 306	GZip compression, 72
get-MailboxServer cmdlet, 490	
get-MailboxStatistics cmdlet, 142, 190	Н
get-MailContact cmdlet, 134	hardware requirements for Exchange Server
get-MailPublicFolder cmdlet, 350	2007, 4-6
get-MailUser cmdlet, 136, 158	for data recovery, 531
get-ManagedContentSettings cmdlet, 327	headers, downloading only, 59
get-ManagedFolder cmdlet, 321	host names, HTTP virtual servers, 435-437
get-ManagedFolderMailboxPolicy cmdlet,	HP/UX 11i, Outlook Web Access and, 73
330	HTML, viewing non-HTML documents as,
get-MobileDeviceStatistics cmdlet,	421
472, 474	HTTP e-mail servers, 45
get-OwaVirtualDirectory cmdlet, 432, 479,	changing e-mail configuration, 54
482, 485	first-time configuration, 47–49
get-POPSettings cmdlet, 449	HTTP virtual servers, 431-445
get-PSDrive cmdlet, 126, 129	connection restrictions and time-out
get-PublicFolder cmdlet, 340, 341	values, 438
get-PublicFolderClientPermission cmdlet,	controlling access to, 440-444
355	ports, IP addresses, and host names,
get-PublicFolderDatabase cmdlet, 146, 306	435-437
get-PublicFolderStatistics cmdlet, 346	protocol logging for, 500-502
get-ReceiveConnector cmdlet, 381, 497	redirecting users to alternate URLs, 440
get-Recipient cmdlet, 133	segmentation, 433-435
get-RemoteDomain cmdlet, 415	SSL, enabling, 437–438
get-RoutingGroupConnector cmdlet, 383	starting, stopping, and pausing, 444-445
get-SendConnector cmdlet, 371, 497	Hub Transport servers, 16, 22, 361-429
get-Service cmdlet, 126, 129	accepted domains, 404-408
get-StorageGroup cmdlet, 147, 562	administrative settings
get-StorageGroupCopyStatus cmdlet,	organization-level, 101
148, 278	server-level, 102, 104
get-TransportRule cmdlet, 399	antispam and message filtering, 420-429
get-TransportServer cmdlet, 490	by recipient, 421
get-UMServer cmdlet, 490	by sender, 420
get-User cmdlet, 136	completing setup after installation,
Get verb (cmdlets), 124	385-399
global address list, 230	antispam features, 389
global allowed lists, 428	journal rules, 395–396
global block lists, 427	postmaster address and mailbox, 386
Global Catalogs, 109	transport dumpster, 388
dynamic distribution groups and, 211	transport limits, 386
global scope (security groups), 210	transport rules, 396-399
granting access. See permissions	deploying, 26
graphical administration tools, 17–19	disaster recovery plan for, 529
Group Policy	e-mail address policies, 409-415
requiring password changes, 172	creating, 410

editing and applying, 413	message retrieval settings, 453-454
removing, 414	IMAP4 protocol with Windows Mail, 49
viewing, 409	IMAP4 servers, 45
e-mail routing basics, 152	changing e-mail configuration, 54
Exchange Server installation and, 9, 40	checking private and public folders, 56-58
installing and deploying new, 35	first-time configuration, 47-49
integrating with Active Directory, 27	user account settings, 171
mail connectors, 152	IMAP4 to check folders, 56-58
message queues, 114	import-Alias cmdlet, 126, 129
connectivity logging, 503-504	import-Mailbox cmdlet, 197
message tracking, 26, 491-497	importing mailbox data, 197
reviewing logs manually, 495–497	Inbox folder, 318
searching logs, 493-495	managing, 105
Pickup and Replay directories, 399-404	Outlook Web Access, accessing wirelessly,
configuring or moving, 401	83
processing speed, 402	incremental backups, 532
with previous Exchange Server versions,	recovering from, 541
31	indexing. See content indexing
processor configurations for, 22	Information event level, 505
remote domains, 415-419	information stores, 110-113, 263-285.
creating, 416	See also data storage; storage groups
messaging options for, 417	accessing public folders through, 338
removing, 419	auditing access to, 258
viewing, 415	basics of, 263-269
site-based routing, 98, 99	availability improvement, 267-269
working with SMTP, 361-384	content indexing, 283-285
configuring DNS lookups, 373	controlling, 269–283. See also storage
creating Receive connectors, 375–378	groups, continuous replication of
creating Send connectors, 366-370	circular logging, enabling, 281
routing group connectors, 383	creating storage groups, 269–270
setting limits on Send connectors,	deleting storage groups, 283
374–375	moving storage groups, 275-277
viewing and managing connectors,	renaming storage groups, 282
371-375, 380-382	inheritance of permissions, 245. See also
	permissions
1	initiating local continuous replication,
I/O performance for Mailbox servers, 24	274-275
identities for HTTP virtual servers, 437	Installation Type page, Exchange Server
Identity (LCR statistic), 280	2007 Setup, 38
-Identity parameter (cmdlets), 132	installing Exchange Server 2007, 8, 36-40
IIS Admin, 12	product keys and, 95
IIS Manager, 19. See also Outlook Web	installing new Exchange servers, 35-36
Access, managing	Instant Messaging service, 33
IMAP4 configuration, 447-454	integrated Windows authentication, 441
authentication, 450-451	Inter-Organization Replication tool, 33
bindings, 449-450	Internal connector type, 368
connection settings, 452	Internal DNS Lookup servers, 373
enabling services, 448-449	internal relay domains, 404
logging, 497-502	internal servers, preventing filtering of, 429

InternalUrl property (OAB distribution	LastCopyNotificationedLogTime (LCR
point), 445	statistic), 280
Internet access on wireless devices. See	LastInspectedLogTime (LCR statistic), 280
mobile devices; wireless access	LastLogCopied (LCR statistic), 280
Internet Connection Wizard, 49	LastLogGenerated (LCR statistic), 280
Internet connector type, 368, 377	LastLogInspected (LCR statistic), 280
Internet e-mail servers, 44	LastLogReplayed (LCR statistic), 280
first-time configuration, 47-49	LastReplayedLogTime (LCR statistic), 280
Internet Explorer 6.0 API, 72	LatestAvailableLogTime (LCR statistic), 280
Internet Explorer browsers, Outlook Web	LatestFullBackupTime (LCR statistic), 280
Access and, 73	LatestIncrementalBackupTime (LCR
Internet mail accounts, adding, 51	statistic), 280
interval, IP site link, 98	LCR (local continuous replication), 267
IP addresses	disabling, suspending, or resuming, 273
globally accepting e-mail from, 428	enabling, 271–272
globally rejecting e-mail from, 428	initiating or resynchronizing, 274-275
HTTP virtual servers, 435-437	tracking status of, 277-280
messaging protocols (POP3 and IMAP4),	transport dumpster, 388
448, 449–450	verifying LCR copies, 281
IP reputation service, 10	Leave A Copy Of Messages On The Server
IP site links, 98, 303, 362	option, 55, 56
viewing and managing details, 364	Legacy connector type, 368, 377
Issue Warning At storage limit, 206, 292, 299	License Agreement page, Exchange Server 2007 Setup, 38
item counts of public folders, 345-346	license keys, 7
-	license validation, 95-96
J	Light version, Outlook Web Access, 72
Journal folder, 318	limits, storage/size
journal rules, 395–396	connectivity logs, 503
Journal segmentation (OWA), 434	mailbox database, 291
junk e-mail filter lists, 10. See also filtering	mailboxes
e-mail messages	global, 205
Junk E-mail folder, 318	for individual mailboxes, 205
managing, 105	moving mailboxes and, 193
Outlook Web Access, accessing wirelessly,	managed custom folders, 320
77	message size restrictions, 199, 228, 386
Junk E-mail segmentation (OWA), 434	for Pickup directory, 403
	message tracking logs, 493
K	protocol logging files, 497
Keep Deleted Items For (Days) setting,	public folder databases, 299-300
293, 300	public folders, 352
Key Management service, 33	limits, usage. See also time-out values
	HTTP virtual servers, 439
L	incoming POP3 and IMAP3 connections,
last access time for public folders, 345-346	452
Last Error (message queues), 521	mailbox use, 199-207
last logon information (mailboxes), 189	for distribution and security groups,
Last Retry Time (message queues), 521	227
LastCopiedLogTime (LCR statistic) 280	Transport servers 386

link queues, accessing, 519	Windows Mail, 49-51
linked mailboxes, 105, 181, 186-188	leaving mail on server (POP3), 54-56
Linux Red Hat Desktop, Outlook Web	managing in Outlook 2007, 58-67
Access and, 73	delivery and processing, 58-63
List Contents permission, 250	folder permissions, granting, 66-67
local continuous replication (LCR), 267	multiple Exchange mailboxes, 63-66
disabling, suspending, or resuming, 273	reconfiguring for Exchange, 51
enabling, 271–272	repairing and changing accounts, 52-54
initiating or resynchronizing, 274–275	using mail profiles, 67–69
tracking status of, 277–280	mail connectors, 152
transport dumpster, 388	Mail Contact subnode (Recipient
verifying LCR copies, 281	Configuration), 106
local copies of messages, 59, 62	mail-enabled public folders, 347–350
local drives, backing up to, 550	mail-enabled users, 104, 151, 154–161.
local scope (security groups), 210	See also users
Log An Event With Message action	adding mailboxes to accounts, 165
(transport rules), 397	contact information, setting/
Log Off option (Outlook Web Access), 76	changing, 168
logging, 491–504	creating new accounts, 155–158
	default reply-to address, 170
connectivity logging, 503–504	1 / 1
message tracking (Transport servers), 491–497	deleting mailboxes, 172–174
	disabling or removing accounts, 161, 173
reviewing logs manually, 495–497	display and logon names, 154–155, 167
searching logs, 493–495	e-mail address management, 169
protocol logging, 26, 497–502	enabling existing accounts, 159-160
HTTP virtual servers, 500–502	enabling universal security groups,
transaction log files, 270, 527	210, 213
circular logging, 281	forwarding mail to. See forwarding e-mail
storing, 265	to new addresses
logging on as mailbox owner, 64	passwords, requiring changes to, 157, 163
logging users off automatically (Outlook	170. See also passwords, for account
Web Access), 74	server alias and display name, 168
logical components, 3	Web, wireless, and protocol options, 170
logon events, auditing, 258	when to create mailboxes, 152
logon history, mailboxes, 189	mail-enabling contacts, 174-177. See also
logon names	contacts
about, 154	Mail Flow Settings (public folders), 349
setting or changing, 167	Mail Flow Troubleshooter, 19
lost passwords, recovering, 474	mail forwarding, disabling, 161
	mail profiles, 67-69
M	Mail Transport servers, 17
Mac operating systems, Outlook Web	mailbox data, storing. See Exchange Server
Access and, 73	information store
mail clients, 43–69	mailbox databases, 263, 287-296
accessing public folders, 337–342	default public folder database and OAB,
adding accounts to, 51	290
checking private and public folders, 56–58	deleting, 313
configuring for the first time	mounting and dismounting, 305–309
Outlook 2007, 44–49	moving, 310–312
	, 5

multiple, using, 526	configuring properties, 199-207
reasons to create additional, 287	management essentials, 189-192
recovery of, 530	message size restrictions, 199
renaming, 312	moving mailboxes, 192-198
setting maintenance interval, 310	send and receive restrictions, 200
size limits and deleted-item retention, 291	special-purpose mailboxes, 181-189
mailbox delivery queues, 518	storage restrictions, 205
mailbox-enabled users, 104, 151	auditing activity, 257–259
adding mailboxes to accounts, 165	configuration options, 258
contact information, setting/	cmdlets for managing, 141
changing, 168	connecting to, with Outlook Web Access
creating new accounts, 154–155, 162–164	74-75
default reply-to address, 170	deleted, recovering, 294
deleting mailboxes, 172–174	deleted, retaining, 526
disabling or removing accounts, 173	deleting from user accounts, 172–174
display and logon names, 167	disconnected, 106, 528
e-mail address management, 169	Exchange ActiveSync Mailbox Policy,
passwords, requiring changes to, 157, 163,	462–471
170. See also passwords, for accounts	
	assigning policies, 470
server alias and display name, 168	creating policies, 464
Web, wireless, and protocol options, 170	optimizing policies, 468
when to create mailboxes, 152	removing policies, 471
Mailbox Features tab (Exchange	finding, 153
Management Console), 79	mounting on alternate servers, 561
Mailbox servers, 21	moving, 192–198, 561
administrative settings	importing and exporting data, 197
organization-level, 101	using Exchange Management
server-level, 102, 104	Console, 193
data file configurations, 266	using Exchange Management Shell, 19
databases for. See mailbox databases	moving to Exchange Server 2007, 32
deploying, 23–24	permissions for, 66–67
disaster recovery plan for, 528	giving to others, 202
Exchange Server installation and, 9, 40	postmaster, 386
installing and deploying new, 35	recovering deleted items from, 295
integrating with Active Directory, 28	restoring selectively from backup. See
with previous Exchange Server	recovery storage groups
versions, 31	when to create for users, 152
processor configurations for, 22	Mailflow Troubleshooter tool, 489
with public folder databases. See public	mail.que file, 26
folder servers	maintenance interval, databases, 310
records management, applying, 334-336	maintenance of Exchange Server 2007,
removing role from server, 41	489-524
site-based routing, 97	message queues, 518-524
storage groups for, 110, 264	deleting messages from, 524
Mailbox subnode (Recipient	forcing connections to, 523
Configuration), 105	refreshing queue view, 522
mailboxes	summaries and states, 520-521
adding to existing user accounts, 165	suspending and resuming, 523
administration of, 181-207	working with messages, 522

monitoring Exchange Server, 505-518	message delivery. See also attachments
essential services, 509	managing, 58-63
messaging components, 510	to personal folders, 62
performance alerting, 512-518	restrictions on, 199-207
performance tracking and logging, 491-504	message filtering. See also antispam features; junk e-mail filter lists
connectivity logging, 503-504	in message queues, 523
message tracking (Transport servers),	preventing on internal servers, 429
491-497	real-time block lists, 423-427
protocol logging, 497-502	exceptions and global lists, 427
troubleshooting basics, 489-491	by recipient, 421
Managed Content Settings policy, 322-326	remote mail, 88
managed folders, 105, 315-316	by sender, 420
applying policy to user mailboxes, 315,	message filtering options, 420-429
331-334	message format options
applying to mailbox servers, 334-336	(POP3 and IMAP4), 453
cmdlets for managing, 321-322	message forwarding, 204
content settings, 322-326	message headers, downloading only, 59
deploying managed custom folders,	message queues, 114-116
329-330	connectivity logging, 503-504
viewing and configuring, 317-320	kinds of, 518-519
managed custom folders, 319-320	local continuous replication (LCR) and,
managed default folders, 317-319	278
manual backups of Exchange Server,	monitoring, 518-524
537-541	deleting messages from queues, 524
MAPI user account settings, 171	forcing connections to, 523
Mark As Past Retention Limit option, 325	refreshing queue view, 522
Maximum Item Size storage limit, 299	summaries and states, 520–521
meetings, scheduling. See reserving rooms	suspending and resuming queues, 523
or equipment	working with messages, 522
membership filters. See also address lists,	message routing, 361
managing; distribution groups;	about, 16, 152
dynamic distribution groups;	least-cost path, determining, 365.
security groups	See also IP site links
for address lists, 232	site-based, 97–99
creating e-mail address policies, 411	message size restrictions, 199, 228, 386
for dynamic groups, 220, 222	for Pickup directory, 403
memory requirements, 4 memory usage, tracking, 513	Message Tracking tool, 19 message tracking (Transport servers), 26,
message attachments	491–497
data files for, 111	reviewing logs manually, 495–497
direct file access (Outlook Anywhere),	searching logs, 493–495
475–479	MessageTracking directory, 492
size restrictions, 199	messaging layer, Exchange Server 2007,
viewing without opening applications,	3, 21
482-485	Messaging Options
message categorization, 27	(Outlook Web Access), 77
message count (mailboxes), 189	messaging protocols. See entries at IMAP4;
Message Count (message queues), 521	entries at POP3

messaging records management, 315-336	configuring URLs and
applying policy to user mailboxes, 315,	authentication, 447
331-334	HTTP virtual servers, 431-445
applying to mailbox servers, 334-336	user account settings, 171
content settings, 322–326	wireless browser access, 80, 82-83
deploying managed custom folders,	wireless synchronization with Exchange,
329-330	80, 81-82
mailbox folders, 317-322	Microsoft Exchange Service Host, 13
cmdlets for managing, 321-322	Microsoft Exchange Speech Engine service, 13
viewing and configuring, 317-320	Microsoft Exchange System Attendant
messaging roles, 21-27	service, 13
integrating with Active Directory, 27-29	Microsoft Exchange Transport service,
managing with Exchange Server 2007	13, 115
setup, 41–42	Microsoft Exchange Unified Messaging
processor configurations for, 22-23	service, 13
Microsoft Command Shell, 20	Microsoft Forefront Security, 506
Microsoft Excel documents, viewing	Microsoft IIS Log File Format, 501
without opening applications, 482	Microsoft Internet Explorer 6.0 API, 72
Microsoft Exchange Active Directory	Microsoft Internet Explorer browsers, 73
Topology service, 12	Microsoft Management Console, 8
Microsoft Exchange ADAM service, 12	Microsoft Mobile Information Server, 33
Microsoft Exchange Anti-Spam Update	Microsoft .NET Framework, 8
service, 12	Microsoft Network Monitor, 19
Microsoft Exchange EdgeSync service, 12	Microsoft Outlook Startup Wizard, 46, 47
Microsoft Exchange File Distribution	Microsoft Outlook Web Access, 43, 71-80
service, 12	browser view (user interface), 75-80
Microsoft Exchange IMAP4 service, 12	connecting to mailboxes and shared
Microsoft Exchange Information Store	non-mail data, 74–75
service, 12, 110, 116	getting started with, 72-73
Microsoft Exchange Mail Submission	managing, 431–447
Service, 12	configuring URLs and
Microsoft Exchange Mailbox Assistants	authentication, 446
service, 12	enabling and disabling features,
Microsoft Exchange Monitoring service, 12	433-435
Microsoft Exchange POP3 service, 13	HTTP virtual servers, 431-445
Microsoft Exchange Replication Service, 13	Microsoft PowerPoint documents, viewing
Microsoft Exchange Search Indexer	without opening applications, 482
service, 13	Microsoft Search (Exchange) service, 13
Microsoft Exchange Server. See entries at	Microsoft Server ActiveSync directory
Exchange Server	(HTTP virtual servers), 433
Microsoft Exchange Server ActiveSync,	Microsoft Windows File Shares, 73
80-84	Microsoft Windows Mobile-enabled
configuring access and browsing, 83	devices. See mobile devices
mailbox policies, 462-471	Microsoft Windows SharePoint Services, 73
assigning, 470	Microsoft Word documents, viewing
creating, 464	without opening applications, 482
optimizing, 468	migrating to Exchange Server 2007, 32
removing, 471	Minimum Password Length setting
managing, 431-447	(mailbox policy), 465

mobile access, managing	mount-Database cmdlet, 146, 308, 562
Exchange Server ActiveSync, 431-447	mount problems, troubleshooting, 561
configuring URLs and authentication, 447	mounting databases, 305-309
HTTP virtual servers, 431-445	mounting mailboxes on alternate
Outlook Web Access, 431-447	services, 561
configuring URLs and	move-DatabasePath cmdlet, 146, 312
authentication, 446	move-Mailbox cmdlet, 142, 192, 194, 562
enabling and disabling features,	move-OfflineAddressBook cmdlet, 243
433-435	move-StorageGroupPath cmdlet,
HTTP virtual servers, 431-445	147, 277
mobile devices, 80-84	Move To A Managed Custom Folder
mobile devices, features of	option, 324
Autodiscovery, 459-460	Move To Deleted Items Folder option, 324
direct file access, 475-479	moving databases, 310-312
Direct Push, 461	moving mailboxes, 192-198, 561
Exchange ActiveSync Mailbox Policy,	importing and exporting data, 197
462-471	using Exchange Management
password recovery, 474	Console, 193
Remote Device Wipe, 471–474	using Exchange Management Shell, 194
remote file access, 479-482	moving offline address books, 243
WebReady Document Viewing, 482–485	moving public folders, 358
Mobile Devices options (Outlook Web	moving storage groups, 275-277
Access), 77	moving to Exchange Server 2007 from
Mobile Information Server, 33	previous version, 32-35
mobile messaging users, managing, 71-91	Mozilla Firefox browsers, Outlook Web
devices and wireless access, 80-84	Access and, 73
Outlook Web Access, 71–80	MS Exchange EdgeSync service, 29, 508
remote mail and Outlook Anywhere,	subscribing Edge Transport servers,
84-91	390-395
Modify Owner permission, 251	MS Exchange IMAP4, 508
Modify Permissions permission, 251	MS Exchange OWA, 508
monitoring Exchange Server, 505–518	MS Exchange POP3, 508
managing essential services, 509	MS Exchange Transport Service, 508
message queues, 518–524	MS Exchange Unified Messaging, 508
deleting messages from, 524	MS Mail connector, 33
forcing connections to, 523	MSExchange Anti-Spam Update, 507
refreshing queue view, 522	MSExchange Assistance, 507
summaries and states, 520–521	MSExchange Messaging Policies, 508
suspending and resuming, 523	MSExchange System Attendant
working with messages, 522	Mailbox, 507
messaging components, 510	MSExchangeADAccess, 507
performance alerting, 512–518	MSExchangeFDS, 508
performance tracking and logging,	MSExchangeIS, 507
491–504	MSExchangeIS Mailbox Store, 507
connectivity logging, 503–504	MSExchangeIS Public Store, 507
message tracking (Transport servers),	MSExchangeRepl, 508
491-497	MSExchangeTransport.exe service, 13, 115
protocol logging, 497–502 server configuration changes, 490	MSXML 6.0, 26 multihomed HTTP virtual servers, 435
ocivei comiguiamon changes, 190	manification virtual servers, TJJ

multilanguage environments, display	]
names in, 191	]
multimaster replication, 108	
MX records, 366	
N	]
names. See contact names; display names;	
logon names; user names	]
names, changing	]
address lists, 237	
databases, 312	]
public folders, 358	
storage groups, 282	]
Navigator. See Netscape Navigator browsers	]
NCSA Common Log File Format, 501	]
.NET Framework, 8	
Netscape Navigator browsers, Outlook Web	
Access and, 73	]
network layer, Exchange Server 2007, 3	]
new-AcceptedDomain cmdlet, 407	]
new-ActiveSyncMailboxPolicy cmdlet, 466	
new-AddressList cmdlet, 233	
new-Alias cmdlet, 126, 129	(
new-AutodiscoverVirtualDirectory	
cmdlet, 460	
new-DistributionGroup cmdlet, 138, 217	(
new-DynamicDistributionGroup cmdlet,	
140, 221	
new-EdgeSubscription cmdlet, 392	
new-EmailAddressPolicy cmdlet, 412	
new-JournalRule cmdlet, 396	
new-Mailbox cmdlet, 142, 164, 185, 188	
new-MailboxDatabase cmdlet, 144, 289	
new-MailContact cmdlet, 134, 176	
new-MailUser cmdlet, 158	
new-ManagedContentSettings cmdlet, 326	
new-ManagedFolder cmdlet, 321	
new-ManagedFolderMailboxPolicy	
cmdlet, 330	(
new-OfflineAddressBook cmdlet, 239	(
new-OWAVirtualDirectory cmdlet, 432	(
new-PublicFolderDatabase cmdlet, 145, 298	
new-ReceiveConnector cmdlet, 378	(
new-RemoteDomain cmdlet, 417	(
new-RoutingGroupConnector cmdlet, 383	
new-SendConnector cmdlet, 369	(
new-Service cmdlet, 126, 129	
new-StorageGroup cmdlet, 147, 270	

new-TransportRule cmdlet, 399

New verb (cmdlets), 124

Next Hop Domain (message queues), 521 Next Retry Time (message queues), 521 NNTP (Network News Transport Protocol), 264 Transport servers and, 26 None permission (delegated users), 64 None permission (public folders), 354 None role (mailbox permissions), 67 Nonediting Author permission (public folders), 353 Nonediting Author role (mailbox permissions), 67 nonpersistent message queues, 114 nonterminated errors (cmdlets), 128 normal (full) backups, 532 with Backup Wizard, 535 creating manually, 538 Notes folder, 318 Notes segmentation (OWA), 434 Novell GroupWise connector, 33 Ntds.dit file, 108

## 0

OAB directory (HTTP virtual servers), 433, 446 OABs (offline address books), 237-244 changing server for, 243 configuring clients to use, 240 configuring for remote access, 445-447 creating, 238 default for mailbox databases, setting, 290 deleting, 243 no need to replicate, 33 properties of, 241 rebuilding, assigning times for, 240 rebuilding manually, 241 setting default, 241 object access events, auditing, 258 off-site storage of backups, 531 offline address books. See address books, managing offline backups, 531, 537 On Fast Networks option (Outlook Anywhere), 91 On Slow Networks option (Outlook Anywhere), 91 online address lists. See address lists,

managing

online backups, 531, 537

Online Maintenance In Progress database	Outlook Web Access, 43, 71-80
state, 306	browser view (user interface), 75-80
Opera browsers, Outlook Web Access	connecting to mailboxes and shared
and, 73	non-mail data, 74–75
operating systems, Outlook Web Access	getting started with, 72-73
and, 73	managing, 431-447
Options feature (Outlook Web Access), 76	configuring URLs and
Organization Configuration node, 15, 100,	authentication, 446
100-102, 245	enabling and disabling features,
organizations, 97–108	433-435
original location, restoring to, 545	HTTP virtual servers, 431–445
Out Of Office Assistant (Outlook Web	-OutVariable parameter (cmdlets), 128
Access), 77	OWA. See Outlook Web Access
out-of-office messages, 228	OWA directory (HTTP virtual servers),
sending to remote domains, 417	433, 446
Outbound Connection Failure Retry	Owner permission (public folders), 353
Interval (Minutes) option, 374	Owner role (mailbox permissions), 67
Outbox folder, 318	
managing, 105	Р
-OutBuffer parameter (cmdlets), 128	pager alerts, forwarding mailboxes
outgoing message delivery queues, tracking,	for, 188
503-504	parent objects, 245
Outlook 2007 clients, 43	Partner connector type, 368, 377
adding accounts to, 52	passive clustered Mailbox servers
checking private and public folders, 56	Exchange Server installation and, 9
configuring for the first time, 44-49	installing and deploying new, 35
dial-up connections for. See remote mail	Password Expiration setting (mailbox
leaving mail on server (POP3), 54-55	policy), 466
mail profiles, 67–69	passwords
managing Exchange Server Service, 58-67	for accounts, 154
delivery and processing, 58-63	requiring changes to, 157, 163, 170
folder permissions, granting, 66-67	setting, 157, 163
multiple Exchange mailboxes, 63-66	for .pst files, 61
Outlook Anywhere with, 89–91	recovery of, 474
public folders	Remote Device Wipe, 471-474
adding items to, 347-350	PATH environment variable, 125
creating, 342	pausing Exchange Server services, 117
reconfiguring for Exchange, 51	pausing HTTP virtual servers, 444-445
repairing and changing accounts, 52–54	PBX requirements, 25
search and advanced search, 284	PDF documents, viewing without opening
Windows Mail on same computer, 45	applications, 482
Outlook Anywhere feature, 43, 85	performance
creating Outlook profiles for, 89-91	auditing Exchange activity, 257-259
deploying, 454-458	configuration options, 258
Outlook junk e-mail filter lists, 10	continuous replication and, 267
Outlook mail profile, 67	full-text indexing, 284
Outlook profiles	monitoring. See monitoring Exchange
for dial-up connections, 86-89	Server
for Outlook Anywhere, 89–91	public folder management, 351

tracking, 491-504	PollInterval property (OAB distribution
connectivity logging, 503-504	point), 445
message tracking (Transport servers),	POP3 configuration, 447-454
491-497	authentication, 450-451
protocol logging, 497-502	bindings, 449-450
troubleshooting, 19, 489	connection settings, 452
performance alerting, 512-518	enabling services, 448-449
Performance Monitor, 19, 510	logging, 497-502
performance objects, 510	message retrieval settings, 453-454
Performance Troubleshooter tool, 19, 489	POP3 e-mail servers, 44
Permanently Delete option, 325	changing e-mail configuration, 54
permissions, 245–253	first-time configuration, 47-49
about, 250-252	leaving mail on servers, 54-56
assigning (Active Directory Users and	user account settings, 171
Computers), 249–250	POP3 protocol with Windows Mail, 49
for mailboxes, 66–67	portability, database, 561
giving to others, 202	ports
message tracking logs, 492	Direct Push feature, 461
predefined security groups, 246-249	HTTP virtual services, 435-437
protocol logging, 497	messaging protocols (POP3 and IMAP4),
public folders, 353–355	448, 449–450
security groups for. See security groups	posting to public folders (Outlook),
speed of data recovery, 531	347-350
using administration roles, 253-256	postmaster address and mailbox, 386
persistent message queues, 114	powershell command (Windows
personal folders, 60–63	PowerShell), 8, 123-125
backing up, 62	cmdlets with, 124, 126. See also cmdlets
Personal Folders Backup Tool, 62	non-Windows PowerShell commands, 125
phones, browser-enabled. See mobile	running and using, 122
devices	power supply requirements, 6
physical components, 3	PowerPoint documents, viewing without
physical memory, tracking usage of,	opening applications, 482
513-515	predefined managed default folders, 317
Pickup directory, 399-404	Preferences (Outlook Web Access), 83
configuring or moving, 401	preinstallation hardware requirements, 4-6
messaging limits, 403	Premium Client segmentation (OWA), 434
processing speed, 402	Premium version, Outlook Web Access,
Pocket PC, configuring wireless access with,	72, 75
83. See also mobile devices	Prepend The Subject With String action
poison message queue, 519	(transport rules), 397
policies for e-mail addresses, 105, 409-415	previewing dynamic group
creating, 410	memberships, 224
editing and applying, 413	primary data file (Database.edb)
removing, 414	for mailbox data, 112
viewing, 409	for message queues, 115
policies for managed folders, 315, 329,	naming, 265
331-334	primary log file, 113, 265
policies for mobile mailbox access, 462-471	for mailbox data, 112
policy change events, auditing, 258	for message queues, 115

private computers	removing, 41
direct file access (Outlook Anywhere), 476	renaming, 312
inactivity and, 74	replication, configuring, 301
remote file access (Outlook Anywhere),	setting maintenance interval, 310
479-482	setting storage limits, 299-300
WebReady Document Viewing, 423	Public Folder Management Console, 19, 338
process threads, tracking, 515	configuring public folders, 352
process tracking, 258	creating public folders, 343
processing e-mail messages, managing,	mail-enabling public folders, 348
58-63	public folder servers, 337
processor configurations for messaging	public folders, 337–360
roles, 22-23	accessing, 337-342
processor requirements, 4	accessing with Outlook Web Access, 74
product keys, 7, 95, 96	continuous replication of, 268, 271
Programs And Features, managing roles	copying, moving, and deleting, 358–360
with, 41	creating
Prohibit Post At storage limit, 299	with Exchange Management Shell, 344
Prohibit Send And Receive At storage limit,	in Microsoft Outlook, 342
206, 292	with Public Folder Management
Prohibit Send At storage limit, 206, 292	Console, 343
prompting for mail profile, 69	data files for, 111
protocol logging, 26, 497–502	database portability and, 561
HTTP virtual servers, 500–502	Exchange Server 2007 and, 73
protocol settings for user accounts, 170	moving mailboxes and, 192
province-specific filters	propagating settings and data, 357
for address lists, 232	renaming, 358
creating e-mail address policies, 411	settings management, 351–360
for dynamic groups, 220, 222	statistics on, 345–346
pst files, 60. See also personal folders	Public Folders address list, 230  Public Folders compensation (OWA), 434
importing and exporting mailbox data, 197	Public Folders segmentation (OWA), 434
public certificates, 155	Publishing Author permission (public
public computers	folders), 353
direct file access (Outlook Anywhere), 476	Publishing Author role (mailbox
inactivity and, 74	permissions), 67
remote file access (Outlook Anywhere),	Publishing Editor permission (public
479-482	folders), 353
WebReady Document Viewing, 423	Publishing Editor role (mailbox
Public directory (HTTP virtual servers), 433	permissions), 67
public folder databases, 263, 296–305	push-Location cmdlet, 126, 129
adding items to, using Outlook, 347–350	
creating, 297	Q
default for mailbox databases, setting, 290	queue at point of failure, 99
deleting, 313	queue view, refreshing, 522
mounting and dismounting, 305-309	Queue Viewer, 19, 519, 520
moving, 310–312	queues for messages, 114-116
recovering deleted items from, 304	connectivity logging, 503–504
recovering folders from, 359	kinds of, 518–519
recovery of, 530	local continuous replication (LCR) and,
referrals, configuring, 302-304	278

monitoring, 518-524	recipient filtering, 10, 421	
deleting messages from queues, 524	recipients, 104	
forcing connections to, 523	administrative settings, 104-108	
refreshing queue view, 522	limits on, setting, 386	
summaries and states, 520-521	searching for, in message tracking	
suspending and resuming queues, 523	logs, 494	
working with messages, 522	records management, 315-336	
quotas. See limits, storage/size; limits, usage	applying policy to user mailboxes, 315, 331–334	
R	applying to mailbox servers, 334-336	
RAID, 5	content settings, 322-326	
RAM requirements, 4	deploying managed custom folders,	
Read All Properties permission, 250	329-330	
Read Exchange Information	mailbox folders, 317-322	
permission, 251	cmdlets for managing, 321-322	
Read Exchange Personal Information	viewing and configuring, 317-320	
permission, 251	Recover Deleted Items segmentation	
read-Host cmdlet, 126, 129	(OWA), 434	
Read Permissions permission, 251	recovering deleted mailboxes, 294	
Read Phone and Mail Options	recovering from deletion	
permission, 252	mailbox database items, 295	
Read Value(s) permission, 251	mailboxes, 294	
Readiness Checks page, Exchange Server	public folder database items, 304	
2007 Setup, 39	public folders, 359	
Ready state (message queues), 521	from transport dumpster queues, 388	
real-time block lists, 423-427	recovering lost passwords, 474	
exceptions and global lists, 427	recoverserver mode, 528, 560	
multiple, prioritizing, 426	recovery of Exchange Server services, 119	
preventing on internal servers, 427	recovery plan, 528-531	
rebuilding content indexes, 285	full-text indexes, 285	
rebuilding offline address books	storage groups, 267	
manually, 241	recovery storage groups (RSGs), 110, 263,	
setting time for, 240	527, 554-559. See also storage	
Receive As permission, 251	groups	
Receive connectors (e-mail routing),	creating and using, 554	
152, 362	removing, 559	
creating, 375-378	restoring and mounting recovery	
getting list of, 497	database, 556-557	
protocol logging, 497–502	selecting and restoring mailboxes, 558	
viewing and managing, 380–382	Redirect The Message To Addresses action	
receive restrictions, 200	(transport rules), 398	
receiving message size, limits on, 200	redirecting cmdlet output, 132	
Recipient Configuration node, 15, 100,	redirecting users to alternate URLs, 440	
104-108	refreshing queue view, 522	
creating new mail-enabled accounts,	Regional Settings (Outlook Web Access),	
155-158	78	
creating new mailbox-enabled accounts,	relay domains, 404	
162-164	releases. See entries at versions	
mail-enabling existing accounts, 159-160	relicensing an Exchange Server, 97	

Reminders And Notifications segmentation remove-PublicFolderDatabase cmdlet, (OWA), 434 145, 313 remote delivery queues, 519 remove-ReceiveConnector cmdlet, 381 Remote Device Wipe, 471-474 remove-RemoteDomain cmdlet, 419 remote domains, 415-419 remove-RoutingGroupConnector cmdlet, 383 creating, 416 messaging options for, 417 remove-SendConnector cmdlet, 371 removing, 419 remove-StorageGroup cmdlet, 147 viewing, 415 remove-StorageGroupCopy cmdlet, 283 remote file access (Outlook Anywhere), remove-TransportRule cmdlet, 399 479-482 Remove verb (cmdlets), 124 remote mail, 84 removing creating Outlook profiles for, 86-89 accepted domains, 408 remote shared folders, backing up to, 551 address lists, 237 Remote state (message queues), 521 bindings for HTTP virtual servers, 437 remounting databases, 308 bindings for messaging protocols, 450 remove-AcceptedDomain cmdlet, 408 contacts, 180 remove-ActiveSyncMailboxPolicy distribution and security groups, 229 cmdlet, 471 e-mail address policies, 475 remove-AddressList cmdlet, 237 e-mail addresses, 169 remove-ADPermission cmdlet, 203, 356 Edge Transport subscriptions, 394 remove-AutodiscoverVirtualDirectory Exchange ActiveSync Mailbox cmdlet, 460 policies, 471 journal rules, 396 remove-DistributionGroup cmdlet, 138, 229 mail-enabled security groups, 214 remove-DistributionGroupMember cmdlet, mail profiles, 68 memberships in groups, 218 139, 217 remove-DynamicDistributionGroup cmdlet, messages from message queues, 524 140, 229 offline address books, 243 remove-EdgeSubscription cmdlet, 395 permissions, 256 remove-EmailAddressPolicy cmdlet, 415 public folder databases, 41 remove-ExchangeAdministrator cmdlet, 256 recovery storage groups (RSGs), 559 Remove From Server options, 55, 56 remote domains, 419 remove-JournalRule cmdlet, 396 servers, 33, 41 remove-Mailbox cmdlet, 174 SMTP connectors, 371, 380 remove-MailboxDatabase cmdlet, 144, 313 transport rules, 399 remove-MailboxPermission cmdlet, 202 user accounts, 161 remove-MailContact cmdlet, 180 renaming remove-MailUser cmdlet, 136, 161 address lists, 237 remove-ManagedContentSettings databases, 312 cmdlet. 327 public folders, 358 remove-ManagedFolder cmdlet, 321 storage groups, 282 remove-ManagedFolderMailboxPolicy repairing Outlook 2007 accounts, 52 Replay directory, 399-404 cmdlet, 330 remove-OfflineAddressBook cmdlet, 244 configuring or moving, 401 remove-OWAVirtualDirectory cmdlet, 432 processing speed, 402 ReplayQueueLength (LCR statistic), 280 remove-PublicFolderClientPermission cmdlet, 355 ReplaySuspend (LCR statistic), 280

ReplaySuspendComment (LCR statistic),	resuming local continuous replication, 273	
280	resuming message queues, 521, 523	
replicating public folders, 33, 296, 301, 337, 341, 352	resynchronizing local continuous replication, 274–275	
replication, continuous. See continuous	retention of content in managed folders, 322	
replication	retention of deleted items, 526	
Replication In Process database state, 306	mailbox databases, 291	
Replication Message Size Limit setting, 301	mailboxes, 207	
reply-to address, setting, 170	public folder databases, 299	
reputation, IP. See IP reputation service	public folders, 352	
reputation, sender, 10	Retrieve Items That Meet The Following	
Require Alphanumeric Passwords setting	Conditions option, 88	
(mailbox policy), 464	Retry state (message queues), 521	
Require Encryption On Device setting	Reviewer permission (delegated users), 64	
(mailbox policy), 465	Reviewer permission (public folders), 354	
reserve log files, 113, 265	Reviewer role (mailbox permissions), 67	
for mailbox data, 112	revoking access. See permissions	
for message queues, 115	roles. See messaging roles	
reserving rooms or equipment, 182. See also	room mailboxes, 181, 181-183	
equipment mailboxes; room	All Rooms address list, 230	
mailboxes	creating, 184-185	
resource forest organization, transitioning	routing group connectors, 383	
to, 34	Routing Log Viewer, 19	
responsibility for backup and recovery, 531	routing messages, 361	
restart-Service cmdlet, 126, 129	about, 16, 152	
restarting services, 510	least-cost path, determining, 365. See also	
Restore-StorageGroupCopy cmdlet, 148	IP site links	
restoring from backup	site-based, 97-99	
Exchange Server 2007 data, 525	RPC over HTTP, 85	
choosing backup options, 531-532	RSGs (recovery storage groups), 110, 263,	
cloning Edge Transport server	527, 554-559. See also storage groups	
configurations, 560	creating and using, 554	
database mount problems,	removing, 559	
troubleshooting, 561	restoring and mounting recovery	
disaster recovery plan, creating,	database, 556-557	
528-531	selecting and restoring mailboxes, 558	
mounting mailboxes on alternate	RSS Feeds folder, 318	
services, 561	RTM release, Exchange Server 2007, 7	
recoverserver mode, 560	upgrading, 37	
selected mailboxes only. See recovery	Rules segmentation (OWA), 434	
storage groups		
Windows Server 2003, 533-546	S	
Windows Server 2008, 546-554	S/MIME segmentation (OWA), 434	
personal folder data, 62	Scheduled state (message queues), 521	
restrictions on mailbox use, 199-207	schedules	
for distribution and security groups, 227	for backups, 531, 549	
resume-Service cmdlet, 127, 129	for IP site links, 98	
resume-StorageGroupCopy cmdlet, 149, 273	for offline address books rebuilds, 240	

scheduling with mailboxes, 181, 181-183	availability configuration, 265-266
All Rooms address list, 230	default membership in, 248
creating, 184-185	deleting, 229
schema data, storing, 16	essential management tasks, 225-229
scope	changing group name information, 225
journal rules, 395	configuring membership, 217
recipient configuration, 106	delivery reports and out-of-office
security groups, 210	messages, 228
SCR (standby continuous replication), 267	e-mail address management,
Search (Exchange) service, 13, 285	225-226
Search Folders segmentation (OWA), 434	hiding from address lists, 226
searching	mail-enabling groups, 212-214
content indexing, 283-285	message size restrictions, 228
Global Catalogs, 109	usage restrictions, 227
message tracking logs, 493-495	predefined, 246-249
Outlook Web Access address book, 76	spam prevention, 420-429
Second Storage Group, 264	filtering mail. See filtering e-mail
secondary log files, 113, 265	messages
for mailbox data, 112	preventing on internal servers, 429
for message queues, 115	real-time block lists, 423-427
secure mode, Forefront Security, 11	Transport servers, 389-390
Secure Socket Tunneling Protocol Service, 12	when to use, 210
security, 13-14, 245-259. See also entries at	Seeding (LCR statistic), 280
policies	segmentation, 433-435
antispam and antivirus capabilities, 9-11	Send As permission, 251
data protection requirements, 5	Send As permissions, 202
permissions management, 245-253.	public folders, 356
See also permissions	Send Bounce Message action (transport
assigning (Active Directory Users and	rules), 398
Computers), 249-250	Send connectors (e-mail routing), 152, 362
predefined security groups, 246-249	366-372
using administration roles, 253-256	configuring DNS lookups, 373
policies, 105, 409-415	creating, 366-370
creating, 410	getting list of, 497
editing and applying, 413	protocol logging, 497-502
removing, 414	setting limits, 374–375
viewing, 409	viewing and managing, 371–375
public folders, 337	send restrictions, 200
Receive connectors (e-mail routing), 381	Send To permission, 251
Remote Device Wipe, 471–474	senders
unauthorized use of mail-enabled groups,	filtering, 420
227	ID verification, 10
security groups, 14–15, 209, 209–218	reputation scoring, 10
assigning permissions, 245	searching for, in message tracking
in Active Directory Users and	logs, 494
Computers, 249–250	sending message size, limits on, 200
using administration roles, 253-256	Sent Directly To Me filter (remote mail), 89
auditing Exchange activity, 257-259	Sent Items folder, 318
configuration options, 258	managing, 105

Sent To A Member Of A Distribution List	set-MailUser cmdlet, 136
(transport rule condition), 397	set-ManagedContentSettings cmdlet,
Sent To People (transport rule condition),	327
397	set-ManagedFolder cmdlet, 321
Sent To Users Inside Or Outside The	set-ManagedFolderMailboxPolicy cmdlet,
Corporation (transport rule	330
condition), 397	set-OfflineAddressBook cmdlet, 242
Server Configuration node, 15, 95, 100,	set-OwaVirtualDirectory cmdlet,
102-104	479, 482, 484
server CPU utilization tracking, 515	set-POPSettings cmdlet, 449
server mailboxes, 58-60	set-PublicFolder cmdlet, 352
Server Manager, 19	set-PublicFolderDatabase cmdlet, 145, 300,
Server Role Selection page, Exchange Server	302, 304, 309, 310, 312
2007 Setup, 38	set-ReceiveConnector cmdlet, 381
server roles, 21–27	set-RemoteDomain cmdlet, 418
integrating with Active Directory, 27–29	set-RoutingGroupConnector cmdlet, 383
managing with Exchange Server 2007	set-SendConnector cmdlet, 371
setup, 41–42	set-Service cmdlet, 127, 130
processor configurations for, 22–23	set-StorageGroup cmdlet, 147
servers. See Exchange servers	set-StorageGroupCopy cmdlet, 282, 283
services for Exchange Server, 11	set-TransportRule cmdlet, 399
session time-out (HTTP virtual servers), 438	set-TransportServer cmdlet, 387, 388, 400,
set-AcceptedDomain cmdlet, 408	401, 403, 491, 503
set-ActiveSyncMailboxPolicy cmdlet, 469	set-User cmdlet, 137, 172
set-AddressList cmdlet, 236	Set verb (cmdlets), 124
set-AdSite cmdlet, 364	shared computers, inactivity and, 74
set-AdSiteLink cmdlet, 365	shared non-mail data, 73
set-Alias cmdlet, 127, 129	connecting to, with Outlook Web Access,
set-AuthenticodeSignature cmdlet, 127, 129	74–75
set-AutodiscoverVirtualDirectory cmdlet,	SharePoint Services, 73
459	SIDs (security identifiers), 155
set-CASMailbox cmdlet, 471	Silently Drop The Message action (transport
set-Contact cmdlet, 135	rules), 398
set-Date cmdlet, 127, 129	single-copy clusters, 23
set-DistributionGroup cmdlet, 138	single folder, restoring to, 546
set-DynamicDistributionGroup cmdlet,	single-instance message storage, 113
140, 223	site-based routing, 97–99
set-EmailAddressPolicy cmdlet, 414	site bindings, HTTP virtual servers,
set-ExecutionPolicy cmdlet, 127, 130	435-437
set-Group cmdlet, 140	site links, 98, 303, 362
set-IMAPSettings cmdlet, 449	viewing and managing details, 364
set-JournalRule cmdlet, 396	site membership determination.
set-Location cmdlet, 127, 130	See site-based routing
set-Mailbox cmdlet, 143, 332, 333, 334	64-bit processors, 5
set-Mailbox Chidict, 115, 332, 333, 331 set-MailboxDatabase cmdlet, 144, 291, 293,	I/O performance for Mailbox servers, 24
309, 310, 312, 562	size
set-MailboxServer cmdlet, 335	mailbox, 189
set-MailContact cmdlet, 135	messages, restrictions on, 199, 228
set-MailPublicFolder cmdlet, 350	public folders. 345–346

size limits. See also storage limits	spam prevention, 420-429
connectivity logs, 503	filtering mail. See filtering e-mail messages
mailbox database, 291	preventing on internal servers, 429
mailboxes	real-time block lists, 423-427
global, 205	exceptions and global lists, 427
for individual mailboxes, 205	Transport servers, 389-390
moving mailboxes and, 193	special-purpose mailboxes, 181-189
managed custom folders, 320	permitting others to access, 202
message size restrictions, 199, 228, 386	Spelling Checker segmentation (OWA), 434
for Pickup directory, 403	Spelling Options (Outlook Web Access), 78
message tracking logs, 493	SSL (Secure Sockets Layer)
protocol logging files, 497	bindings for messaging protocols and, 450
public folder databases, 299-300	enabling on HTTP virtual servers,
public folders, 352	437-438
smart hosts, 366, 368	Standard CALs, 7
SMP requirements, 5	standard distribution groups, 209,
SMTP (Simple Mail Transport Protocol),	209-218. See also distribution
448	groups
accepted domains, 404-408	deleting, 229
changing type and identifier, 407	essential management tasks, 225–229
creating, 406–407	changing group name information, 225
removing, 408	configuring membership, 217
protocol logging, 497–502	creating groups, 215–217
Transport servers and SMTP services, 26	delivery reports and out-of-office
SMTP addresses	messages, 228
for contacts, 176, 179	e-mail address management, 225-226
for distribution and security groups, 225	hiding from address lists, 226
selecting for accounts, 157, 160	message size restrictions, 228
for users, creating new, 169	usage restrictions, 227
SMTP connectors, 362	when to use, 210
protocol logging, 497–502	Standard Edition, Exchange Server 2007, 6
Receive connectors (e-mail routing), 152,	upgrading, 97
362	standard indexing, 284
creating, 375-378	standby continuous replication (SCR), 267
getting list of, 497	start-ManagedFolderAssistant cmdlet, 336
viewing and managing, 380–382	Start page, Exchange Server 2007 Setup, 38
routing group connectors, 383	start-Service cmdlet, 127, 130
Send connectors (e-mail routing), 152,	start-Sleep cmdlet, 127, 130
362, 366-372	starting Exchange Server services, 117
configuring DNS lookups, 373	starting HTTP virtual servers, 444–445
creating, 366–370	starting services, 510
getting list of, 497	startup mail profile, selecting, 69
setting limits, 374–375	Startup Repair service, 551
viewing and managing, 371–375	Startup Wizard (Microsoft Outlook), 46, 47
SmtpReceive directory, 499	state of a message queue, 521
SmtpSend directory, 499	state-specific filters
SnapshotBackup (LCR statistic), 280	for address lists, 232
sort order, message (POP3 and IMAP4), 453	creating e-mail address policies, 411
SP1 re-release, Exchange Server 2007, 7	for dynamic groups, 220, 222
	a, 8.0 apo, 220, 222

statistics, mailbox, 189	public folder databases, 299-300	
status, database, 306	public folders, 352	
.stm files, 111	StorageGroupName (LCR statistic), 280	
stop-ManagedFolderAssistant cmdlet, 336	Store.exe service, 110	
stop-Service cmdlet, 127, 130	storing data, 16, 108-116	
stopping Exchange Server services, 117	Active Directory data store, 108-109	
stopping HTTP virtual servers, 444-445	capacity requirements, 5	
stopping services, 510	Mailbox servers, 24	
storage groups, 263-269. See also Exchange	information stores, 263-269. See	
Server information store;	information stores	
information stores	availability configuration, 265-266	
availability configuration, 265-266	availability improvement, 267-269	
availability improvement, 267–269	backup and recovery, 526, 552-554	
backup and recovery, 526, 552-554	circular logging, 281	
circular logging, 281	cmdlets for managing, 147	
cmdlets for managing, 147	continuous replication of, 267–269	
continuous replication of, 267-269	creating, 269-270	
disabling, suspending, or resuming, 273	deleting, 283	
enabling, 271–272	moving, 275–277	
initiating or resynchronizing, 274-275	moving mailboxes between, 192-198	
tracking status of, 277–280	number of, disaster recovery and, 530	
verifying LCR copies, 281	renaming, 282	
creating, 269–270	RSGs. See recovery storage groups	
deleting, 283	limits on. See storage limits	
moving, 275–277	message queues, 114–116	
moving mailboxes between, 192–198	connectivity logging, 503–504	
number of, disaster recovery and, 530	off-site storage of backups, 531	
renaming, 282	tracking disk usage, 516	
restoring mailboxes selectively. See	Subject filter (remote mail), 89	
recovery storage groups	submission queue, 518	
RSGs (recovery storage groups), 110, 263,	subnets, associating sites with, 98	
527, 554–559	subscribing Edge Transport servers, 390–395 summaries of messages queues, 520	
creating and using, 554 removing, 559	SummaryCopyStatus (LCR statistic), 280	
restoring and mounting recovery	Sun Solaris operating systems, Outlook	
database, 556–557	Web Access and, 73	
selecting and restoring mailboxes, 558	Suspected state (message queues), 521	
storage limits	suspend-Service cmdlet, 127	
connectivity logs, 503	suspend-StorageGroupCopy cmdlet, 149, 273	
mailbox database, 291	suspending local continuous replication, 273	
mailboxes	suspending message queues, 523	
global, 205	symmetric multiprocessing, 5	
for individual mailboxes, 205	Sync Issues folder, 318	
moving mailboxes and, 193	synchronization	
managed custom folders, 320	Direct Push feature, 81, 461	
message size restrictions, 199, 228, 386	Edge Transport servers. See EdgeSync	
for Pickup directory, 403	service	
message tracking logs, 493	wireless, 80, 81-82	
protocol logging files, 497	configuring, 83	

system events, auditing, 258 transaction files (recovery storage groups), system events, monitoring, 505-508. See also monitoring Exchange Server transaction log files, 270, 527 system files (recovery storage groups), circular logging, 281 storing, 265 system files, storing, 265 transactions, 527 system public folders, 337 Transient Failure Retry Attempts option, system services, managing, 509 Transient Failure Retry Interval (Seconds) option, 374 transitioning to Exchange Server 2007, 33 Tasks folder, 318 transport dumpster, 388 Tasks (Outlook Web Access), 83 Tasks segmentation (OWA), 434 transport limits, setting, 386 transport rules, 396-399 TCP ports. See ports temporary data, storing, 265 Transport servers. See Edge Transport for mailbox data, 112 servers; Hub Transport servers for message queues, 115 trial mode, 95 terminating errors (cmdlets), 128 Troubleshooting Assistant, 561 test-EdgeSynchronization cmdlet, 394 troubleshooting database mount problems, test-IMAPConnectivity cmdlet, 449 test-POPConnectivity cmdlet, 449 troubleshooting Exchange Server 2007. Theme Selection segmentation (OWA), See maintenance of Exchange Server 2007; monitoring Exchange Server third-party mail servers, 45 32-bit processors, 5 I/O performance for Mailbox servers, 24 unauthorized use of mail-enabled groups, threads, tracking, 515 227 UNC file shares, 479 time-out values Direct Push feature, 462 unified messaging, 22, 25, 508 HTTP virtual server connections, 452 user account settings, 171 HTTP virtual servers, 438 Unified Messaging directory (HTTP virtual Time Without User Input Before Password servers), 433 Must Be Re-Entered setting (mailbox Unified Messaging Integration segmentation (OWA), 434 policy), 466 TLS (Transport Layer Security) Unified Messaging servers, 22 authentication administrative settings messaging protocols (POP3 and IMAP4), organization-level, 101 server-level, 102, 104 449, 451 smart hosts, 369, 381 deploying, 25 TMP folder, 25, 27 disaster recovery plan for, 530 Exchange Server installation and, 9, 40 TNEF (Transport Neutral Encapsulation Format), 418 installing and deploying new, 35 integrating with Active Directory, 28 Toolbox node (Exchange Management with previous Exchange Server Console), 18 tracking Exchange Server. See monitoring versions, 31 **Exchange Server** processor configurations for, 22 tracking LCR status, 277-280 site-based routing, 97 traffic routing, 97-99 uninstalling server roles, 36-40

uninterrupted power supply, 6 forwarding mail to. See forwarding e-mail universal scope (security groups), 210 to new addresses UNIX command shell, 121 linked mailboxes, 186 UNIX mail servers, checking private and managing accounts, 153-174 public folders, 56-58 adding mailboxes, 165 unreachable queue, 519 contact information, setting/changing, unsolicited commercial e-mail, 420-429 filtering mail. See filtering e-mail messages creating accounts, 154-164 preventing on internal servers, 429 default reply-to address, 170 real-time block lists, 423-427 deleting mailboxes, 172-174 exceptions and global lists, 427 display and logon names, 154, 167 Transport servers, 389-390 e-mail address management, 169 unwanted e-mail, 420-429 finding mailboxes, contacts, and filtering mail. See filtering e-mail messages groups, 153 preventing on internal servers, 429 server alias and display name, 168 real-time block lists, 423-427 Web, wireless, and protocol options, exceptions and global lists, 427 Transport servers, 389-390 membership in groups, managing, 217 update-AddressList cmdlet, 233, 236 recovering deleted mailboxes, 294 update-EmailAddressPolicy cmdlet, room and equipment mailboxes, 182 412, 414 update-PublicFolderHierarchy cmdlet, 357 update-StorageGroupCopy cmdlet, 149, 274 validating licensing, 95-96 updating antispam data, 390 -Verbose parameter (cmdlets), 128 upgrading Exchange Server 2007 RTM, 37 verbs with cmdlets, list of, 124 upgrading from previous versions. See verification of message senders, 10 migrating to Exchange Server 2007 Verify Data After Backup option, 536 UPS requirements, 6 verifying Edge Transport subscriptions, 394 URLs for Web and mobile access, 445-447 verifying LCR copies, 281 redirecting to alternate, 440 versions Use Cached Exchange Mode option, 60 Exchange Server 2007. See editions of user domains, 155 Exchange Server 2007 moving mailboxes between, 195. See also Outlook Web Access, 72 moving mailboxes viewing all recipients, 106 User Mailbox feature (Outlook Web virtual memory, tracking usage of, 513-515 Access), 76 virtual servers, 431-445 user-management cmdlets, 136 connection restrictions and time-out user names, 155 values, 438 users and user accounts, 151-152 controlling access to, 440-444 account passwords, requiring changes to, ports, IP addresses, and host names, 157, 163, 170. See also passwords, for 435-437 accounts protocol logging for, 500-502 redirecting users to alternate URLs, 440 assigning permissions, 245 using Active Directory Users and segmentation, 433-435 Computers, 249-250 SSL, enabling, 437-438 using administration roles, 253-256 starting, stopping, and pausing, 444-445 auditing activity, 257-259 Volume Shadow Copy Service (VCC), 532 VSS (Volume Shadow Copy Service), configuration options, 258 deleting accounts, 173 532, 551

598	W3C Extended Log File Format
W	
W3C E	xtended Log File Format, 501
waiting	for disk access, 517
Warnin	g event level, 505
Warnin	g Message Interval setting, 293, 299
Web ac	cess (using OWA), 43, 71-80
brow	ser view (user interface), 75-80
conn	ecting to mailboxes and shared non-
1	nail data, 74-75
gettir	ng started with, 72-73
mana	iging, 431–447
COI	nfiguring URLs and authentication,
4	146
ena	abling and disabling features,
4	133-435
НТ	TP virtual servers, 431-445
Web br	owsers
Outlo	ook Web Access and, 73
wirel	ess access, 80, 82-83
	tions for user accounts, 170
WebDA	V (Web Distributed Authoring and
7	Versioning), 71

WebReady Document Viewing, 482-485 -WhatIf parameter (cmdlets), 128

When Any Of The Recipients (transport

Greater Than Or Equal To Limit

(transport rule condition), 397

Words (transport rule condition),

When The Subject Field Contains Specific

When The Subject Field Or The Message **Body Contains Specific Words** 

(transport rule condition), 397

Windows 2000 operating system, Outlook

Windows 98 operating system, Outlook

Windows authentication, HTTP virtual

checking private and public folders, 57

configuring for the first time, 49-51

Web Access and, 73

Web Access and, 73

servers, 441

Windows File Shares, 73

Windows Mail clients, 43

adding accounts to, 52

Windows Installer, 37

Windows event logs, 505-508

rule conditions), 397

397

When The Size Of Any Attachment Is

Web Access and, 73 Windows Media Encoder, 26 Windows Mobile-enabled devices. See mobile devices Windows modifications from Exchange Server 2007, 11-15 Windows operating systems, Outlook Web Access and, 73 Windows PowerShell, 8, 123-125 cmdlets with, 124, 126. See also cmdlets non-Windows PowerShell commands, 125 running and using, 122 Windows Server 2003, Outlook Web Access and, 73 Windows Server Backup tool, 547 Windows SharePoint Services, 73 Windows XP operating system, Outlook Web Access and, 73 wiping remote devices. See Remote Device Wipe wireless access, 80-84 browser access, 80, 82-83 configuring, 83 synchronization access, 80, 81-82 user account settings, 170 With A Spam Confidence Level (SCL) Rating That Is Greater Than Or Equal To Limit (transport rule condition), Word documents, viewing without opening applications, 482 World Wide Web Publishing Services, 13 Write All Properties permission, 250 Write Exchange Information permission, 251 Write Exchange Personal Information permission, 252 write-Output cmdlet, 127, 130 Write Phone and Mail Options permission, 252

leaving mail on server (POP3), 56 Outlook 2007 on same computer, 45 repairing and changing accounts, 52-54 Windows ME operating system, Outlook

## Х

X.509 certificates, 437

Write Value(s) permission, 251