

# Microsoft Azure Network Security

Securing Your Cloud Workloads at the Network Level



## Nicholas DiCola Anthony Roman

Foreword by Jonathan Trull, General Manager, Security Solutions and Incident Response Business, Microsoft

## FREE SAMPLE CHAPTER

н

ЦE

in



# Microsoft Azure Network Security

Nicholas DiCola Anthony Roman

#### **Microsoft Azure Network Security**

Published with the authorization of Microsoft Corporation by Pearson Education, Inc.

Copyright © 2021 by Pearson Education, Inc.

All rights reserved. This publication is protected by copyright, and permission must be obtained from the publisher prior to any prohibited reproduction, storage in a retrieval system, or transmission in any form or by any means, electronic, mechanical, photocopying, recording, or likewise. For information regarding permissions, request forms, and the appropriate contacts within the Pearson Education Global Rights & Permissions Department, please visit www.pearson.com/permissions

No patent liability is assumed with respect to the use of the information contained herein. Although every precaution has been taken in the preparation of this book, the publisher and author assume no responsibility for errors or omissions. Nor is any liability assumed for damages resulting from the use of the information contained herein.

ISBN-13: 978-0-13-725204-6 ISBN-10: 0-13-725204-8

Library of Congress Control Number: 2021933677

#### ScoutAutomatedPrintCode

#### TRADEMARKS

Microsoft and the trademarks listed at http://www.microsoft.com on the "Trademarks" webpage are trademarks of the Microsoft group of companies. All other marks are property of their respective owners.

#### WARNING AND DISCLAIMER

Every effort has been made to make this book as complete and as accurate as possible, but no warranty or fitness is implied. The information provided is on an "as is" basis. The author, the publisher, and Microsoft Corporation shall have neither liability nor responsibility to any person or entity with respect to any loss or damages arising from the information contained in this book or from the use of the programs accompanying it.

#### SPECIAL SALES

For information about buying this title in bulk quantities, or for special sales opportunities (which may include electronic versions; custom cover designs; and content particular to your business, training goals, marketing focus, or branding interests), please contact our corporate sales department at corpsales@pearsoned.com or(800) 382-3419.

For government sales inquiries, please contact governmentsales@pearsoned.com.

For questions about sales outside the U.S., please contact intlcs@pearson.com.

EDITOR-IN-CHIEF Brett Bartow

EXECUTIVE EDITOR Loretta Yates

SPONSORING EDITOR Charvi Arora

DEVELOPMENT EDITOR Songlin Qiu

MANAGING EDITOR Sandra Schroeder

SENIOR PROJECT EDITOR Tracey Croom

COPY EDITOR Charlotte Kughen

INDEXER Cheryl Ann Lenser

PROOFREADER Donna Mulder

TECHNICAL EDITOR Mike Martin

EDITORIAL ASSISTANT Cindy Teeters

COVER DESIGNER Twist Creative, Seattle

COMPOSITOR codeMantra

# **Contents at a Glance**

	Acknowledgments	Х
	About the authors	xi
	Foreword	xii
	Introduction	xiii
Chapter 1	Introduction to Azure Network Security	1
Chapter 2	Secure Azure Network architectures	17
Chapter 3	Controlling traffic with Azure Firewall	35
Chapter 4	Traffic Inspection in Azure Networks	61
Chapter 5	Secure application delivery with Azure Web Application Firewall	79
Chapter 6	Mitigating DDoS attacks	103
Chapter 7	Enabling Network Security log collection	123
Chapter 8	Security monitoring with Azure Sentinel, Security Center, and Network Watcher	141
Chapter 9	Combining Azure resources for a wholistic network security strategy	165
	Index	181
	IIIIIEA	101

This page intentionally left blank

# Contents

	Acknowledgments	x
	About the authors	хі
	Foreword	xii
	Introduction	xiii
Chapter 1	Introduction to Azure Network Security	1
	Network connectivity	1
	Current threats and challenges	9
	Azure Network Security	
	Core security and firewall features	13
	Summary	15
Chapter 2	Secure Azure Network architectures	17
	Best practices	
	Network architectures	
	Cloud native	23
	Hybrid connectivity	24
	Hub and spoke	28
	Azure Virtual WAN	29
	Summary	
Chapter 3	Controlling traffic with Azure Firewall	35
	The role of Azure Firewall in secure architecture	
	Network segmentation for security	36
	What is Azure Firewall?	37
	Understanding Firewall components	37
	Getting traffic to Azure Firewall	38
	Integrating with other traffic management	42
	Advanced features	
	DNS settings	45
	Forced tunneling	46

	SNAT Control	47
	Traffic inspection	48
	Rule types	
	Network rules	49
	Application rules	50
	DNAT rules	51
	Rule processing	53
	Azure Firewall Manager	53
	Firewall policies	54
	Hub virtual networks	57
	Secured virtual hubs	58
	Third-party security services	59
	Summary	60
Chapter 4	Traffic Inspection in Azure Networks	61
	Azure Firewall Premium	61
	Deploying Azure Firewall Premium	63
	TLS inspection	64
	Intrusion detection and prevention	68
	Using full URLs for traffic management	70
	Network Watcher packet capture	
	Summary	
Chapter 5	Secure application delivery with Azure	
	Web Application Firewall	79
	Integrating WAF into app delivery architecture	80
	Load Balancing Options	81
	WAF types	83
	WAF deployment	
	Before deployment	84
	Policy creation	85
	Policy management	91
	WAF rules and tuning	<b>92</b>
	Policy deployment and tuning process	92

	OWASP rules	93
	Bot management rules	97
	Custom rules	98
	Exclusions	100
	Policy assignment for tuning	101
	Summary	
Chapter 6	Mitigating DDoS attacks	103
	How Azure DDoS Protection Works	103
	The mitigation pipeline	104
	DDoS Protection Basic versus Standard	106
	DDoS Protection Options for PaaS Services	108
	Enabling Azure DDoS Protection Standard	108
	Create a DDoS Protection plan	109
	Associate VNets to the DDoS Protection plan	110
	Finishing deployment	111
	Validation and testing	112
	Metrics	112
	Validation with BreakingPoint Cloud	115
	Log samples	119
	Application resiliency	120
	Summary	121
Chapter 7	Enabling Network Security log collection	123
	Azure Firewall	
	Web Application Firewall	129
	Azure DDoS Protection Standard	132
	Azure Bastion	
	Network Security Groups	
	Diagnostic settings at scale	139
	Summary	

Chapter 8	Security monitoring with Azure Sentinel, Security Center, and Network Watcher	141
	Security Center	
	Security policies	142
	Custom policy definitions	144
	Azure Defender	147
	Azure Sentinel	148
	Data connectors for network security	149
	Analytic rules and incidents	150
	Custom Rules	153
	Workbooks	153
	Playbooks	156
	Hunting	159
	Network Watcher	161
	Тороlоду	161
	IP Flow Verify	162
	Summary	
Chapter 9	Combining Azure resources for a wholistic	
	network security strategy	165
	Simple virtual network design	165
	Virtual network isolation	166
	Network security groups	166
	Hub-and-spoke topology	167
	VNet peering	167
	Routing	168
	Hybrid Access	168
	Integrating PaaS services	169
	Secure administrative access	170
	Remote access	171
	Role-based access control (RBAC)	171

Application design scenarios	
Application Gateway behind Front Door	173
Azure Kubernetes application	175
Firewall or WAF?	176
Network Security Monitoring	. 176
Data collection strategy	176
Cloud secure posture management	177
Summary	. 178
Index	181

## Acknowledgments

The authors would like to thank Loretta Yates and the entire Microsoft Press/Pearson team for their support in this project, Jonathan Trull for writing the foreword, and also the Azure Network Security Engineering Team (Yair Tor, Ido Frizler, Teresa Yao), Ajeet Prakash, David Fosth, Ken Hollis, and Mark Simos.) Thanks also goes to Mike Kassis for the great work writing Chapter 8. We would also like to thank Mike Martin for reviewing this book.

**Nicholas** would also like to thank: My wife and children for supporting me while I worked on this book and my co-author and friend, Anthony Roman, for his hard work on this book.

**Anthony** would also like to thank: My wife and kids for tolerating groggy mornings after late nights spent working on these chapters. Thanks to Nicholas for suggesting this project and holding me to deadlines.

## About the authors

#### Nicholas DiCola

Nicholas is the principal director of the Cloud Security Customer Experience Engineering (CxE) team. CxE helps customers with deployments of Cloud Security products such as Azure Security Center, Azure Sentinel, Azure Network Security, Azure Information Protection, Microsoft Defender for Identities, and Microsoft Cloud Application Security. CxE is responsible for driving use of Cloud Security products and taking feedback from customers to improve the products. Nicholas has been with Microsoft since 2006 when he started in Microsoft Consulting Services. He has a Master of Business Administration with a concentration in information systems and various industry certifications such as CISSP and CEH. You can follow Nicholas on Twitter at @mastersecjedi.

#### **Anthony Roman**

Anthony is the senior PM manager leading the Azure network security Get-To-Production team within Cloud Security CxE. The team works with customers and network security engineering to ensure that products are fulfilling customer security requirements. Anthony joined Microsoft in 2019 and has held positions in IT and security since he made the transition from bartender to IT security professional a decade earlier. His Bachelor of Arts degree in philosophy is complemented by several industry certifications and plenty of on-the-job and home lab experience. He currently lives in Philadelphia with his wife and two children and can often be seen walking around the city in search of parks and restaurants.

## Foreword

I am writing this foreword amid one of the largest and most invasive cybersecurity breaches in history—Solorigate. A sophisticated, nation-state actor was able to infiltrate a well-known supplier of network monitoring and management solutions. The threat actor injected a backdoor into the supplier's build system, and the backdoor was then signed with a valid certificate and pushed to approximately 18,000 customers. What made this attack particularly novel was the fact that the threat actor leveraged their access to on-premises systems to then pivot and begin accessing cloud services, which appeared to be their primary target. The attacker also attempted to hide their level of access by leveraging Azure Service Principals to blend in with standard traffic and access patterns.

With attacks like Solorigate, it is essential to have a strong understanding of how to properly segment, protect, and monitor your cloud estate. Microsoft Azure is one of the dominant public clouds available in the market today and is used extensively by both governments and commercial enterprises. Microsoft Azure offers hundreds of different cloud computing solutions to organizations that allow them to innovate quickly, increase the digital experiences for customers and employees, and reduce large outlays in capital for data centers and hardware.

While cloud computing offers amazing benefits, it also introduces risks that security and IT teams must properly manage. In this book, Nicholas and Anthony cover the foundational security services and design patterns that organizations should adopt to protect and monitor their Azure workloads. I can think of no more qualified individuals than Nicholas and Anthony to provide practical, real-world implementation guidance regarding the design of secure Azure networking architectures. From preventing volumetric DDoS attacks to monitoring security logs with Azure Sentinel, this book covers everything you need to jump-start your journey into Azure security architecture and engineering.

For every IT leader using Microsoft Azure, put this on your team's required reading list!

We are in the fight to deter cyberattacks together, and I applaud the effort that Nicholas and Anthony have put into making this essential material accessible to a broader audience. For all those who are working tirelessly to protect your organizations' data and computer systems, thank you! Look after yourselves and each other.

-Jonathan C. Trull

## Introduction

Welcome to *Microsoft Azure Network Security*, a book that is intended to provide detailed information about the capabilities of the major network security components of Azure along with recommendations for how to put them all together. We pay the closest attention to what we consider the core network security resources: Azure Firewall, Azure WAF, and Azure DDoS Protection Standard. Going beyond the function of the network security components themselves, we also emphasize the value of logging and integration with other security services like Azure Sentinel.

We wrote this book from a vantage point inside Engineering at Microsoft, working closely with both the product groups in control of the development of the technology and with customers who implement the technology in their networks. Network security is a complex intersection of networking, security, and cloud operations, and our hope is that we have covered the important pieces of all of these.

This book was finished just before the public release of Azure Firewall Premium, so details are as complete as possible. Please expect the product to evolve over time.

## Who is this book for?

*Microsoft Azure Network Security* is for anyone who has a technical role that involves Azure deployments. Cloud administrators, engineers, and architects will find value in the how-to implementation details. Networking teams can gain context for how to integrate Azure native services into the broader architecture. Security professionals will be able to use this book as a guide for both secure Azure network architecture and network security monitoring strategy.

## How is this book organized?

This book is arranged into nine chapters, which represent some broad themes:

- Chapters 1 and 2 discuss the broad theme of cloud network security and introduce the Azure components that address it.
- Chapters 3, 4, 5, and 6 concentrate on the core Azure network security resources: Azure Firewall, Azure WAF, and Azure DDoS Protection Standard.

- Chapters 7 and 8 address logging, monitoring, and integration with other Azure security components such as Azure Sentinel and Security Center.
- Chapter 9 brings everything together to connect the concepts of secure network architecture and security monitoring as they apply to all the Azure network security tools.

## Errata, updates, & book support

We've made every effort to ensure the accuracy of this book and its companion content. You can access updates to this book—in the form of a list of submitted errata and their related corrections—at:

MicrosoftPressStore.com/AzureNetworkSecurity/errata

If you discover an error that is not already listed, please submit it to us at the same page.

For additional book support and information, please visit *MicrosoftPressStore*. *com/Support*.

Please note that product support for Microsoft software and hardware is not offered through the previous addresses. For help with Microsoft software or hardware, go to *http://support.microsoft.com*.

## Stay in touch

Let's keep the conversation going! We're on Twitter: http://twitter.com/MicrosoftPress.

#### Chapter 2

# Secure Azure Network architectures

C hapter 1, "Introduction to Azure Network Security," covers some basics to Azure networks and the current threat landscape. Given this, it is ever more important to define your Azure network architecture to meet needs but allow for network security and containment in the event of a breach.

Many organizations used perimeter-based networks that assume all systems behind the perimeter are trusted. This type of network defense is obsolete. Zero Trust networks are the next evolution that eliminates the trust based on network location. Zero Trust typically integrates user and device information, such as location and health state, which is run through a policy engine to determine whether access should be permitted or denied. In Zero Trust, a user in the corporate office on a managed machine might be able to access a cloud-based highly sensitive application, but when they go home, the same access may be limited (block downloading) or denied.

Layering cloud security into your Azure deployments as part of a Zero Trust approach allows for limiting or containing an attack if it does occur. In a simple form, having all IaaS VMs on one subnet would allow an attacker to quickly pivot between machines. Breaking the machines into groups by function and moving them to separate virtual networks (vNet) and applying Network Security Groups (NSGs) to the virtual networks can prevent an attacker from pivoting at all.

This chapter explains the best practices to a good network architecture, various types of network architectures in Azure, and how network security services can be layered in to protect these architectures.

### **Best practices**

Before diving into network architectures, it's important that we quickly mention Azure Well-Architected Framework. The framework consists of the following five pillars:

- Cost Optimization
- Operational Excellence
- Performance Efficiency

- Reliability
- Security

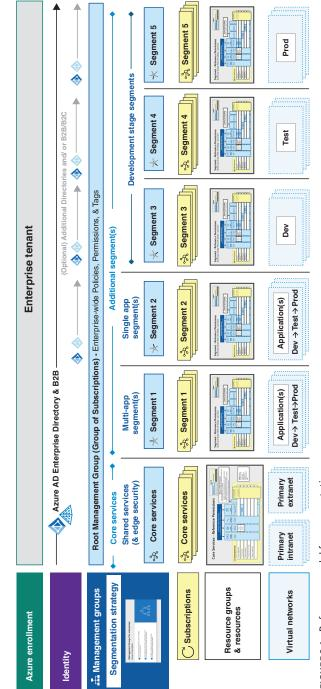
NOTE To read more on Azure Well-Architected Framework, see *https://aka.ms/AzNSBook/AWAF*.

The Azure Well-Architected Framework gives you a way to apply the best practices and principles to your applications or services. Security is one of the most important aspects of architecture. It provides assurance for the CIA (confidentiality, integrity, and availability) triad against attacks and loss of data. Losing these assurances can hurt an organization's reputation, business operations, and revenue. If you don't cost optimize your architecture, your return might be lower, but if you don't secure your architecture, there might be no returns at all.

Under the pillar of security, network security and containment is a key topic that organizations must adhere to for protecting their cloud deployments. Here are the best practices for network security and containment:

- Align network segmentation with enterprise segmentation strategy
- Centralize network management and security
- Evolve security beyond network controls
- Build a security containment strategy
  - Define an internet edge strategy
  - Decide on an internet ingress/egress policy
  - Mitigate DDoS attacks
  - Design virtual network security technology
- Decide use of legacy network security technology
- Enable enhanced network visibility

The first best practice is to align network segmentation with enterprise segmentation. Organizations need to define how they will segment the enterprise starting from the top so that all teams (identity, network, app teams, and so on) are building and working to the same strategy. The following graphic depicts a reference enterprise segmentation from the Well-Architected Framework. Here the organization has created a central identity store, uses Management Groups to apply central policies and permissions, and has broken networks into segments that align with enterprise segments of subscriptions and resources. Figure 2-1 shows a segmentation reference model that can be used as a starting point.





Under the core services, the organization has centralized network management and security. This is the second best practice for network security. By centralizing network management and security, the organization can prevent applications or segments from being created that do not adhere to the network security strategy. Very often organizations that don't centralize have new resources created in the cloud with a direct connection to the internet and little to no network security applied. This results in attacks against those resources that we know are unavoidable! Centralizing network management and security ensures new segments are protected and leverages the tools and expertise of the network and security teams. The following graphic depicts the reference for network security applied using the enterprise segmentation strategy. Figure 2-2 is a possible model for centralized network management and security.

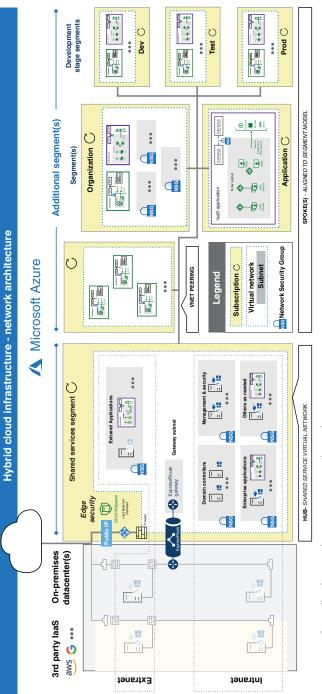
In this design, the shared services segment is a hub virtual network providing core services, connectivity to on-prem, and public connectivity. By using this design, the organization can control ingress/egress (north-south) traffic from the hub and apply to all spokes. The next best practice is to define an internet edge strategy. Organizations need to choose how they will protect against from internet-based attacks. There are two primary choices:

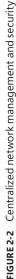
- Use cloud native controls, such as Azure Firewall and Web Application Firewall This approach typically implements basic security that is good enough for common attacks but is well integrated into the platform.
- Use partner virtual network appliances (available in the Azure Marketplace)
   This approach often provides advanced features that protect against sophisticated
   attacks, but can cost more. An organization may also have existing knowledge/skills on
   the partner virtual network appliances.

The organization must decide based on experience and requirements. Once decided, the next detail is to apply ingress/egress policy baseline. In perimeter-based networks, many organizations would allow network traffic from internal to internet over HTTP/80 and HTTPS/443. This was fine until attackers started using HTTP(s) outbound to conduct command and control of exploited machines. In the era of Zero Trust, the concept starts with deny all outbound and only allows what is needed. It can't be as broad as HTTP(s), and it must be more restrictive to allow HTTP(s) to specific domain names. Using this approach makes it significantly harder for attackers because they can't use their command and control nodes and need to find another way.

Let's take a look at the ingress side, too. By using cloud native controls, instead of having to allow RDP/SSH inbound on the firewall, organizations can use services like Azure Bastion and Azure Security Center (ASC) Just-in-time VM (JIT) access. Azure Bastion allows remote management access using HTTPs and would not require opening the firewall at all. Because Bastion is integrated into the Azure portal, organizations could apply Azure Active Directory Conditional Access to the Azure portal, which would apply Zero Trust to remote management of VMs. ASC JIT integrates with Azure Firewall, which again means RDP/SSH would not need to be open all the time to all sources but could be opened on demand to only specific sources (client machine IP or a specific subnet). Both of these examples are part of the best practice to evolve security beyond network controls. They now factor in identity, device, and application as part of access to the VM incorporating Zero Trust principles.

Reference enterprise design - Azure network security





For public-facing applications and services, it's imperative to protect against DDoS attacks. Cloud providers, including Azure, provide DDoS protection at the network layer to protect the platform. Organizations should also apply DDoS protection at higher layers to protect their applications. This type of protection typically profiles the application usage and uses machine learning to look for anomalous traffic. The service should proactively protect the application before degradation. Azure provides DDoS protection service, which is covered in Chapter 6, "Mitigating DDoS attacks."

Moving inward, organizations need to design network subnet security for their network segments. It is recommended that you plan for growth of resources in subnets over time and group resources in subnet by common roles and functions. Allow for larger IP address subnets on virtual networks to support expansion. If an organization has one subnet with five different resources, it needs to create NSG rules to support the different roles. Grouping resources allows for NSG configuration to be simplified and not get out of hand over time. It's important to apply the principle of least privilege at the NSG to limit and contain traffic between subnets and virtual networks (east-west traffic). If an attacker somehow makes it into a virtual machine, maybe due to an application vulnerability, they won't be able to pivot to other machines in other virtual networks. This is also referred to as micro-segmentation.

Organizations should enable enhanced network visibility as a best practice. Network logs should be integrated with the organization SIEM (security information and event management). This provides better visibility either through network log detection rules, the ability to query the data in the event of an incident for further investigation, or the ability to dashboard the data to look for trends and interesting changes for the central network and security teams. We cover monitoring in Chapter 8, "Security monitoring with Azure Sentinel, Security Center, and Network Watcher."

Lastly, organizations have some existing or legacy network security technologies, like IDS/ IPS, that they must decide whether to bring to the cloud. The recommendation is to evaluate these technologies and favor newer Zero Trust technologies where appropriate and look to cloud-native versions of where machine learning and artificial intelligence can be provided to replace or advance these types of technologies.

## **Network architectures**

When planning or designing any service or application deployment to the cloud it's imperative you start with a well-architected design. After defining a network strategy based on the previously discussed best practices, an organization can apply that to the architecture that meets their needs. The following architectures are just a few of the commonly used examples and how the best practices for network security are applied to them.

## **Cloud native**

In recent years, it is entirely possible that a company was created and running with an entirely cloud-based set of services, which means they have no on-prem servers running, and they are using SaaS applications and hosting their service purely in the cloud. The following graphic depicts a simple cloud-native architecture where the organization might be using a few public services. The company has deployed its web application in Azure using purely PaaS services. This architecture is simple and can be secured by leveraging firewall features built into storage and SQL PaaS. Storage and SQL could be configured to block internet access and restrict it to the App Service web app. The following list covers some advantages and disadvantages:

- Advantages
  - Simple
  - Leverages network security services built into PaaS
- Disadvantages
  - Traffic is not routed through any central controlling service or device.
  - Each PaaS service has its own network security configuration.

Figure 2-3 shows a simple cloud-only set of services that an organization might be using.

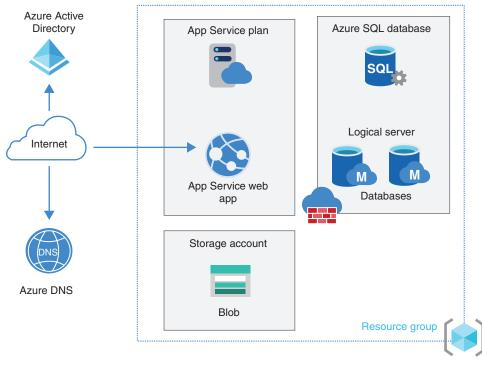


FIGURE 2-3 Diagram of cloud-only native services

As you can see from the next example, most architectures are not that simple. A startup may be, but as the company's service grows, it may need to expand to something more complex. Picture a company that has built a purely cloud-based application. It needs to deliver this application globally to its customers.

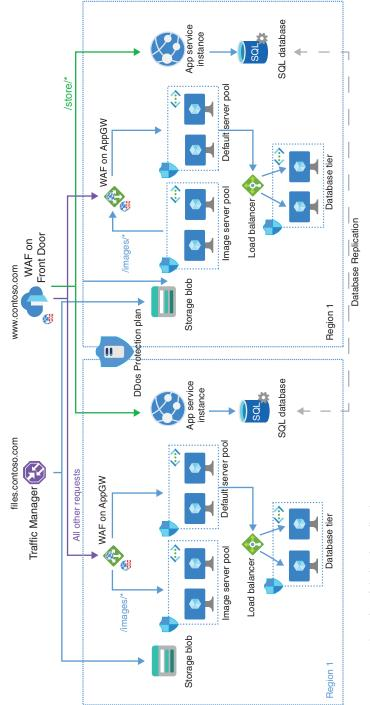
Here the application is global, which means traffic needs to be load balanced for both HTTP(s) and non-HTTP(s) traffic using Front Door and Traffic Manager. Front Door and Traffic Manager provide that load balancing. Web Application Firewall (WAF) is enabled on Front Door to defend the application at the network edge. Moving deeper in the stack, application gateway is then used in each region to load balance traffic to the VMs running the web application. WAF is also enabled on App Gateway to further protect the application. Why? WAF on Front Door supports geo-filtering, rate limiting, and Azure managed default rule sets, whereas WAF on App Gateway supports ModSec Core Rulesets (CRS). WAF is covered in depth in Chapter 5, "Secure application delivery with Azure Web Application Firewall." As another protection, DDoS Protection Standard is enabled in the tenant and applied to all virtual networks. DDoS protects any public IPs (PIP) of the application gateways in this architecture. DDoS is covered in Chapter 6. Lastly, NSGs are added to control east-west traffic. This layered approach provides additional defense in depth to the application. Following are the advantages and disadvantages:

- Advantages
  - Leverages network security at all layers.
  - Various network security services provide protection against many types of attacks.
- Disadvantages
  - Traffic between virtual networks is not routed through any central controlling service or device.
  - Each PaaS service has its own network security configuration.

Figure 2-4 is an architecture for a global web application with the various services used across the regions.

## Hybrid connectivity

Next up are more common architectures used as there are many organizations with existing on-premise networks that need to be connected to Azure and their workloads deployed there.





#### ExpressRoute with VPN (ER/VPN) failover

In this architecture, ExpressRoute provides a connection that does not route over the internet and, in case of failure, a VPN backup path. The traffic is secured from on-premise to Azure. Once in Azure, WAF on App Gateway protects the web tier. Each subnet has an NSG to limit and contain traffic to only what is needed with rules appropriate for each subnet. For example, a rule to allow RDP or SSH from the management subnet IP range to the web tier and business tier IP range. The SQL database is configured with a service endpoint to provide direct connectivity to the service. No services or VMs have public internet access in this architecture. The following are the advantages and disadvantage:

- Advantages
  - Various network security provides protection against attacks.
  - Connectivity from on-premise is secure.
  - Remote management is secured from the management subnet only.
- Disadvantage
  - Traffic between virtual networks is not routed through any central controlling service or device.

Figure 2-5 is an ER/VPN architecture where on-premise connects to Azure over ExpressRoute and VPN.

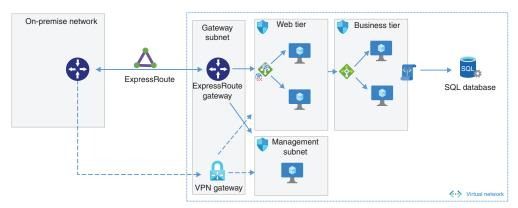


FIGURE 2-5 ER/VPN architecture

#### DMZ

The DMZ (demilitarized zone) architecture enables a secure hybrid network that extends an on-premises network to Azure. This forces traffic coming from on-premise bound for the internet to route through the network virtual appliance (NVA) in the cloud. The advantage to this design is that all traffic passes through the NVA, which can control and provide advanced inspection of the traffic. Because the NVA has a PIP, applying DDoS to protection against

attacks adds another layer of protection to the workload. The following are the advantages and disadvantage:

- Advantages
  - Traffic is routed through a central device, which can control and limit traffic flows.
  - Various network security services provide protection against many types of attacks.
- Disadvantage
  - NVA requires additional management and configuration for HA.

Figure 2-6 shows the DMZ architecture and connections.

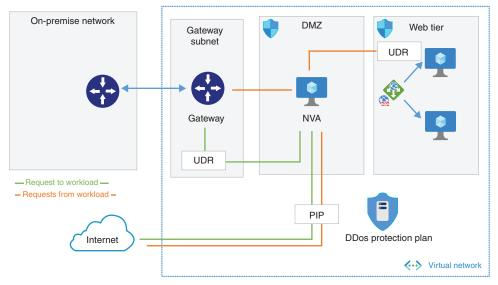


FIGURE 2-6 DMZ architecture

Expanding on this architecture, in Figure 2-7 we see that the architecture layers in Azure Bastion, which provides secure RDP (remote desktop protocol) and SSH (secure shell) access to the virtual machines. Azure Firewall has replaced the NVA to provide a cloud native approach. Azure Firewall has the advantages of being a fully managed PaaS. It can auto-scale as needed and provide built-in high availability. With an NVA, organizations must manage high availability, load balancing, and the appliance software themselves. Following are the advantages and disadvantage:

- Advantages
  - Cloud native services such as Azure Firewall and Bastion require less management and configuration.
  - Key traffic is routed through a central device, which can control and limit traffic flows.
  - Various network security services provide protection against many types of attacks.

- Disadvantage
  - Workloads are not fully isolated behind the firewall.

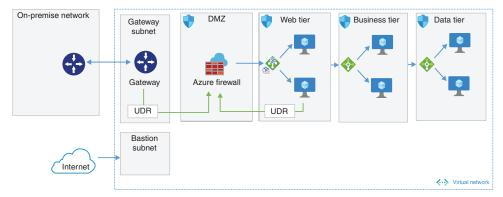


FIGURE 2-7 DMZ architecture with Azure Bastion

## Hub and spoke

The hub virtual network acts as a central point of connectivity for on-premise networks, meaning on-prem is just another spoke. All traffic is routed through the hub virtual network. The spoke virtual networks create an isolated network to contain traffic to the specific workloads. This could be spokes for prod versus dev or workload or front end vs back end. Central services could be deployed in the hub as a separate subnet or a spoke virtual network. In the hub, Azure Firewall or an NVA is deployed to provide additional protection to east-west traffic between the spokes. This is an ideal architecture because it allows for expansion and contraction over time by adding or removing spokes. For multiregion, additional hubs are deployed to the region with region spokes connected. Hubs between regions can be connected using vNet peering, site-to-site VPN, or virtual WAN. The main difference between virtual WAN and hub and spoke is that virtual WAN is a managed offering. The following are the advantages and disadvantages:

- Advantages
  - Central services can provide cost savings by sharing them across workloads.
  - Hub virtual network can create separation of duties for IT (security, infrastructure) and workload (DevOps).
- Disadvantages
  - It is complex to manage as spoke numbers grow.
  - Spoke-to-spoke traffic must pass through the hub.

Figure 2-8 is a hub and spoke architecture.

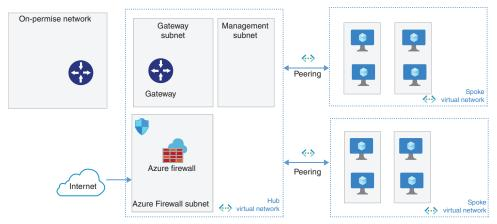


FIGURE 2-8 Hub-and-spoke architecture

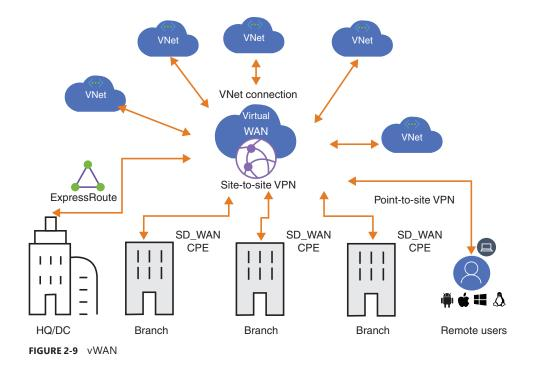
## **Azure Virtual WAN**

Azure vWAN is a service that brings together all of the benefits of previously discussed hybrid architectures into a single interface. Virtual WAN (vWAN) includes functionalities for branch, site-to-site VPN, point-to-site VPN, ExpressRoute, intra-cloud connectivity, routing, and Azure Firewall. vWAN is built on the hub and spoke architectures and enables global network connectivity.

The following resources are part of vWAN:

- **virtualWAN** This resource is an overlay of the Azure network and contains multiple resources.
- Hub This is a Microsoft-managed virtual network. It contains various endpoints like VPN Gateway and ExpressRoute gateway to provide connectivity to on-premise or mobile users.
- Hub virtual network connections This is a connection resource to connect the hub to spoke virtual networks.
- Hub-to-hub communication Hubs are deployed in regions and connected to each other in the virtual WAN. This creates a full-mesh architecture allowing traffic between virtual networks, on-premise, and branch sites.
- **Hub route table** This allows the addition of routes to the hub route table.

Figure 2-9 is the basic diagram of vWAN.



#### Connectivity

Virtual WAN provides many types of connectivity, and the advantage is that an organization can use one or all of the various types. They can start with one that is needed today and expand over time as new connectivity requirements arise. There are various methods to connect on-premise to virtual WAN. Site-to-site VPN connections allow on-premise connectivity over an IPSec/IKE connection. Organizations must employ a VPN device or virtual WAN partner device on-premise to establish the S2S VPN. If there is a need for mobile users to have VPN access, a virtual WAN can be configured to provide VPN for users and require a VPN client on the endpoint. ExpressRoute lets organizations connect over a private connection.

Transit connectivity is also provided in virtual WAN. Once connected to the hub, on-premise traffic can be routed to spoke virtual networks. This means user traffic coming from on-prem will route over S2S VPN or ExpressRoute, hit the hub, and use the virtual network connection to the spoke to reach a server. This traverses the same path the opposite way. Virtual WAN also allows transit connectivity between VPN and ExpressRoute. A mobile user over VPN could reach on-premise via the hub. Spoke virtual networks can talk to each other through the hub.

Traffic can travel between two spokes via the hub. Multiple hubs can be added to virtual WAN as well. This will allow spoke virtual networks to talk over the hub-to-hub connection going from spoke to hub to the other hub to the other spoke.

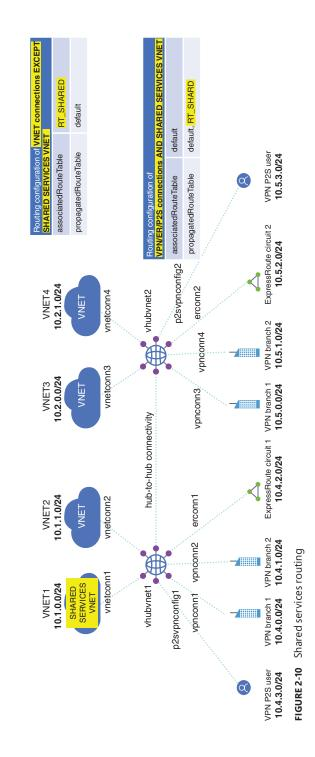
#### Security

Virtual WAN allows organizations to apply virtual hub routing and manage traffic flow within the virtual WAN. Specifically, this can be used to isolate virtual networks, create shared services virtual networks, or route traffic through one of the Azure partner NVAs or Azure Firewall. There is also an option to use Azure Firewall in the hub and integrate partner offerings like zScaler, iBoss, and Checkpoint. In this configuration, Azure Firewall protects private traffic in the hubs and internet/SaaS traffic is routed to the partner service. An organization might have a need to isolate the virtual networks allowing traffic from on-premise to all virtual networks but not virtual network to virtual network. Or perhaps, the organization wants to configure shared services such as domain controllers or file services but doesn't want to allow all virtual network to virtual network traffic. By applying routing these scenarios are achievable.

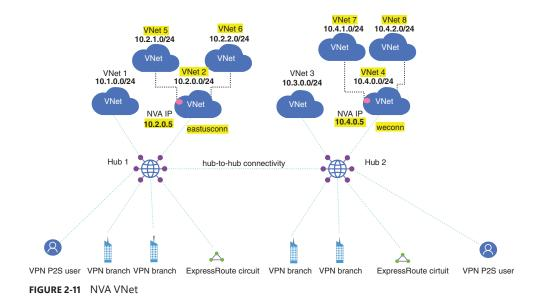
NOTE To route traffic in a virtual WAN, it must be a standard type virtual WAN. See more at *aka.ms/AzNSBook/vWAN*.

In the Shared Services example, nonshared services virtual networks do not learn routes to other nonshared virtual networks but do learn about the shared services virtual network. Shared services are propagated to all virtual networks and branches/VPN using the default table. It is important to understand how routing can be used to limit traffic to only sources and destinations needed. Figure 2-10 depicts an example of the shared services routing.

To layer in security, organizations can deploy an NVA into a virtual network. When using NVA, spokes must be created off of the NVA virtual network that resides in the virtual WAN. This will allow having traffic from workload virtual networks to pass through the NVA. Figure 2-11 shows the NVA VNet added with spokes behind it.



32 Chapter 2 Secure Azure Network architectures



If an organization wants to use cloud native network security, vWAN offers a secure virtual hub, which includes an Azure Firewall instead of using an NVA. Figure 2-12 shows the difference that additional spoke networks are not needed because Azure Firewall can be deployed in the vWAN hub.

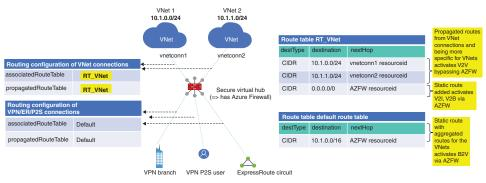


FIGURE 2-12 vWAN with Azure Firewall

## Summary

In this chapter, we covered the importance of using Azure Well-Architected Framework to use best practices when designing networks and network security in Azure. We then reviewed various network architectures that can be used to deploy services and applications in Azure. Each architecture has its advantages and disadvantages and allows for network security in different ways. It is important to leverage the framework at the start and use those practices combined with the sample architectures to meet the needs and requirements of the application being deployed.

## Index

## A

access (distribution) routers, 13 access control, 170-172 Active Directory Certificate Services, 65-66 administrative access, 170-172 AKS (Azure Kubernetes Service), 175 anomaly scoring, 96 application design, 172–176 Application Gateway anomaly scoring, 96 bot management rules, 98 documentation, 9 load balancing with, 81-82 overview, 5 OWASP rule tuning, 96–97 policy creation, 86-89 rule exclusions, 101 rule logic, 93-96 with WAF (Web Application Firewall), 173-174 application resiliency in DDoS attacks, 120-121 application rules in Azure Firewall, 50-51 full URL filtering with, 70-74 application security. See WAF (Web Application Firewall) architectures (Azure), 12-13 administrative access, 170-172 application design, 172–176 Azure Firewall in, 36

best practices, 17-22 cloud native, 23-25 hub and spoke, 28-29, 167-168 hybrid, 24-28, 168-169 isolated, 44, 166 in-line, 44 PaaS service integration, 169-170 security monitoring, 176-178 segmentation, 36 side-by-side, 44 simple virtual network, 165-167 ASC (Azure Security Center). See Security Center associating VNets with DDoS Protection plan, 110–111 attack types, 9-10 Azure architectures, 12-13 administrative access, 170-172 application design, 172-176 Azure Firewall in, 36 best practices, 17-22 cloud native, 23-25 hub and spoke, 28-29, 167-168 hybrid, 24-28, 168-169 isolated, 44, 166 in-line, 44 PaaS service integration, 169-170

security monitoring, 176-178 segmentation, 36 side-by-side, 44 simple virtual network, 165-167 firewall features, 13-15 network security overview, 12 - 13Azure Bastion, 20 logs configuring, 134–135 viewing, 135–136 remote access, 171–172 **Azure DDoS Protection** Basic versus Standard versions, 106-108 deploying Standard tier associating VNets with DDoS Protection plan, 110–111 DDoS Protection plan creation, 109-110 logging and metrics setup, 111-112 steps in, 108 logs configuring, 132-133 samples, 119-120 viewing, 134 mitigation pipeline, 104-105 for PaaS services, 108 types of attacks covered, 103-104 validating and testing

with BreakingPoint Cloud, 115-117 metrics, 112-115 purpose of, 112 Azure Defender, 147–148 Azure Firewall components of, 37-38 configuring for TLS inspection, 66–68 DNS settings, 45-46 logs configuring, 124-126, 145-147 viewing, 126-129 purpose of, 35, 37 remote access, 171 rule processing, 53 rule types, 49 application rules, 50-51 DNAT rules, 51-53 firewall policies and, 55–57 network rules, 49–50 traffic inspection, 48 traffic management forced tunneling, 46-47 NSGs (network security groups), 42 NVAs (network virtual appliances), 43–44 Private Link, 43 routing, 40-42, 168 SNAT (Source Network Address Translation), 47 virtual network peering, 39-40 in vWAN, 33 WAF (Web Application Firewall) versus, 176 Azure Firewall Manager firewall policies, 54–57 hub virtual networks, 57-58 purpose of, 35, 53-54 secured virtual hubs, 58

third-party security services, 59 - 60**Azure Firewall Premium** deploying, 63-64 full URL filtering, 70-74 IDPS settings, 68–70 purpose of, 61–62 TLS inspection, 64–68 configuring Azure Firewall for, 66–68 creating certificates, 65–66 validating, 72-74 Azure Kubernetes Service (AKS), 175 Azure Monitor Log Analytics, 123 Azure Private Link, See Private Link Azure Security Center (ASC). See Security Center Azure Security Center (ASC) Just-in-time VM (JIT) access, 20, 171 **Azure Sentinel** custom rules, 153 data connectors, 149-150 hunting, 159-161 playbooks, 156-159 purpose of, 148-149 rule templates, 150–152 workbooks, 153-156 Azure vWAN. See vWAN (virtual WAN) Azure Web Application Firewall. See WAF (Web Application Firewall) Azure Well-Architected Framework, 17–18

## В

best practices for network architectures, 17–22 administrative access, 170–172 application design, 172–176 hub and spoke, 167–168 hybrid, 168–169 isolated, 166 PaaS service integration, 169–170 security monitoring, 176–178 simple virtual network, 165–167 bot management rules, 97–98 BreakingPoint Cloud, 115–117

## С

CDN (Content Delivery Network), 7-8 centralized management and security, 20 certificates creating, 65-66 trust methods for, 64–65 cloud native architectures, 23 - 25**Cloud Secure Posture** Management (CSPM), 177-178 cloud services attack types, 9–10 shared responsibility model, 11 configuration monitoring, 177-178 configuring Azure Firewall for TLS inspection, 66-68 logs for Azure Bastion, 134–135 for Azure DDoS Protection, 132-133 for Azure Firewall, 124–126, 145-147

for WAF (Web Application Firewall), 129–130 Traffic Analytics, 137–138 connectivity in vWAN, 30–31 Content Delivery Network (CDN), 7–8 CSPM (Cloud Secure Posture Management), 177–178 custom policy definitions, 144–146 custom rules, 98–100, 153

## D

data breaches, 9-10 data collection strategy, 176–177 data connectors in Azure Sentinel, 149-150 DDoS (distributed denial of service) attacks, 13, 22. See also Azure DDoS Protection application resiliency, 120-121 goals and targets, 103 DDoS Protection. See Azure **DDoS Protection** Deep Packet Inspection. See traffic inspection default LAN architecture (DLA), 12 demilitarized zone (DMZ) architecture, 26-28 deploying **Azure DDoS Protection** Standard associating VNets with DDoS Protection plan, 110-111 **DDoS Protection plan** creation, 109-110 logging and metrics setup, 111-112 steps in, 108 Azure Firewall Premium, 63 - 64

WAF (Web Application Firewall) policy creation, 85–91 policy management, 91–92 requirements, 84-85 WAF policies, 92–93 destination network address translation (DNAT) rules in Azure Firewall, 51–53 diagnostic logs. See logs distributed denial of service (DDoS) attacks, 13, 22. See also Azure DDoS Protection application resiliency, 120-121 goals and targets, 103 distribution (access) routers, 13 DLA (default LAN architecture), 12 DMZ (demilitarized zone) architecture, 26-28 DNAT (destination network address translation) rules in Azure Firewall, 51–53 DNS settings for Azure Firewall, 45 - 46documentation for networking services, 8-9 dual perimeters, 10-11

## E

edge routers, 13 enabling. *See* configuring; deploying enhanced network visibility, 22 ER/VPN (ExpressRoute with VPN) failover, 26 exclusions for WAF rules, 100–101 ExpressRoute documentation, 9 overview, 6 ExpressRoute with VPN (ER/ VPN) failover, 26

## F

filtering routers, 13 firewall policies (Azure Firewall Manager), 54-57 firewalls. See also Azure Firewall: WAF (Web Application Firewall) features in Azure, 13-15 host firewalls, 14 hypervisor firewalls, 14 Windows Firewall, 14 flow logs (NSGs), 136 forced tunneling in Azure Firewall, 46-47 Front Door Application Gateway with, 173-174 bot management rules, 98 documentation, 9 load balancing with, 82-83 overview, 5 OWASP rule tuning, 96–97 policy creation, 89-91 rule exclusions, 100-101 rule logic, 93-96 full URL filtering, 70-74

## Η

host firewalls, 14 hub and spoke architectures, 28–29, 167–168 hub virtual networks, 57–58 hunting, 159–161 hybrid architectures, 24–28, 168–169 hypervisor firewalls, 14

IDPS (intrusion detection and prevention systems), 68–70 incidents in Azure Sentinel, 150–152

#### ingress/egress policy baselines

ingress/egress policy baselines, 20–22 in-line architecture, 44 inspection. *See* traffic inspection internet edge strategies, 20 intrusion detection and prevention systems (IDPS), 68–70 IP Flow Verify, 162–163 isolated architecture, 44, 166

## K

Kubernetes, 175

## L

Layer 3 attacks, 104 Layer 4 attacks, 104 Layer 4 load balancing, 81 Layer 7 load balancing, 81 least privilege principle, 36 legacy technologies, 22 Load Balancer documentation, 9 overview, 4 load balancing in application design, 172–173 with Application Gateway, 81-82 with Front Door, 82-83 Layers 4 and 7 load balancing, 81 logs. See also monitoring for Azure Bastion configuring, 134–135 viewing, 135–136 for Azure DDoS Protection, 119-120 configuring, 132–133 viewing, 134 for Azure Firewall configuring, 124-126, 145-147

viewing, 126–129 data collection strategy, 176–177 for NSGs (network security groups), 136–139 purpose of, 123–124 scaling, 139–140 in Traffic Analytics configuring, 137–138 viewing, 139 for WAF (Web Application Firewall) configuring, 129–130 viewing, 131

## Μ

metrics for Azure DDoS Protection, 112–115 mitigation pipeline, 104–105 monitoring. See also logs architecture best practices, 176-178 with Azure Sentinel custom rules, 153 data connectors, 149-150 hunting, 159-161 playbooks, 156–159 purpose of, 148–149 rule templates, 150–152 workbooks, 153-156 with Network Watcher IP Flow Verify, 162–163 purpose of, 161 topology maps, 161–162 with Security Center Azure Defender, 147–148 custom policy definitions, 144-146 purpose of, 141–142 security policy recommendations, 142-144

## Ν

network architectures. See architectures (Azure) network attacks, 104 network controls, evolving security beyond, 20 network rules in Azure Firewall, 49-50 network security groups (NSGs) architecture best practices, 166-167 Azure Firewall versus, 42 logs, 136-139 network segmentation. See segmentation network traffic logging. See logs network virtual appliances (NVAs) Azure Firewall and, 43-44 in DMZ architectures, 26 - 28in vWAN, 31-33 Network Watcher IP Flow Verify, 162–163 overview, 7-8 packet capture with, 74-77 purpose of, 161 topology maps, 161-162 networking services documentation, 8-9 types of, 1–8 NSGs (network security groups) architecture best practices, 166-167 Azure Firewall versus, 42 loas, 136-139 NVAs (network virtual (appliances) Azure Firewall and, 43–44 in DMZ architectures, 26-28 in vWAN, 31-33

## 0

Open Web Application Security Project, 93 OWASP rules, 93–97 anomaly scoring, 96 rule logic, 93–96 tuning, 96–97

#### principle of least privilege, 36 Private Link Azure Firewall and, 43 documentation, 9 overview, 2–3 protocol attacks, 104 public IP addresses, 38, 104–105

## Q

Q10 (Quantum 10 architecture), 12

## R

**RBAC** (role-based access control), 171-172 remote access, 171-172 resource logs. See logs routing in Azure Firewall, 40-42, 168 rule processing (Azure Firewall), 53 rules Azure Firewall, 49 application rules, 50-51 DNAT rules, 51-53 firewall policies and, 55 - 57network rules, 49-50 **Azure Sentinel** custom, 153 templates, 150–152 WAF (Web Application Firewall) bot management, 97-98 custom, 98-100 exclusions, 100-101 OWASP, 93–97 policy deployment and tuning, 92–93, 101–102 purpose of, 92

## S

scaling logs, 139-140 secured virtual hubs, 58 security architecture, 10-11 Security Center Azure Defender, 147-148 purpose of, 141-142 security policies custom definitions, 144-146 recommendations, 142-144 security monitoring. See monitoring security policies custom definitions, 144-146 recommendations, 142-144 segmentation principle of least privilege, 36 reference model, 18-19 service endpoints documentation, 9 overview, 2-3 shared responsibility model, 11 shared services, 31-32 side-by-side architecture, 44 simple virtual network architecture, 165-167 SNAT (Source Network Address Translation), 47 subnet security, 22

## Т

templates for Azure Sentinel rules, 150–152 testing Azure DDoS Protection with BreakingPoint Cloud, 115–117 metrics, 112–115 purpose of, 112

#### Ρ PaaS services Azure DDoS Protection for, 108 integration, 169-170 with Private Link documentation, 9 overview, 2-3 packet capture with Network Watcher, 74-77 peering architecture best practices, 167-168 in Azure Firewall, 39-40 documentation, 8 overview. 2 perimeter models, 10-11 perimeter-based networks, 17, 20 playbooks (Azure Sentinel), 156-159 policies logs, 139-140 Security Center custom definitions, 144-146 recommendations, 142-144 WAF (Web Application Firewall). See also rules creating, 85-91 deployment and tuning, 92-93, 101-102 managing, 91-92

third-party security services with Azure Firewall Manager, 59-60 TLS inspection, 64–68 configuring Azure Firewall for. 66-68 creating certificates, 65-66 full URL filtering, 70-74 validating, 72-74 topology maps, 161–162 **Traffic Analytics** configuring, 137-138 viewing logs, 139 traffic inspection Azure Firewall, 48 Azure Firewall Premium deploying, 63-64 full URL filtering, 70-74 IDPS settings, 68–70 purpose of, 61-62 TLS inspection, 64-68 components of, 61 packet capture with Network Watcher, 74-77 traffic management in Azure Firewall forced tunneling, 46-47 NSGs (network security groups), 42 NVAs (network virtual appliances), 43-44 Private Link, 43 routing, 40-42, 168 SNAT (Source Network Address Translation), 47 virtual network peering, 39-40 Traffic Manager documentation, 9 overview, 4 transit connectivity, 30-31 transport layer attacks, 104 tunina OWASP rules, 96-97 WAF policies, 92–93, 101–102

## U

URL filtering, 70-74

## V

validating **Azure DDoS Protection** with BreakingPoint Cloud, 115-117 metrics, 112-115 purpose of, 112 TLS inspection, 72–74 viewing logs for Azure Bastion, 135–136 for Azure DDoS Protection. 134 for Azure Firewall, 126–129 in Traffic Analytics, 139 for WAF (Web Application Firewall), 131 Virtual Networks. See VNets (Virtual Networks) virtual WAN. See vWAN (virtual WAN) visibility, 22 VNets (Virtual Networks) associating with DDoS Protection plan, 110–111 documentation, 8 hub virtual networks, 57-58 isolation, 166 overview, 1-2 peering architecture best practices, 167-168 in Azure Firewall, 39–40 documentation, 8 overview, 2 Private Link documentation, 9 overview, 2–3 routing, 168 service endpoints

documentation, 9 overview, 2–3 volumetric attacks, 104 VPN Gateway documentation, 9 overview, 6 vWAN (virtual WAN), 29–33 connectivity, 30–31 documentation, 9 overview, 7 resources, 29–30 secured virtual hubs, 58 security, 31–33

## W

WAF (Web Application Firewall) Application Gateway with, 173-174 Azure Firewall versus, 176 deploying policy creation, 85–91 policy management, 91–92 requirements, 84-85 integration of, 80 load balancing with Application Gateway, 81-82 with Front Door, 82–83 Layers 4 and 7 load balancing, 81 logs configuring, 129-130 viewing, 131 overview, 5 purpose of, 79-80 rule types bot management, 97-98 custom, 98-100 exclusions, 100–101 OWASP, 93-97 policy deployment and tuning, 92–93, 101–102 purpose of, 92

types of, 83–84 web application security. See WAF (Web Application Firewall) web categories (Azure Firewall), 71 Windows Firewall, 14 workbooks (Azure Sentinel), 153–156

## Ζ

Zero Trust, 10-11, 17, 20