Microsoft

Foreword by Ben Fathi Corporate Vice President, Windows Core Development, Microsoft Corporation

# Windows Internals



# Covering Windows Server 2008 and Windows Vista



Mark E. Russinovich and David A. Solomon with Alex Ionescu



# Windows<sup>®</sup> Internals, Fifth Edition

Mark E. Russinovich David A. Solomon with Alex Ionescu PUBLISHED BY Microsoft Press A Division of Microsoft Corporation One Microsoft Way Redmond, Washington 98052-6399

Copyright © 2009 by David Solomon (all); Mark Russinovich (all)

All rights reserved. No part of the contents of this book may be reproduced or transmitted in any form or by any means without the written permission of the publisher.

Library of Congress Control Number: 2009927697

Printed and bound in the United States of America.

5 6 7 8 9 10 11 12 13 14 QGT 6 5 4 3 2 1

Distributed in Canada by H.B. Fenn and Company Ltd.

A CIP catalogue record for this book is available from the British Library.

Microsoft Press books are available through booksellers and distributors worldwide. For further information about international editions, contact your local Microsoft Corporation office or contact Microsoft Press International directly at fax (425) 936-7329. Visit our Web site at www.microsoft.com/mspress. Send comments to mspinput@microsoft.com.

Microsoft, Microsoft Press, Access, Active Directory, ActiveSync, ActiveX, Aero, Authenticode, BitLocker, DirectX, Excel, Hyper-V, Internet Explorer, MS, MSDN, MS-DOS, Outlook, PowerPoint, ReadyBoost, ReadyDrive, SideShow, SQL Server, SuperFetch, Visual Basic, Visual C++, Visual Studio, Win32, Windows, Windows Media, Windows NT, Windows Server, Windows Vista, and Xbox are either registered trademarks or trademarks of the Microsoft group of companies. Other product and company names mentioned herein may be the trademarks of their respective owners.

The example companies, organizations, products, domain names, e-mail addresses, logos, people, places, and events depicted herein are fictitious. No association with any real company, organization, product, domain name, e-mail address, logo, person, place, or event is intended or should be inferred.

This book expresses the author's views and opinions. The information contained in this book is provided without any express, statutory, or implied warranties. Neither the authors, Microsoft Corporation, nor its resellers, or distributors will be held liable for any damages caused or alleged to be caused either directly or indirectly by this book.

Acquisitions Editor: Ben Ryan Developmental Editor: Devon Musgrave Project Editor: John Pierce Editorial Production: Curtis Philips, Publishing.com Cover: Tom Draper Design

Body Part No. X14-95072

To Jim Allchin, our OS and rock star

# **Table of Contents**

	Foreword
	Acknowledgments
	Introductionxxiii
1	Concepts and Tools1
	Windows Operating System Versions1
	Foundation Concepts and Terms2
	Windows API
	Services, Functions, and Routines4
	Processes, Threads, and Jobs5
	Virtual Memory14
	Kernel Mode vs. User Mode
	Terminal Services and Multiple Sessions
	Objects and Handles
	Security
	Registry
	Unicode
	Digging into Windows Internals24
	Reliability and Performance Monitor
	Kernel Debugging
	Windows Software Development Kit
	Windows Driver Kit
	Sysinternals Tools
	Conclusion

#### What do you think of this book? We want to hear from you!

Microsoft is interested in hearing your feedback so we can continually improve our books and learning resources for you. To participate in a brief online survey, please visit:

www.microsoft.com/learning/booksurvey/

2	System Architecture 33
	Requirements and Design Goals
	Operating System Model
	Architecture Overview
	Portability
	Symmetric Multiprocessing
	Scalability
	Differences Between Client and Server Versions
	Checked Build
	Key System Components49
	Environment Subsystems and Subsystem DLLs
	Ntdll.dll
	Executive
	Kernel
	Hardware Abstraction Layer65
	Device Drivers
	System Processes
	Conclusion
-	
3	System Mechanisms 85
	Trap Dispatching
	Interrupt Dispatching
	Exception Dispatching114
	System Service Dispatching125
	Object Manager
	Executive Objects
	Object Structure
	Synchronization
	High-IRQL Synchronization172
	Low-IRQL Synchronization
	System Worker Threads198
	Windows Global Flags200
	Advanced Local Procedure Calls (ALPCs)
	Kernel Event Tracing207
	Wow64
	Wow64 Process Address Space Layout
	System Calls
	Exception Dispatching212

	User Callbacks	
	File System Redirection	
	Registry Redirection and Reflection	
	I/O Control Requests	214
	16-Bit Installer Applications	215
	Printing	215
	Restrictions	215
	User-Mode Debugging	216
	Kernel Support	216
	Native Support	217
	Windows Subsystem Support	
	Image Loader	
	Early Process Initialization	
	Loaded Module Database	223
	Import Parsing	
	Post Import Process Initialization	
	Hypervisor (Hyper-V)	
	Partitions	
	Root Partition	
	Child Partitions	
	Hardware Emulation and Support	234
	Kernel Transaction Manager	
	Hotpatch Support	242
	Kernel Patch Protection.	
	Code Integrity	246
	Conclusion	
4	Management Mechanisms	2/19
-	The Registry	
	Viewing and Changing the Registry	
	Registry Usage	
	Registry Data Types	
	Registry Logical Structure.	
	Transactional Registry (TxR)	
	Monitoring Registry Activity	
	Registry Internals	
	Services	
	Service Applications	
	The Service Control Manager	

5

	tartup	303
Startup Ei	rrors	307
Accepting	g the Boot and Last Known Good	308
Service Fa	ailures	310
Service Sł	hutdown	311
Shared Se	ervice Processes	313
Service Ta	ags	316
Service Co	ontrol Programs.	317
Windows Mana	agement Instrumentation	318
Providers		319
The Com	mon Information Model and the Managed Object	
Format La	anguage	320
Class Asso	ociation	325
WMI Imp	lementation	327
WMI Secu	urity	329
Windows Diagr	nostic Infrastructure	329
WDI Instr	umentation	330
Diagnosti	ic Policy Service	330
Diagnosti	ic Functionality	332
Conclusion		333
		225
	ds, and Jobs	
	ıls	
Data Stru	ctures	
	riables	342
Performa	nce Counters	342 343
Performa Relevant	nce Counters	342 343 344
Performa Relevant Protected Proce	nce Counters Functions esses	342 343 344 346
Performa Relevant Protected Proce Flow of <b>Create</b>	nce Counters Functions esses <b>Process</b>	342 343 344 346 <b>348</b>
Performa Relevant Protected Proce Flow of <b>Create</b> Stage 1: C	nce Counters Functions esses <b>Process</b> Converting and Validating Parameters and Flags	
Performa Relevant Protected Proce Flow of <b>Create</b> Stage 1: C Stage 2: C	nce Counters Functions esses <b>Process</b> Converting and Validating Parameters and Flags Dpening the Image to Be Executed	
Performa Relevant Protected Proce Flow of <b>Create</b> Stage 1: C Stage 2: C Stage 3: C	nce Counters Functions esses <b>Process</b> Converting and Validating Parameters and Flags Opening the Image to Be Executed Creating the Windows Executive Process Object	
Performa Relevant Protected Proce Flow of <b>Create</b> Stage 1: C Stage 2: C Stage 3: C ( <i>PspAlloce</i>	nce Counters Functions esses <b>Process</b> Converting and Validating Parameters and Flags Dpening the Image to Be Executed Creating the Windows Executive Process Object <i>ateProcess</i> )	
Performa Relevant Protected Proce Flow of <b>Create</b> Stage 1: C Stage 2: C Stage 3: C ( <i>PspAlloce</i> Stage 4: C	nce Counters Functions esses <b>Process</b> Converting and Validating Parameters and Flags Dpening the Image to Be Executed Creating the Windows Executive Process Object ateProcess) Creating the Initial Thread and Its Stack and Context .	
Performa Relevant Protected Proce Flow of <b>Create</b> Stage 1: C Stage 2: C Stage 3: C ( <i>PspAlloco</i> Stage 4: C Stage 5: F	nce Counters Functions esses <b>Process</b> Converting and Validating Parameters and Flags Dpening the Image to Be Executed Creating the Windows Executive Process Object <i>ateProcess</i> ) Creating the Initial Thread and Its Stack and Context . Performing Windows Subsystem–Specific	
Performa Relevant Protected Proce Flow of <b>Create</b> Stage 1: C Stage 2: C Stage 3: C ( <i>PspAlloce</i> Stage 4: C Stage 5: P Post-Initia	nce Counters Functions esses <b>Process</b> Converting and Validating Parameters and Flags Dpening the Image to Be Executed Dereating the Windows Executive Process Object <i>ateProcess</i> ) Creating the Initial Thread and Its Stack and Context . Performing Windows Subsystem–Specific alization	
Performa Relevant Protected Proce Flow of <b>Create</b> Stage 1: C Stage 2: C Stage 3: C ( <i>PspAlloce</i> Stage 4: C Stage 5: P Post-Initia Stage 6: S	Ince Counters	
Performa Relevant I Protected Proce Flow of <b>Create</b> Stage 1: C Stage 2: C Stage 3: C ( <i>PspAlloce</i> Stage 4: C Stage 5: P Post-Initia Stage 6: S Stage 7: P	nce Counters Functions esses <b>Process</b> Converting and Validating Parameters and Flags Dpening the Image to Be Executed Dereating the Windows Executive Process Object <i>ateProcess</i> ) Creating the Initial Thread and Its Stack and Context . Performing Windows Subsystem–Specific alization	

	Thread Internals
	Data Structures
	Kernel Variables
	Performance Counters
	Relevant Functions
	Birth of a Thread
	Examining Thread Activity
	Limitations on Protected Process Threads.
	Worker Factories (Thread Pools)
	Thread Scheduling
	Overview of Windows Scheduling
	Priority Levels
	Windows Scheduling APIs
	Relevant Tools
	Real-Time Priorities
	Thread States400
	Dispatcher Database
	Quantum
	Scheduling Scenarios
	Context Switching418
	Idle Thread418
	Priority Boosts
	Multiprocessor Systems
	Multiprocessor Thread-Scheduling Algorithms
	CPU Rate Limits
	Job Objects
	Conclusion
_	
6	Security
	Security Ratings
	Trusted Computer System Evaluation Criteria
	The Common Criteria453
	Security System Components454
	Protecting Objects
	Access Checks
	Security Descriptors and Access Control
	Account Rights and Privileges501
	Account Rights

	Privileges	503
	Super Privileges	509
	Security Auditing	511
	Logon	513
	Winlogon Initialization	515
	User Logon Steps	516
	User Account Control	520
	Virtualization	521
	Elevation	528
	Software Restriction Policies	533
	Conclusion	535
7	I/O System	537
	I/O System Components	537
	The I/O Manager	539
	Typical I/O Processing	540
	Device Drivers	541
	Types of Device Drivers	541
	Structure of a Driver	547
	Driver Objects and Device Objects	550
	Opening Devices	555
	I/O Processing	562
	Types of I/O	563
	I/O Request to a Single-Layered Driver	572
	I/O Requests to Layered Drivers	578
	I/O Cancellation	587
	I/O Completion Ports	592
	I/O Prioritization	598
	Driver Verifier	604
	Kernel-Mode Driver Framework (KMDF)	606
	Structure and Operation of a KMDF Driver	607
	KMDF Data Model	608
	KMDF I/O Model	612
	User-Mode Driver Framework (UMDF)	616
	The Plug and Play (PnP) Manager	619
	Level of Plug and Play Support	620
	Driver Support for Plug and Play	

	Driver Loading, Initialization, and Installation	23
	Driver Installation6	32
	The Power Manager6	36
	Power Manager Operation6	38
	Driver Power Operation6	39
	Driver and Application Control of Device Power	43
	Conclusion	44
8	Storage Management64	15
	Storage Terminology6	45
	Disk Drivers	46
	Winload	46
	Disk Class, Port, and Miniport Drivers	47
	Disk Device Objects6	50
	Partition Manager	51
	Volume Management	52
	Basic Disks6	53
	Dynamic Disks6	56
	Multipartition Volume Management	61
	The Volume Namespace6	67
	Volume I/O Operations6	74
	Virtual Disk Service6	75
	BitLocker Drive Encryption	77
	BitLocker Architecture6	77
	Encryption Keys6	79
	Trusted Platform Module (TPM)6	
	BitLocker Boot Process6	83
	BitLocker Key Recovery6	84
	Full Volume Encryption Driver    6	86
	BitLocker Management6	87
	Volume Shadow Copy Service	88
	Shadow Copies	88
	VSS Architecture	88
	VSS Operation6	
	Uses in Windows6	92
	Conclusion	98

9	Memory Management
	Introduction to the Memory Manager
	Memory Manager Components
	Internal Synchronization70
	Examining Memory Usage70
	Services the Memory Manager Provides
	Large and Small Pages70
	Reserving and Committing Pages
	Locking Memory
	Allocation Granularity708
	Shared Memory and Mapped Files
	Protecting Memory71
	No Execute Page Protection713
	Copy-on-Write
	Address Windowing Extensions
	Kernel-Mode Heaps (System Memory Pools)
	Pool Sizes
	Monitoring Pool Usage724
	Look-Aside Lists
	Heap Manager
	Types of Heaps
	Heap Manager Structure73
	Heap Synchronization
	The Low Fragmentation Heap
	Heap Security Features
	Heap Debugging Features
	Pageheap73
	Virtual Address Space Layouts73
	x86 Address Space Layouts73
	x86 System Address Space Layout
	x86 Session Space740
	System Page Table Entries744
	64-Bit Address Space Layouts
	64-Bit Virtual Addressing Limitations
	Dynamic System Virtual Address Space Management
	System Virtual Address Space Quotas
	User Address Space Layout75

Address Translation
x86 Virtual Address Translation762
Translation Look-Aside Buffer 768
Physical Address Extension (PAE)
IA64 Virtual Address Translation
x64 Virtual Address Translation773
Page Fault Handling
Invalid PTEs
Prototype PTEs776
In-Paging I/O
Collided Page Faults
Clustered Page Faults
Page Files
Stacks
User Stacks
Kernel Stacks
DPC Stack
Virtual Address Descriptors
Process VADs
Rotate VADs
NUMA
Section Objects
Driver Verifier
Page Frame Number Database
Page List Dynamics
Page Priority
Modified Page Writer
PFN Data Structures
Physical Memory Limits
Windows Client Memory Limits819
Working Sets
Demand Paging
Logical Prefetcher
Placement Policy
Working Set Management
Balance Set Manager and Swapper831
System Working Set
Memory Notification Events

	Proactive Memory Management (SuperFetch)	836
	Components	836
	Tracing and Logging	838
	Scenarios	
	Page Priority and Rebalancing	
	Robust Performance	
	ReadyBoost	
	ReadyDrive	
	Conclusion	
10	Cache Manager	
	Key Features of the Cache Manager	
	Single, Centralized System Cache	
	The Memory Manager	
	Cache Coherency.	850
	Virtual Block Caching	
	Stream-Based Caching	852
	Recoverable File System Support	853
	Cache Virtual Memory Management	
	Cache Size	855
	Cache Virtual Size	855
	Cache Working Set Size	856
	Cache Physical Size	858
	Cache Data Structures	859
	Systemwide Cache Data Structures	860
	Per-File Cache Data Structures	862
	File System Interfaces	868
	Copying to and from the Cache	869
	Caching with the Mapping and Pinning Interfaces	870
	Caching with the Direct Memory Access Interfaces	872
	Fast I/O	
	Read Ahead and Write Behind.	875
	Intelligent Read-Ahead	875
	Write-Back Caching and Lazy Writing	
	Write Throttling	
	System Threads	
	Conclusion	

11	File Systems
	Windows File System Formats
	CDFS
	UDF
	FAT12, FAT16, and FAT32891
	exFAT
	NTFS
	File System Driver Architecture    895
	Local FSDs
	Remote FSDs
	File System Operation
	File System Filter Drivers907
	Troubleshooting File System Problems
	Process Monitor Basic vs. Advanced Modes
	Process Monitor Troubleshooting Techniques
	Common Log File System
	NTFS Design Goals and Features
	High-End File System Requirements
	Advanced Features of NTFS
	NTFS File System Driver
	NTFS On-Disk Structure
	Volumes
	Clusters
	Master File Table
	File Reference Numbers
	File Records
	File Names
	Resident and Nonresident Attributes
	Data Compression and Sparse Files
	The Change Journal File
	Indexing
	-
	Quota Tracking962Consolidated Security963Reparse Points.965Transaction Support.965

	NTFS Recovery Support	
	Design	
	Metadata Logging	
	Recovery	
	NTFS Bad-Cluster Recovery	
	Self-Healing	
	Encrypting File System Security	
	Encrypting a File for the First Time	
	The Decryption Process	
	Backing Up Encrypted Files	
	Conclusion	
12	Networking	1001
	Windows Networking Architecture.	
	The OSI Reference Model	
	Windows Networking Components	
	Networking APIs.	
	Windows Sockets	
	Winsock Kernel (WSK)	
	Remote Procedure Call	
	Web Access APIs.	
	Named Pipes and Mailslots	
	NetBIOS	
	Other Networking APIs	
	Multiple Redirector Support.	
	Multiple Provider Router	
	Multiple UNC Provider	
	Name Resolution	
	Domain Name System	
	Windows Internet Name Service	
	Peer Name Resolution Protocol	
	Location and Topology	
	Network Location Awareness (NLA)	
	Link-Layer Topology Discovery (LLTD)	
	Protocol Drivers	
	Windows Filtering Platform (WFP)	
	NDIS Drivers	
	Variations on the NDIS Miniport	
	Connection-Oriented NDIS	

	Remote NDIS	
	QoS	
	Binding	
	Layered Network Services	
	Remote Access	
	Active Directory	
	Network Load Balancing	
	Distributed File System and DFS Replication.	
	Conclusion	
13	Startup and Shutdown	1073
	Boot Process	
	BIOS Preboot	
	The BIOS Boot Sector and Bootmgr	
	The EFI Boot Process	
	Initializing the Kernel and Executive Subsystems	
	Smss, Csrss, and Wininit	
	ReadyBoot	
	Images That Start Automatically	
	Troubleshooting Boot and Startup Problems	
	Last Known Good	
	Safe Mode	
	Windows Recovery Environment (WinRE)	
	Solving Common Boot Problems	
	Shutdown.	
	Conclusion	
13	Crash Dump Analysis	1119
	Why Does Windows Crash?	
	The Blue Screen	
	Troubleshooting Crashes	
	Crash Dump Files	
	Crash Dump Generation	
	Windows Error Reporting	
	Online Crash Analysis	
	Basic Crash Dump Analysis	
	Notmyfault	
	Basic Crash Dump Analysis.	
	Verbose Analysis	

Using Crash Troubleshooting Tools1139
Buffer Overrun, Memory Corruptions, and Special Pool1140
Code Overwrite and System Code Write Protection
Advanced Crash Dump Analysis1144
Stack Trashes1145
Hung or Unresponsive Systems1147
When There Is No Crash Dump
Conclusion
Glossary1153
Index

#### What do you think of this book? We want to hear from you!

Microsoft is interested in hearing your feedback so we can continually improve our books and learning resources for you. To participate in a brief online survey, please visit:

www.microsoft.com/learning/booksurvey/

# Foreword

It's both a pleasure and an honor for me to write the foreword for this latest edition of *Windows Internals*. Many significant changes have occurred in Windows since the last edition of the book, and David, Mark, and Alex have done an excellent job of updating the book to address them. Whether you are new to Windows internals or an old hand at kernel development, you will find lots of detailed analysis and examples to help improve your understanding of the core mechanisms of Windows as well as the general principles of operating system design.

Today, Windows enjoys unprecedented breadth and depth in the computing world. Variants of the original Windows NT design run on everything from Xbox game consoles to desktop and laptop computers to clusters of servers with dozens of processors and petabytes of storage. Advances such as hypervisors, 64-bit computing, multicore and many-core processor designs, flash-based storage, and wireless and peer-to-peer networking continue to provide plenty of interesting and innovative areas for operating system design.

One such area of innovation is security. Over the past decade, the entire computing industry—and Microsoft in particular—has been confronted with huge new threats, and security has become the top issue facing many of our customers. Attacks such as Blaster and Sasser threatened to bring the entire Internet to its knees, and Windows was at the eye of the hurricane. It was obvious to us that we could no longer afford to do business as usual, as many of the usability and simplicity features designed into Windows were being used to attack it for nefarious reasons. At first the hackers were teenagers trying to gain notoriety by breaking into systems or adding graffiti to a corporate Web site, but pretty soon the attacks intensified and went underground. The hackers became more sophisticated and evaded inspection. You rarely see headlines about viruses and worms these days, but make no mistake—botnets and identity theft are big business today, as are industrial and government espionage through targeted attacks.

In January 2002, Bill Gates sent his now-famous "Trustworthy Computing" memorandum to all Microsoft employees. It was a call to action that resonated well and charted the course for how we would build software and conduct business over the coming years. Nearly the entire Windows engineering team was diverted to work on Windows XP SP2, a service pack dedicated almost entirely to improving the security of the operating system. The Security Development Lifecycle (SDL) was developed and applied to all Microsoft products, with particular emphasis on Windows Vista as the first version of the operating system designed from the ground up to be secure. SDL specifies strict guidelines and processes for secure software development. Sophisticated tools have been developed to scan everything from source code to system binaries to network protocols for common security vulnerabilities. Every time a new security vulnerability is discovered, it is analyzed, and mitigations are developed to address that potential attack vector. Windows Vista has now been in the market for

#### xx Foreword

two years, and it is by far the most secure version of Windows. Some industry analysts have pointed out that it is, in fact, the most secure general purpose operating system shipping today.

The Windows team has continued to innovate over the past few years. Windows XP, Windows Server 2003, Windows Server 2003 R2, Windows XP SP2, Windows Vista, Windows Server 2008, and Hyper-V are all major accomplishments and great successes—as well as great additions to the Windows family of products.

Frankly, I can't think of a more exciting and challenging topic. Nor can I think of a more authoritative and well-written book. David, Mark, and Alex have done a thorough job of dissecting the Windows architecture and providing diagnostic tools for hands-on learning. I hope you enjoy reading and learning about Windows as much as we all enjoy working on it.

Ben Fathi Corporate Vice President, Windows Core Development Microsoft Corporation

# Acknowledgments

We dedicate this edition to **Jim Allchin**, our executive sponsor and champion before he retired from Microsoft. Jim supported our book work on this and earlier editions and was instrumental in bringing Mark Russinovich to Microsoft. In addition to shepherding Windows Vista out the door, Jim also oversaw the delivery of Windows 2000, Windows XP, and Windows Server 2003.

Each edition of this book has to acknowledge **Dave Cutler**, Senior Technical Fellow and the original architect of Windows NT. Dave originally approved David Solomon's source code access and has been supportive of his work to explain the internals of Windows through his training business as well as during the writing of the editions of this book.

We also thank three developers at Microsoft for contributing content that was incorporated into this edition:

- Christian Allred, who wrote detailed descriptions on transactional NTFS (TxF) internals, data structures, and behaviors
- Stone Cong, who wrote content and created diagrams about the Common Log File System (CLFS)
- Adrian Marinescu, who updated his heap manager section in the memory management chapter

This book wouldn't contain the depth of technical detail or the level of accuracy it has without the input, and support of key members of the Windows development team. We want to thank the following people, who provided technical review and input to the book:

Dmitry Anipko	Kwan Hyun	Ravi Mumulla	Jon Schwartz
Eugene Bak	Mehmet lyigun	Adi Oltean	Valerie See
Karlito Bonnevie	Philippe Joubert	Vince Orgovan	Matt Setzer
Jon Cargille	Kwan Hyun Kim	Bernard Ourghanlian	Andrey Shedel
Dean DeWhitt	Kinshuman Kinshumann	Alexey Pakhunov	Neeraj Singh
Apurva Doshi	Alex Kirshenbaum	Milos Petrbok	Vikram Singh
Joseph East	Norbert Kusters	Daniel Pravat	Paul Sliwowicz
Tahsin Erdogan	Jeff Lambert	Ravi Pudipeddi	John Stephens
Cenk Ergan	Paul Leach	Melur Raghuraman	Deepu Thomas
Osman Ertugay	Scott Lee	Ramu Ramanathan	J. R. Tipton
Tom Fout	Mark Lloyd	Vlad Sadovsky	Davis Walker
Nar Ganapathy	Karan Mehra	Dragos Sambotin	Brad Waters
Robin Giese	Derek Moore	Jamie Schwartz	Bruce Worthington

#### xxii Acknowledgments

Thanks also to Daniel Pearson (who teaches Windows internals for Dave Solomon) for his review and input.

Others might have contributed by answering questions in the hallway or cafeteria or by providing technical material—if we missed you, please forgive us!

The authors would like to thank Ilfak Guilfanov of Hex-Rays (*www.hex-rays.com*) for the IDA Pro Advanced and Hex-Rays licenses for Alex Ionescu for his use in speeding his reverse engineering of the Windows kernel. Alex chose not to have Windows source code access (as did Mark Russinovich before he joined Microsoft) to research the information for his work on this book, and these tools greatly facilitated his work. IDA's features turn reverse engineering into a powerful tool for understanding Windows internals. Combined with the Hex-Rays Decompiler, this analysis becomes even faster and more refined, as C code is directly presented instead of assembler, including all the right types.

Thanks also to Matt Ginzton of VMware, who arranged for Alex and David to receive VMware Workstation to use in their research for the book. VMware Workstation was used instead of Microsoft Virtual PC because of its support for 64-bit guests and multiple snapshots with nonpersisent disks. (These features are now supported by Hyper-V, Microsoft's new server virtualization offering, but at the time of writing, this support was not available).

Thanks to Mike Vance of AMD for providing Dave Solomon's AMD64 laptop for use in his book research and live classes.

Finally, we want to thank the team at Microsoft Press who helped turn this book from idea into reality:

- Ben Ryan (acquisitions editor at Microsoft Press) for shepherding another edition of this great book
- Kathleen Atkins (project editor) and Devon Musgrave (developmental editor) for launching and overseeing the project
- Andrea Fox (proofreader), Curtis Philips (project and production manager), and John Pierce (project editor and copyeditor) for laboriously going through all our chapters to tighten up text, find inconsistencies, and keep the manuscript to the high standards of Microsoft Press

Alex Ionescu, Mark Russinovich, and David Solomon May 2009

# Introduction

Windows Internals, Fifth Edition is intended for advanced computer professionals (both developers and system administrators) who want to understand how the core components of the Windows Vista and Windows Server 2008 operating systems work internally. With this knowledge, developers can better comprehend the rationale behind design choices when building applications specific to the Windows platform. Such knowledge can also help developers debug complex problems. System administrators can benefit from this information as well, because understanding how the operating system works "under the covers" facilitates understanding the performance behavior of the system and makes troubleshooting system problems much easier when things go wrong. After reading this book, you should have a better understanding of how Windows works and why it behaves as it does.

## **Structure of the Book**

The first two chapters ("Concepts and Tools" and "System Architecture") lay the foundation with definitions and explanations of terms and concepts used throughout the rest of the book. The next two chapters—"System Mechanisms" and "Management Mechanisms"— describe key underlying mechanisms in the system. The next eight chapters explain the core components of the operating system: processes, threads, and jobs; security; the I/O system; storage management; memory management; the cache manager; file systems; and networking. The last two chapters cover startup and shutdown process and crash dump analysis.

## **History of the Book**

This is the fifth edition of a book that was originally called *Inside Windows NT* (Microsoft Press, 1992), written by Helen Custer (prior to the initial release of Microsoft Windows NT 3.1). *Inside Windows NT* was the first book ever published about Windows NT and provided key insights into the architecture and design of the system. *Inside Windows NT, Second Edition* (Microsoft Press, 1998) was written by David Solomon. It updated the original book to cover Windows NT 4.0 and had a greatly increased level of technical depth. *Inside Windows 2000, Third Edition* (Microsoft Press, 2000) was authored by David Solomon and Mark Russinovich. It added many new topics, such as startup and shutdown, service internals, registry internals, file system drivers, and networking. It also covered kernel changes in Windows 2000, such as the Windows Driver Model (WDM), Plug and Play, power management, Windows Management Instrumentation (WMI), encryption, the job object, and Terminal Services. *Windows Internals, Fourth Edition* was the Windows XP and Windows Server 2003

update and added more content focused on helping IT professionals make use of their knowledge of Windows internals, such as using key tools from Windows Sysinternals (*www. microsoft.com/technet/sysinternals*) and analyzing crash dumps.

## **Fifth Edition Changes**

This latest edition has been updated to cover the kernel changes made in Windows Vista and Windows Server 2008. Hands-on experiments have been updated to reflect changes in tools, and newly added experiments use tools not available when the fourth edition was written. Additionally, content has been added to cover mechanisms that were not previously described, such as the image loader and user-mode debugging facility, and information about previously covered subjects has been expanded as well.

#### **Hands-On Experiments**

Even without access to the Windows source code, you can glean much about Windows internals from tools such as the kernel debugger and tools from Sysinternals and Winsider Seminars & Solutions (*www.winsiderss.com*). When a tool can be used to expose or demonstrate some aspect of the internal behavior of Windows, the steps for trying the tool yourself are listed in "Experiment" boxes. These appear throughout the book, and we encourage you to try these as you're reading—seeing visible proof of how Windows works internally will make much more of an impression on you than just reading about it will.

## **Topics Not Covered**

Windows is a large and complex operating system. This book doesn't cover everything relevant to Windows internals but instead focuses on the base system components. For example, this book doesn't describe COM+, the Windows distributed object-oriented programming infrastructure, or the .NET Framework, the foundation of managed code applications.

Because this is an internals book and not a user, programming, or system administration book, it doesn't describe how to use, program, or configure Windows.

## A Warning and a Caveat

Because this book describes undocumented behavior of the internal architecture and operation of the Windows operating system (such as internal kernel structures and functions), this content is subject to change between releases. (External interfaces, such as the Windows API, are not subject to incompatible changes.)

By "subject to change," we don't necessarily mean that details described in this book *will* change between releases, but you can't count on them not changing. Any software that uses these undocumented interfaces might not work on future releases of Windows. Even worse, software that runs in kernel mode (such as device drivers) and uses these undocumented interfaces might experience a system crash when running on a newer release of Windows.

## **Find Additional Content Online**

As new or updated material becomes available that complements this book, it will be posted online on the Microsoft Press Online Developer Tools Web site. The type of material you might find includes updates to book content, articles, links to companion content, errata, sample chapters, and more. This Web content is available at *http://technet.microsoft.com/en-us/sysinternals/bb963901* and is updated periodically.

## Support

Every effort has been made to ensure the accuracy of this book. Should you run into any problems or issues, please refer to the sources listed below.

#### From the Authors

This book isn't perfect. No doubt it contains some inaccuracies, or possibly we've omitted some topics we should have covered. If you find anything you think is incorrect, or if you believe we should have included material that isn't here, please feel free to send e-mail to *winint@solsem.com*. Updates and corrections will be posted on the Web site *http://technet.microsoft.com/en-us/sysinternals/bb963901.aspx*.

#### **From Microsoft Press**

Microsoft Press provides corrections for books through the World Wide Web at the following address:

www.microsoft.com/mspress/support

#### **Questions and Comments**

In addition to sending feedback directly to the authors, if you have comments, questions, or ideas regarding the presentation or use of this book, you can send them to Microsoft using either of the following methods:

Postal mail:

Microsoft Press Attn: Windows Internals Editor One Microsoft Way Redmond, WA 98052-6399

E-mail:

mspinput@microsoft.com

Please note that product support isn't offered through these mail addresses. For support information, visit Microsoft's Web site at *http://support.microsoft.com/*.

## Chapter 5 Processes, Threads, and Jobs

In this chapter, we'll explain the data structures and algorithms that deal with processes, threads, and jobs in the Windows operating system. The first section focuses on the internal structures that make up a process. The second section outlines the steps involved in creating a process (and its initial thread). The internals of threads and thread scheduling are then described. The chapter concludes with a description of the job object.

Where relevant performance counters or kernel variables exist, they are mentioned. Although this book isn't a Windows programming book, the pertinent process, thread, and job Windows functions are listed so that you can pursue additional information on their use.

Because processes and threads touch so many components in Windows, a number of terms and data structures (such as working sets, objects and handles, system memory heaps, and so on) are referred to in this chapter but are explained in detail elsewhere in the book. To fully understand this chapter, you need to be familiar with the terms and concepts explained in Chapters 1 and 2, such as the difference between a process and a thread, the Windows virtual address space layout, and the difference between user mode and kernel mode.

#### **Process Internals**

This section describes the key Windows process data structures. Also listed are key kernel variables, performance counters, and functions and tools that relate to processes.

#### **Data Structures**

Each Windows process is represented by an executive process (EPROCESS) block. Besides containing many attributes relating to a process, an EPROCESS block contains and points to a number of other related data structures. For example, each process has one or more threads represented by executive thread (ETHREAD) blocks. (Thread data structures are explained in the section "Thread Internals" later in this chapter.) The EPROCESS block and its related data structures exist in system address space, with the exception of the process environment block (PEB), which exists in the process address space (because it contains information that needs to be accessed by user-mode code).

In addition to the EPROCESS block and the PEB, the Windows subsystem process (Csrss) maintains a parallel structure for each process that is executing a Windows program. Finally,

#### 336 Windows Internals, Fifth Edition

the kernel-mode part of the Windows subsystem (Win32k.sys) will also maintain a per-process data structure that is created the first time a thread calls a Windows USER or GDI function that is implemented in kernel mode.

Figure 5-1 is a simplified diagram of the process and thread data structures. Each data structure shown in the figure is described in detail in this chapter.

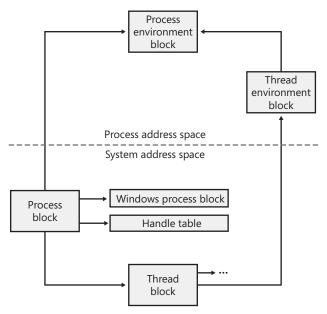
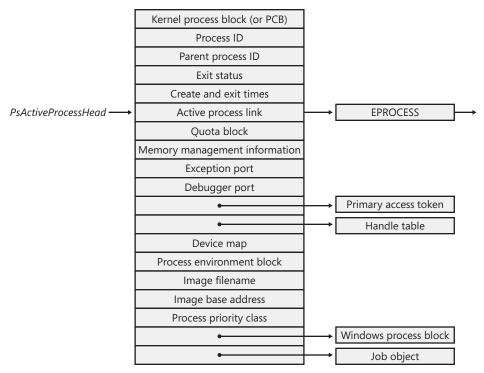
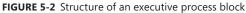


FIGURE 5-1 Data structures associated with processes and threads

First let's focus on the process block. (We'll get to the thread block in the section "Thread Internals" later in the chapter.) Figure 5-2 shows the key fields in an EPROCESS block.







#### **EXPERIMENT:** Displaying the Format of an EPROCESS Block

For a list of the fields that make up an EPROCESS block and their offsets in hexadecimal, type **dt\_eprocess** in the kernel debugger. (See Chapter 1 for more information on the kernel debugger and how to perform kernel debugging on the local system.) The output (truncated for the sake of space) on a 32-bit system looks like this:

```
lkd> dt _eprocess
nt!_EPROCESS
  +0x000 Pcb
                          : _KPROCESS
  +0x080 ProcessLock : _EX_PUSH_LOCK
  +0x088 CreateTime : _LARGE_INTEGER
+0x090 ExitTime : _LARGE_INTEGER
  +0x098 RundownProtect : _EX_RUNDOWN_REF
  +0x09c UniqueProcessId : Ptr32 Void
  +0x0a0 ActiveProcessLinks : _LIST_ENTRY
  +0x0a8 QuotaUsage : [3] Uint4B
+0x0b4 QuotaPeak : [3] Uint4B
  +0x0c0 CommitCharge : Uint4B
  +0x0c4 PeakVirtualSize : Uint4B
  +0x0c8 VirtualSize : Uint4B
  +0x0cc SessionProcessLinks : _LIST_ENTRY
  +0x0d4 DebugPort : Ptr32 Void
  +0x0d8 ExceptionPortData : Ptr32 Void
```

```
+0x0d8 ExceptionPortValue : Uint4B
+0x0d8 ExceptionPortState : Pos 0, 3 Bits
+0x0dc ObjectTable : Ptr32 _HANDLE_TABLE
+0x0e0 Token : _EX_FAST_REF
+0x0e4 WorkingSetPage : Uint4B
+0x0e8 AddressCreationLock : _EX_PUSH_LOCK
+0x0ec RotateInProgress : Ptr32 _ETHREAD
+0x0f0 ForkInProgress : Ptr32 _ETHREAD
+0x0f4 HardwareTrigger : Uint4B
+0x0f8 PhysicalVadRoot : Ptr32 _MM_AVL_TABLE
+0x0fc CloneRoot : Ptr32 Void
+0x100 NumberOfPrivatePages : Uint4B
+0x104 NumberOfLockedPages : Uint4B
+0x108 Win32Process : Ptr32 Void
+0x10c Job : Ptr32 _EJOB
+0x110 SectionObject : Ptr32 Void
+0x114 SectionBaseAddress : Ptr32 Void
+0x118 QuotaBlock : Ptr32 _EPROCESS_QUOTA_BLOCK
```

Note that the first field (Pcb) is actually a substructure, the kernel process block (KPROCESS), which is where scheduling-related information is stored. To display the format of the kernel process block, type **dt\_kprocess**:

```
lkd> dt _kprocess
```

nt!_KPROCESS			
+0x000	Header	:	_DISPATCHER_HEADER
+0x010	ProfileListHead	:	_LIST_ENTRY
+0x018	DirectoryTableBas	se	: Uint4B
+0x01c	Unused0	:	Uint4B
+0x020	LdtDescriptor	:	_KGDTENTRY
+0x028	Int21Descriptor	:	_KIDTENTRY
+0x030	IopmOffset	:	Uint2B
+0x032	Iopl	:	UChar
+0x033	Unused	:	UChar
+0x034	ActiveProcessors	:	Uint4B
+0x038	KernelTime	:	Uint4B
+0x03c	UserTime	:	Uint4B
	ReadyListHead		
+0x048	SwapListEntry	:	_SINGLE_LIST_ENTRY
+0x04c	VdmTrapcHandler	:	Ptr32 Void
+0x050	ThreadListHead	:	_LIST_ENTRY
+0x058	ProcessLock	:	Uint4B
+0x05c	Affinity	:	Uint4B
+0x060	AutoAlignment	:	Pos O, 1 Bit
+0x060	DisableBoost	:	Pos 1, 1 Bit
+0x060	DisableQuantum	:	Pos 2, 1 Bit
+0x060	ReservedFlags	:	Pos 3, 29 Bits
+0x060	ProcessFlags	:	Int4B
+0x064	BasePriority	:	Char
+0x065	QuantumReset	:	Char
+0x066	State	:	UChar
+0x067	ThreadSeed	:	UChar
+0x068	PowerState	:	UChar
+0x069	IdealNode	:	UChar

+0x06a	Visited	:	UChar
+0x06b	Flags	:	_KEXECUTE_OPTIONS
+0x06b	ExecuteOptions	:	UChar
+0x06c	StackCount	:	Uint4B
+0x070	ProcessListEntry	:	_LIST_ENTRY
+0x078	CycleTime	:	Uint8B

An alternative way to see the KPROCESS (and other substructures in the EPROCESS) is to use the recursion (-r) switch of the *dt* command. For example, typing **dt\_eprocess -r1** will recurse and display all substructures one level deep.

The *dt* command shows the format of a process block, not its contents. To show an instance of an actual process, you can specify the address of an EPROCESS structure as an argument to the *dt* command. You can get the address of all the EPROCESS blocks in the system by using the *!process 0 0* command. An annotated example of the output from this command is included later in this chapter.

Table 5-1 explains some of the fields in the preceding experiment in more detail and includes references to other places in the book where you can find more information about them. As we've said before and will no doubt say again, processes and threads are such integral parts of Windows that it's impossible to talk about them without referring to many other parts of the system. To keep the length of this chapter manageable, however, we've covered those related subjects (such as memory management, security, objects, and handles) elsewhere.

Element	Purpose	Additional Reference
Kernel process (KPROCESS) block	Common dispatcher object header, pointer to the process page directory, list of kernel thread (KTHREAD) blocks belonging to the process, default base priority, affinity mask, and total kernel and user time and CPU clock cycles for the threads in the process.	Thread scheduling (Chapter 5)
Process identification	Unique process ID, creating process ID, name of image being run, window sta- tion process is running on.	
Quota block	Limits on processor usage, nonpaged pool, paged pool, and page file usage plus current and peak process non- paged and paged pool usage. (Note: Several processes can share this struc- ture: all the system processes in session 0 point to a single systemwide quota block; all other processes in interactive sessions share a single quota block.)	

#### TABLE 5-1 Contents of the EPROCESS Block

Element	Purpose	Additional Reference
Virtual address descriptors (VADs)	Series of data structures that describes the status of the portions of the address space that exist in the process.	Virtual address descrip- tors (Chapter 9)
Working set information	Pointer to working set list (MMWSL structure); current, peak, minimum, and maximum working set size; last trim time; page fault count; memory priority; outswap flags; page fault history.	Working sets (Chapter 9)
Virtual memory information	Current and peak virtual size, page file usage, hardware page table entry for process page directory.	Chapter 9
Exception legacy local proce- dure call (LPC) port	Interprocess communication channel to which the process manager sends a message when one of the process's threads causes an exception.	Exception dispatching (Chapter 3)
Debugging object	Executive object through which the user-mode debugging infrastructure sends notifications when one of the process's threads causes a debug event.	User-mode debugging (Chapter 3)
Access token (TOKEN)	Executive object describing the security profile of this process.	Chapter 6
Handle table	Address of per-process handle table.	Object handles and the process handle table (Chapter 3)
Device map	Address of object directory to resolve device name references in (supports multiple users).	Object names (Chapter 3)
Process environment block (PEB)	Image information (base address, ver- sion numbers, module list), process heap information, and thread-local stor- age utilization. (Note: The pointers to the process heaps start at the first byte after the PEB.)	Chapter 5
Windows subsystem process block (W32PROCESS)	Process details needed by the kernel- mode component of the Windows sub- system.	

The kernel process (KPROCESS) block, which is part of the EPROCESS block, and the process environment block (PEB), which is pointed to by the EPROCESS block, contain additional details about the process object. The KPROCESS block (which is sometimes called the PCB or process control block) is illustrated in Figure 5-3. It contains the basic information that the Windows kernel needs to schedule the threads inside a process. (Page directories are covered in Chapter 9, and kernel thread blocks are described in more detail later in this chapter.)

The PEB, which lives in the user process address space, contains information needed by the image loader, the heap manager, and other Windows system DLLs that need to access it from user mode. (The EPROCESS and KPROCESS blocks are accessible only from kernel mode.) The basic structure of the PEB is illustrated in Figure 5-4 and is explained in more detail later in this chapter.

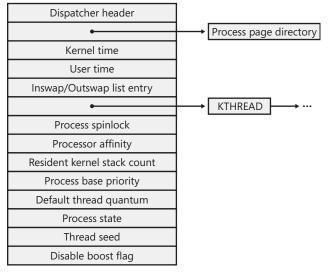


FIGURE 5-3 Structure of the executive process block

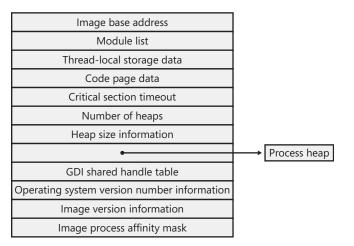


FIGURE 5-4 Fields of the process environment block



#### **EXPERIMENT: Examining the PEB**

You can dump the PEB structure with the *!peb* command in the kernel debugger. To get the address of the PEB, use the *!process* command as follows:

```
lkd> !process
PROCESS 8575f030 SessionId: 1 Cid: 08d0
                                            Peb: 7ffd9000 ParentCid: 0360
    DirBase: 1a81b000 ObjectTable: e12bd418 HandleCount: 66.
    Image: windbg.exe
Then specify that address to the !peb command as follows:
1kd> !peb 7ffd9000
PEB at 7ffd9000
    InheritedAddressSpace:
                             No
    ReadImageFileExecOptions: No
    BeingDebugged:
                             No
    ImageBaseAddress:
                             002a0000
    Ldr
                             77895d00
    Ldr.Initialized:
                             Yes
    Ldr.InInitializationOrderModuleList: 00151c38 . 00191558
    Ldr.InLoadOrderModuleList: 00151bb8 . 00191548
    Ldr.InMemoryOrderModuleList: 00151bc0 . 00191550
           Base TimeStamp
                                              Module
         2a0000 4678a41e Jun 19 23:50:54 2007 C:\Program Files\Debugging Tools for
             Windows\windbg.exe
       777d0000 4549bdc9 Nov 02 05:43:37 2006 C:\Windows\system32\Ntdll.dll
        764c0000 4549bd80 Nov 02 05:42:24 2006 C:\Windows\system32\kernel32.dll
    SubSystemData:
                      00000000
    ProcessHeap:
                      00150000
    ProcessParameters: 001512e0
    WindowTitle: 'C:\Users\Alex Ionescu\Desktop\WinDbg.lnk'
                  'C:\Program Files\Debugging Tools for Windows\windbg.exe'
    ImageFile:
    CommandLine: '"C:\Program Files\Debugging Tools for Windows\windbg.exe" '
    DllPath:
                 'C:\Program Files\Debugging Tools for Windows;C:\Windows\
        system32;C:\Windows\system;C:\Windows;.;C:\Windows\system32;C:\Windows;
       C:\Windows\System32\Wbem;C:\Program Files\Common Files\Roxio Shared\
       DLLShared\;C:\Program Files\Common Files\Roxio Shared\DLLShared\;C:\Program
       Files\Common Files\Roxio Shared\9.0\DLLShared\;c:\sysint;C:\Program Files\
       QuickTime\QTSystem\'
    Environment: 001850a8
       ALLUSERSPROFILE=C:\ProgramData
       APPDATA=C:\Users\Alex Ionescu\AppData\Roaming
```

#### **Kernel Variables**

A few key kernel global variables that relate to processes are listed in Table 5-2. These variables are referred to later in the chapter, when the steps in creating a process are described.

Purpose	Additional Reference
Doubly linked list	List head of process blocks
Pointer to EPROCESS	Idle process block
Pointer to EPROCESS	Pointer to the process block of the initial system process that contains the system threads
Array of executive call- back objects	Array of callback objects describing the routines to be called on process creation and deletion (maximum of eight)
32-bit integer	Count of registered process notification routines
32-bit integer	Count of registered ex- tended process notification routines
Array of executive call- back objects	Array of callback objects describing the routines to be called on image load (maxi- mum of eight)
32-bit integer	Count of registered image- load notification routines
32-bit integer	Mask for quickly checking whether any extended or standard notification rou- tines are enabled
Pointer to HANDLE_ TABLE	Handle table for process and thread client IDs
	Doubly linked list Pointer to EPROCESS Pointer to EPROCESS Array of executive call- back objects 32-bit integer 32-bit integer 32-bit integer 32-bit integer 32-bit integer 32-bit integer

TABLE 5-2 Process-Related Kernel Variables

#### **Performance Counters**

Windows maintains a number of counters with which you can track the processes running on your system; you can retrieve these counters programmatically or view them with the Performance tool. Table 5-3 lists the performance counters relevant to processes.

TABLE 5-3 Process-Related Performance Counters

Object: Counter	Function
Process: % Privileged Time	Describes the percentage of time that the threads in the process have run in kernel mode during a specified interval.
Process: % Processor Time	Describes the percentage of CPU time that the threads in the process have used during a specified interval. This count is the sum of % Privileged Time and % User Time.

Object: Counter	Function
Process: % User Time	Describes the percentage of time that the threads in the process have run in user mode during a specified interval.
Process: Elapsed Time	Describes the total elapsed time in seconds since this process was created.
Process: ID Process	Returns the process ID. This ID applies only while the process ex- ists because process IDs are reused.
Process: Creating Process ID	Returns the process ID of the creating process. This value isn't updated if the creating process exits.
Process: Thread Count	Returns the number of threads in the process.
Process: Handle Count	Returns the number of handles open in the process.

# **Relevant Functions**

For reference purposes, some of the Windows functions that apply to processes are described in Table 5-4. For further information, consult the Windows API documentation in the MSDN Library.

Function	Description
CreateProcess	Creates a new process and thread using the caller's security identification
CreateProcessAsUser	Creates a new process and thread with the specified alternate security token
CreateProcessWithLogonW	Creates a new process and thread to run under the credentials of the specified username and password
CreateProcessWithTokenW	Creates a new process and thread with the specified alternate security token, with additional options such as allowing the user profile to be loaded
OpenProcess	Returns a handle to the specified process object
ExitProcess	Ends a process, and notifies all attached DLLs
TerminateProcess	Ends a process without notifying the DLLs
FlushInstructionCache	Empties the specified process's instruction cache
FlushProcessWriteBuffers	Empties the specified process's write queue
GetProcessTimes	Obtains a process's timing information, describing how much time the threads inside the process spent in user and kernel mode
QueryProcessCycleTimeCounter	Obtains a process's CPU timing information, describing how many clock cycles the threads inside the process have spent in total
Query/ SetProcessAffinityUpdateMode	Defines whether the process's affinity is automatically updated if new processors are added to the running system

### TABLE 5-4 Process-Related Functions

Function	Description
Get/SetProcessDEPPolicy	Returns or sets the DEP (Data Execution Protection) policy for the process
GetExitCodeProcess	Returns the exit code for a process, indicating how and why the process shut down
GetCommandLine	Returns a pointer to the command-line string passed to the current process
QueryFullProcessImageName	Returns the full name of the executable image associated with the process
GetCurrentProcess	Returns a pseudo handle for the current process
GetCurrentProcessId	Returns the ID of the current process
GetProcessVersion	Returns the major and minor versions of the Windows version on which the specified process expects to run
GetStartupInfo	Returns the contents of the STARTUPINFO structure specified during <i>CreateProcess</i>
GetEnvironmentStrings	Returns the address of the environment block
Get/SetEnvironmentVariable	Returns or sets a specific environment variable
Get/ SetProcessShutdownParameters	Defines the shutdown priority and number of retries for the cur- rent process
SetProcessDPIAware	Specifies whether the process is aware of dots per inch (DPI) settings
GetGuiResources	Returns a count of User and GDI handles



## **EXPERIMENT: Using the Kernel Debugger** *!process* Command

The kernel debugger *!process* command displays a subset of the information in an EPROCESS block. This output is arranged in two parts for each process. First you see the information about the process, as shown here (when you don't specify a process address or ID, *!process* lists information for the active process on the current CPU):

```
1kd> !process
PROCESS 85857160 SessionId: 1 Cid: Obcc
                                            Peb: 7ffd9000 ParentCid: 090c
   DirBase: b45b0820 ObjectTable: b94ffda0 HandleCount: 99.
   Image: windbg.exe
   VadRoot 85a1c8e8 Vads 97 Clone 0 Private 5919. Modified 153. Locked 1.
   DeviceMap 9d32ee50
   Token
                                     ebaa1938
   ElapsedTime
                                     00:48:44.125
   UserTime
                                     00:00:00.000
                                     00:00:00.000
   KernelTime
   QuotaPoolUsage[PagedPool]
                                     166784
   QuotaPoolUsage[NonPagedPool]
                                     4776
   Working Set Sizes (now, min, max) (8938, 50, 345) (35752KB, 200KB, 1380KB)
   PeakWorkingSetSize
                                     8938
   VirtualSize
                                     106 Mb
   PeakVirtualSize
                                     108 Mb
```

PageFaultCount	37066
MemoryPriority	BACKGROUND
BasePriority	8
CommitCharge	6242

After the basic process output comes a list of the threads in the process. That output is explained in the "Experiment: Using the Kernel Debugger *!thread* Command" section later in the chapter. Other commands that display process information include *!handle*, which dumps the process handle table (which is described in more detail in the section "Object Handles and the Process Handle Table" in Chapter 3). Process and thread security structures are described in Chapter 6.

# **Protected Processes**

In the Windows security model, any process running with a token containing the debug privilege (such as an administrator's account) can request any access right that it desires to any other process running on the machine—for example, it can read and write arbitrary process memory, inject code, suspend and resume threads, and query information on other processes. Tools like Process Explorer and Task Manager need and request these access rights to provide their functionality to users.

This logical behavior (which helps ensure that administrators will always have full control of the running code on the system) clashes with the system behavior for digital rights management requirements imposed by the media industry on computer operating systems that need to support playback of advanced, high-quality digital content such as BluRay and HD-DVD media. To support reliable and protected playback of such content, Windows uses *protected processes*. These processes exist alongside normal Windows processes, but they add significant constraints to the access rights that other processes on the system (even when running with administrative privileges) can request.

Protected processes can be created by any application; however, the operating system will only allow a process to be protected if the image file has been digitally signed with a special Windows Media Certificate. The Protected Media Path (PMP) in Windows Vista makes use of protected processes to provide protection for high-value media, and developers of applications such as DVD players can make use of protected processes by using the Media Foundation API.

The Audio Device Graph process (Audiodg.exe) is a protected process, since protected music content may be decoded through it. Similarly, the Windows Error Reporting (WER;

see Chapter 3 for more information) client process (Werfault.exe) can also run protected because it needs to have access to protected processes in case one of them crashes. Finally, the System process itself is protected because some of the decryption information is generated by the Ksecdd.sys driver and stored in its user-mode memory. The System process is also protected to protect the integrity of all kernel handles (since the System process's handle table contains all the kernel handles on the system).

At the kernel level, support for protected processes is twofold: first, the bulk of process creation occurs in kernel mode to avoid injection attacks. (The flow for both protected and standard process creation is described in detail in the next section.) Second, protected processes have a special bit set in their EPROCESS structure that modifies the behavior of securityrelated routines in the process manager to deny certain access rights that would normally be granted to administrators. Table 5-5 indicates access rights that are limited or denied.

Object: Access Mask	Function
Standard: READ_CONTROL	Prevents the protected process's access control list (ACL) from being read.
Standard: WRITE_DAC, WRITE_OWNER	Prevents access to the protected process's access control list or modifying its owner (which would grant the former).
Process: PROCESS_ALL_ACCESS	Prevents full access to the protected process.
Process: PROCESS_CREATE_PROCESS	Prevents creation of a child process of a protected process.
Process: PROCESS_CREATE_THREAD	Prevents creation of a thread inside a protected process.
Process: PROCESS_DUP_HANDLE	Prevents duplication of a handle owned by the protected process.
Process: PROCESS_QUERY_INFORMATION	Prevents querying all information on a protected process. However, a new access right was added, PROCESS_QUERY_LIMITED_INFORMATION, that grants limited access to information on the process.
Process: PROCESS_SET_QUOTA	Prevents setting memory or processor-usage limits on a protected process.
Process: PROCESS_SET_INFORMATION	Prevents modification of process settings for a protected process.
Process: PROCESS_VM_OPERATION, PROCESS_VM_READ, PROCESS_VM_WRITE	Prevents accessing the memory of a protected process.

#### TABLE 5-5 Process Access Rights Denied for Protected Processes

Certain access rights are also disabled for threads running inside protected processes; we will look at those access rights later in this chapter in the section "Thread Internals."

Because Process Explorer uses standard user-mode Windows APIs to query information on process internals, it is unable to perform certain operations on such processes. On the other

hand, a tool like WinDbg in kernel debugging mode, which uses kernel-mode infrastructure to obtain this information, will be able to display complete information. See the experiment in the thread internals section on how Process Explorer behaves when confronted with a protected process such as Audiodg.exe.

**Note** As mentioned in Chapter 1, to perform local kernel debugging you must boot in debugging mode (enabled by using "bcdedit /debug on" or by using the Msconfig advanced boot options). This protects against debugger-based attacks on protected processes and the Protected Media Path (PMP). When booted in debugging mode, high-definition content playback will not work; for example, attempting to play MPEG2 media such as a DVD will result in an access violation inside the media player (this is by design).

Limiting these access rights reliably allows the kernel to sandbox a protected process from user-mode access. On the other hand, because a protected process is indicated by a flag in the EPROCESS block, an administrator can still load a kernel-mode driver that disables this bit. However, this would be a violation of the PMP model and considered malicious, and such a driver would likely eventually be blocked from loading on a 64-bit system because the kernel-mode code-signing policy prohibits the digital signing of malicious code. Even on 32-bit systems, the driver has to be recognized by PMP policy or else the playback will be halted. This policy is implemented by Microsoft and not by any kernel detection. This block would require manual action from Microsoft to identify the signature as malicious and update the kernel.

# Flow of CreateProcess

So far in this chapter, you've seen the structures that are part of a process and the API functions with which you (and the operating system) can manipulate processes. You've also found out how you can use tools to view how processes interact with your system. But how did those processes come into being, and how do they exit once they've fulfilled their purpose? In the following sections, you'll discover how a Windows process comes to life.

A Windows subsystem process is created when an application calls one of the process creation functions, such as *CreateProcess*, *CreateProcessAsUser*, *CreateProcessWithTokenW*, or *CreateProcessWithLogonW*. Creating a Windows process consists of several stages carried out in three parts of the operating system: the Windows client-side library Kernel32.dll (in the case of the *CreateProcessAsUser*, *CreateProcessWithTokenW*, and *CreateProcessWithLogonW* routines, part of the work is first done in Advapi32.dll), the Windows executive, and the Windows subsystem process (Csrss). Because of the multiple environment subsystem architecture of Windows, creating an executive process object (which other subsystems can use) is separated from the work involved in creating a Windows subsystem process. So, although the following description of the flow of the Windows *CreateProcess* function is complicated, keep in mind that part of the work is specific to the semantics added by the Windows subsystem as opposed to the core work needed to create an executive process object.

The following list summarizes the main stages of creating a process with the Windows *CreateProcess* function. The operations performed in each stage are described in detail in the subsequent sections. Some of these operations may be performed by *CreateProcess* itself (or other helper routines in user mode), while others will be performed by *NtCreateUserProcess* or one of its helper routines in kernel mode. In our detailed analysis to follow, we will differentiate between the two at each step required.

**Note** Many steps of *CreateProcess* are related to the setup of the process virtual address space and therefore refer to many memory management terms and structures that are defined in Chapter 9.

- 1. Validate parameters; convert Windows subsystem flags and options to their native counterparts; parse, validate, and convert the attribute list to its native counterpart.
- 2. Open the image file (.exe) to be executed inside the process.
- 3. Create the Windows executive process object.
- 4. Create the initial thread (stack, context, and Windows executive thread object).
- 5. Perform post-creation, Windows-subsystem-specific process initialization.
- 6. Start execution of the initial thread (unless the CREATE\_ SUSPENDED flag was specified).
- 7. In the context of the new process and thread, complete the initialization of the address space (such as load required DLLs) and begin execution of the program.

Figure 5-5 shows an overview of the stages Windows follows to create a process.

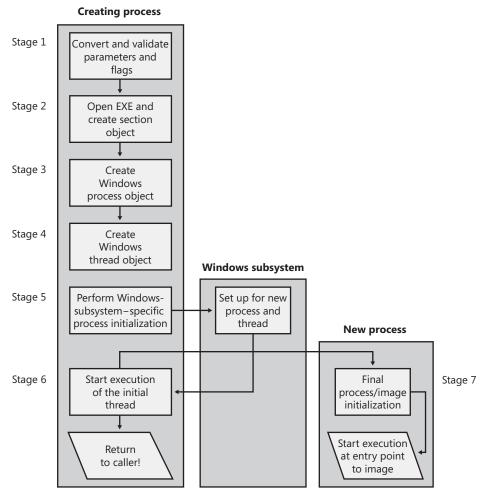


FIGURE 5-5 The main stages of process creation

# Stage 1: Converting and Validating Parameters and Flags

Before opening the executable image to run, CreateProcess performs the following steps:

- In CreateProcess, the priority class for the new process is specified as independent bits in the CreationFlags parameter. Thus, you can specify more than one priority class for a single CreateProcess call. Windows resolves the question of which priority class to assign to the process by choosing the lowest-priority class set.
- If no priority class is specified for the new process, the priority class defaults to Normal unless the priority class of the process that created it is Idle or Below Normal, in which case the priority class of the new process will have the same priority as the creating class.

- If a Real-time priority class is specified for the new process and the process's caller doesn't have the Increase Scheduling Priority privilege, the High priority class is used instead. In other words, *CreateProcess* doesn't fail just because the caller has insufficient privileges to create the process in the Real-time priority class; the new process just won't have as high a priority as Real-time.
- All windows are associated with desktops, the graphical representation of a workspace. If no desktop is specified in *CreateProcess*, the process is associated with the caller's current desktop.
- If the process is part of a job object, but the creation flags requested a separate virtual DOS machine (VDM), the flag is ignored.
- If the caller is sending a handle to a monitor as an output handle instead of a console handle, standard handle flags are ignored.
- If the creation flags specify that the process will be debugged, Kernel32 initiates a connection to the native debugging code in Ntdll.dll by calling *DbgUiConnectToDbg* and gets a handle to the debug object from the thread environment block (TEB) once the function returns.
- Kernel32.dll sets the default hard error mode if the creation flags specified one.
- The user-specified attribute list is converted from Windows subsystem format to native format, and internal attributes are added to it.

**Note** The attribute list passed on a *CreateProcess* call permits passing back to the caller information beyond a simple status code, such as the TEB address of the initial thread or information on the image section. This is necessary for protected processes since the parent cannot query this information after the child is created.

Once these steps are completed, *CreateProcess* will perform the initial call to *NtCreateUser-Process* to attempt creation of the process. Because Kernel32.dll has no idea at this point whether the application image name is a real Windows application, or if it might be a POSIX, 16-bit, or DOS application, the call may fail, at which point *CreateProcess* will look at the error reason and attempt to correct the situation.

# Stage 2: Opening the Image to Be Executed

As illustrated in Figure 5-6, the first stage in *NtCreateUserProcess* is to find the appropriate Windows image that will run the executable file specified by the caller and to create a section object to later map it into the address space of the new process. If the call failed for any reason, it will return to *CreateProcess* with a failure state (see Table 5-6) that will cause *CreateProcess* to attempt execution again.

If the executable file specified is a Windows .exe, *NtCreateUserProcess* will try to open the file and create a section object for it. The object isn't mapped into memory yet, but it is opened.

Just because a section object has been successfully created doesn't mean that the file is a valid Windows image, however; it could be a DLL or a POSIX executable. If the file is a POSIX executable, the image to be run changes to Posix.exe, and *CreateProcess* restarts from the beginning of Stage 1. If the file is a DLL, *CreateProcess* fails.

Now that *NtCreateUserProcess* has found a valid Windows executable image, as part of the process creation code described in Stage 3 it looks in the registry under HKLM\SOFTWARE\ Microsoft\Windows NT\CurrentVersion\Image File Execution Options to see whether a subkey with the file name and extension of the executable image (but without the directory and path information—for example, Image.exe) exists there. If it does, *PspAllocateProcess* looks for a value named Debugger for that key. If this value is present, the image to be run becomes the string in that value and *CreateProcess* restarts at Stage 1.

**Tip** You can take advantage of this process creation behavior and debug the startup code of Windows services processes before they start rather than attach the debugger after starting a service, which doesn't allow you to debug the startup code.

On the other hand, if the image is not a Windows .exe (for example, if it's an MS-DOS, Win16, or a POSIX application), *CreateProcess* goes through a series of steps to find a Windows *support image* to run it. This process is necessary because non-Windows applications aren't run directly—Windows instead uses one of a few special support images that in turn are responsible for actually running the non-Windows program. For example, if you attempt to run a POSIX application, *CreateProcess* identifies it as such and changes the image to be run to the Windows executable file Posix.exe. If you attempt to run an MS-DOS or a Win16 executable, the image to be run becomes the Windows executable Ntvdm.exe. In short, you can't directly create a process that is *not* a Windows process. If Windows can't find a way to resolve the activated image as a Windows process (as shown in Table 5-6), *CreateProcess* fails.

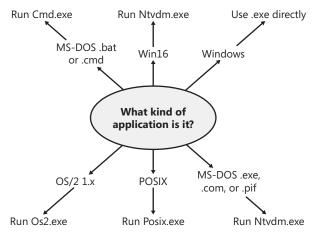


FIGURE 5-6 Choosing a Windows image to activate

	5		
If the Image	Create State Code	This Image Will Run	and This Will Happen
Is a POSIX executable file	PsCreateSuccess	Posix.exe	CreateProcess restarts Stage 1.
Is an MS-DOS application with an .exe, a .com, or a .pif extension	PsCreateFailOnSectionCreate	Ntvdm.exe	CreateProcess restarts Stage 1.
Is a Win16 application	PsCreateFailOnSectionCreate	Ntvdm.exe	CreateProcess restarts Stage 1.
Is a Win64 application on a 32-bit system (or a PPC, MIPS, or Alpha Binary)	PsCreateFailMachineMismatch	N/A	CreateProcess will fail.
Has a Debugger key with another image name	PsCreateFailExeName	Name specified in the Debugger key	<i>CreateProcess</i> restarts Stage 1.
Is an invalid or damaged Windows EXE	PsCreateFailExeFormat	N/A	CreateProcess will fail.
Cannot be opened	PsCreateFailOnFileOpen	N/A	CreateProcess will fail.
ls a command procedure (application with a .bat or a .cmd extension)	PsCreateFailOnSectionCreate	Cmd.exe	<i>CreateProcess</i> restarts Stage 1.

#### TABLE 5-6 Decision Tree for Stage 1 of CreateProcess

Specifically, the decision tree that CreateProcess goes through to run an image is as follows:

- If the image is an MS-DOS application with an .exe, a .com, or a .pif extension, a message is sent to the Windows subsystem to check whether an MS-DOS support process (Ntvdm.exe, specified in the registry value HKLM\SYSTEM\CurrentControlSet\Control\WOW\cmdline) has already been created for this session. If a support process has been created, it is used to run the MS-DOS application. (The Windows subsystem sends the message to the VDM [Virtual DOS Machine] process to run the new image.) Then *CreateProcess* returns. If a support process hasn't been created, the image to be run changes to Ntvdm.exe and *CreateProcess* restarts at Stage 1.
- If the file to run has a .bat or a .cmd extension, the image to be run becomes Cmd.exe, the Windows command prompt, and *CreateProcess* restarts at Stage 1. (The name of the batch file is passed as the first parameter to Cmd.exe.)
- If the image is a Win16 (Windows 3.1) executable, CreateProcess must decide whether a new VDM process must be created to run it or whether it should use the default sessionwide shared VDM process (which might not yet have been created). The CreateProcess flags CREATE\_SEPARATE\_WOW\_VDM and CREATE\_SHARED\_WOW\_VDM control this decision. If these flags aren't specified, the registry value HKLM\SYSTEM\ CurrentControlSet\Control\WOW\DefaultSeparateVDM dictates the default behavior.

If the application is to be run in a separate VDM, the image to be run changes to the value of HKLM\SYSTEM\CurrentControlSet\Control\WOW\wowcmdline and *CreateProcess* restarts at Stage 1. Otherwise, the Windows subsystem sends a message to see whether the shared VDM process exists and can be used. (If the VDM process is running on a different desktop or isn't running under the same security as the caller, it can't be used and a new VDM process must be created.) If a shared VDM process can be used, the Windows subsystem sends a message to it to run the new image and *CreateProcess* returns. If the VDM process hasn't yet been created (or if it exists but can't be used), the image to be run changes to the VDM support image and *CreateProcess* restarts at Stage 1.

# Stage 3: Creating the Windows Executive Process Object (*PspAllocateProcess*)

At this point, *NtCreateUserProcess* has opened a valid Windows executable file and created a section object to map it into the new process address space. Next it creates a Windows executive process object to run the image by calling the internal system function *PspAllocateProcess*. Creating the executive process object (which is done by the creating thread) involves the following substages:

- Setting up the EPROCESS block
- Creating the initial process address space
- Initializing the kernel process block (KPROCESS)
- Setting up the PEB
- Concluding the setup of the process address space (which includes initializing the working set list and virtual address space descriptors and mapping the image into address space)

-	_	_		
	_		-	
-	_	_	-	
-	_	_	-	

**Note** The only time there won't be a parent process is during system initialization. After that point, a parent process is always required to provide a security context for the new process.

## Stage 3A: Setting Up the EPROCESS Block

This substage involves the following steps:

- 1. Allocate and initialize the Windows EPROCESS block.
- **2.** Inherit the Windows device namespace (including the definition of drive letters, COM ports, and so on).

- **3.** Inherit the process affinity mask and page priority from the parent process. If there is no parent process, the default page priority (5) is used, and an affinity mask of all processors (*KeActiveProcessors*) is used.
- **4.** Set the new process's quota block to the address of its parent process's quota block, and increment the reference count for the parent's quota block. If the process was created through *CreateProcessAsUser*, this step won't occur.
- **5.** The process minimum and maximum working set size are set to the values of *Psp-MinimumWorkingSet* and *PspMaximumWorkingSet*, respectively. These values can be overridden if performance options were specified in the PerfOptions key part of Image File Execution Options, in which case the maximum working set is taken from there.
- **6.** Store the parent process's process ID in the *InheritedFromUniqueProcessId* field in the new process object.
- 7. Attach the process to the session of the parent process.
- 8. Initialize the KPROCESS part of the process object. (See Stage 3C.)
- **9.** Create the process's primary access token (a duplicate of its parent's primary token). New processes inherit the security profile of their parents. If the *CreateProcessAsUser* function is being used to specify a different access token for the new process, the token is then changed appropriately.
- **10.** The process handle table is initialized. If the inherit handles flag is set for the parent process, any inheritable handles are copied from the parent's object handle table into the new process. (For more information about object handle tables, see Chapter 3.) A process attribute can also be used to specify only a subset of handles, which is useful when you are using *CreateProcessAsUser* to restrict which objects should be inherited by the child process.
- **11.** If performance options were specified through the PerfOptions key, these are now applied. The PerfOptions key includes overrides for the working set limit, I/O priority, page priority, and CPU priority class of the process.
- **12.** The process priority class and quantum are computed and set.
- **13.** Set the new process's exit status to STATUS\_PENDING.

### Stage 3B: Creating the Initial Process Address Space

The initial process address space consists of the following pages:

- Page directory (and it's possible there'll be more than one for systems with page tables more than two levels, such as x86 systems in PAE mode or 64-bit systems)
- Hyperspace page
- Working set list

To create these three pages, the following steps are taken:

- **1.** Page table entries are created in the appropriate page tables to map the initial pages.
- **2.** The number of pages is deducted from the kernel variable *MmTotalCommittedPages* and added to *MmProcessCommit*.
- **3.** The systemwide default process minimum working set size (*PsMinimumWorkingSet*) is deducted from *MmResidentAvailablePages*.
- **4.** The page table pages for the nonpaged portion of system space and the system cache are mapped into the process.

### Stage 3C: Creating the Kernel Process Block

The next stage of *PspAllocateProcess* is the initialization of the KPROCESS block. This work is performed by *KelnitializeProcess*, which contains:

- A pointer to a list of kernel threads. (The kernel has no knowledge of handles, so it bypasses the object table.)
- A pointer to the process's page table directory (which is used to keep track of the process's virtual address space).
- The total time the process's threads have executed.
- The number of clock cycles the process's threads have consumed.
- The process's default base-scheduling priority (which starts as Normal, or 8, unless the parent process was set to Idle or Below Normal, in which case the setting is inherited).
- The default processor affinity for the threads in the process.
- The process swapping state (resident, out-swapped, or in transition).
- The NUMA ideal node (initially set to 0).
- The thread seed, based on the ideal processor that the kernel has chosen for this process (which is based on the previously created process's ideal processor, effectively randomizing this in a round-robin manner). Creating a new process will update the seed in *KeNodeBlock* (the initial NUMA node block) so that the next new process will get a different ideal processor seed.
- The initial value (or reset value) of the process default quantum (which is described in more detail in the "Thread Scheduling" section later in the chapter), which is hardcoded to 6 until it is initialized later (by *PspComputeQuantumAndPriority*).

-	_	_		
-	-	-	-	
-	_	_		

**Note** The default initial quantum differs between Windows client and server systems. For more information on thread quantums, turn to their discussion in the section "Thread Scheduling."

### Stage 3D: Concluding the Setup of the Process Address Space

Setting up the address space for a new process is somewhat complicated, so let's look at what's involved one step at a time. To get the most out of this section, you should have some familiarity with the internals of the Windows memory manager, which are described in Chapter 9.

- The virtual memory manager sets the value of the process's last trim time to the current time. The working set manager (which runs in the context of the balance set manager system thread) uses this value to determine when to initiate working set trimming.
- The memory manager initializes the process's working set list—page faults can now be taken.
- The section (created when the image file was opened) is now mapped into the new process's address space, and the process section base address is set to the base address of the image.
- Ntdll.dll is mapped into the process.



**Note** POSIX processes clone the address space of their parents, so they don't have to go through these steps to create a new address space. In the case of POSIX applications, the new process's section base address is set to that of its parent process and the parent's PEB is cloned for the new process.

## Stage 3E: Setting Up the PEB

*NtCreateUserProcess* calls *MmCreatePeb*, which first maps the systemwide national language support (NLS) tables into the process's address space. It next calls *MiCreatePebOrTeb* to allocate a page for the PEB and then initializes a number of fields, which are described in Table 5-7.

Field	Initial Value
ImageBaseAddress	Base address of section
NumberOfProcessors	KeNumberProcessors kernel variable
NtGlobalFlag	NtGlobalFlag kernel variable
CriticalSectionTimeout	MmCriticalSectionTimeout kernel variable
HeapSegmentReserve	MmHeapSegmentReserve kernel variable
HeapSegmentCommit	MmHeapSegmentCommit kernel variable
HeapDeCommitTotalFreeThreshold	MmHeapDeCommitTotalFreeThreshold kernel variable
HeapDeCommitFreeBlockThreshold	MmHeapDeCommitFreeBlockThreshold kernel variable
NumberOfHeaps	0

#### TABLE 5-7 Initial Values of the Fields of the PEB

Field	Initial Value
MaximumNumberOfHeaps	(Size of a page – size of a PEB) / 4
ProcessHeaps	First byte after PEB
MinimumStackCommit	MmMinimumStackCommitInBytes kernel variable
ImageProcessAffinityMask	<i>KeActiveProcessors or</i> 1 << <i>MmRotatingUniprocessorNumber</i> kernel variable (for uniprocessor-only images)
SessionId	Result of MmGetSessionId
ImageSubSystem	Optional Header. Subsystem
ImageSubSystemMajorVersion	Optional Header. Major Subsystem Version
ImageSubSystemMinorVersion	Optional Header. Minor Subsystem Version
OSMajorVersion	NtMajorVersion kernel variable
OSMinorVersion	NtMinorVersion kernel variable
OSBuildNumber	NtBuildNumber kernel variable & 0x3FFF, combined with CmNtCSDVersion for service packs
OSPlatformId	2

However, if the image file specifies explicit Windows version or affinity values, this information replaces the initial values shown in Table 5-7. The mapping from image information fields to PEB fields is described in Table 5-8.

Field Name	Value Taken from Image Header	
<b>OSMajorVersion</b>	OptionalHeader.Win32VersionValue & 0xFF	
OSMinorVersion	(OptionalHeader.Win32VersionValue >> 8) & 0xFF	
OSBuildNumber	(OptionalHeader.Win32VersionValue >> 16) & 0x3FFF, combined with ImageLoadConfigDirectory.CSDVersion	
OSPlatformId	(OptionalHeader.Win32VersionValue >> 30) ^ 0x2	
ImageProcessAffinityMask	ImageLoadConfigDirectory.ProcessAffinityMask	

TABLE 5-8 Windows Replacements for Initial PEB Values

If the image header characteristics IMAGE\_FILE\_UP\_SYSTEM\_ONLY flag is set (indicating that the image can run only on a uniprocessor system), a single CPU is chosen for all the threads in this new process to run on. The selection process is performed by simply cycling through the available processors—each time this type of image is run, the next processor is used. In this way, these types of images are spread evenly across the processors.

If the image specifies an explicit processor affinity mask (for example, a field in the configuration header), this value is copied to the PEB and later set as the default process affinity mask.

# Stage 3F: Completing the Setup of the Executive Process Object (*PspInsertProcess*)

Before the handle to the new process can be returned, a few final setup steps must be completed, which are performed by *PspInsertProcess* and its helper functions:

- **1.** If systemwide auditing of processes is enabled (either as a result of local policy settings or group policy settings from a domain controller), the process's creation is written to the Security event log.
- **2.** If the parent process was contained in a job, the job is recovered from the job level set of the parent and then bound to the session of the newly created process. Finally, the new process is added to the job.
- **3.** *PspInsertProcess* inserts the new process block at the end of the Windows list of active processes (*PsActiveProcessHead*).
- **4.** The process debug port of the parent process is copied to the new child process, unless the NoDebugInherit flag is set (which can be requested when creating the process). If a debug port was specified, it is attached to the new process at this time.
- **5.** Finally, *PspInsertProcess* notifies any registered callback routines, creates a handle for the new process by calling *ObOpenObjectByPointer*, and then returns this handle to the caller.

# Stage 4: Creating the Initial Thread and Its Stack and Context

At this point, the Windows executive process object is completely set up. It still has no thread, however, so it can't do anything yet. It's now time to start that work. Normally, the *PspCreateThread* routine is responsible for all aspects of thread creation and is called by *NtCreateThread* when a new thread is being created. However, because the initial thread is created internally by the kernel without user-mode input, the two helper routines that *PspCreateThread* relies on are used instead: *PspAllocateThread* and *PspInsertThread*.

*PspAllocateThread* handles the actual creation and initialization of the executive thread object itself, while *PspInsertThread* handles the creation of the thread handle and security attributes and the call to *KeStartThread* to turn the executive object into a schedulable thread on the system. However, the thread won't do anything yet—it is created in a suspended state and isn't resumed until the process is completely initialized (as described in Stage 5).

**Note** The thread parameter (which can't be specified in *CreateProcess* but can be specified in *CreateThread*) is the address of the PEB. This parameter will be used by the initialization code that runs in the context of this new thread (as described in Stage 6).

PspAllocateThread performs the following steps:

- 1. An executive thread block (ETHREAD) is created and initialized.
- 2. Before the thread can execute, it needs a stack and a context in which to run, so these are set up. The stack size for the initial thread is taken from the image—there's no way to specify another size.
- 3. The thread environment block (TEB) is allocated for the new thread.
- **4.** The user-mode thread start address is stored in the ETHREAD. This is the systemsupplied thread startup function in Ntdll.dll (*RtlUserThreadStart*). The user's specified Windows start address is stored in the ETHREAD block in a different location so that debugging tools such as Process Explorer can query the information.
- 5. KelnitThread is called to set up the KTHREAD block. The thread's initial and current base priorities are set to the process's base priority, and its affinity and quantum are set to that of the process. This function also sets the initial thread ideal processor. (See the section "Ideal and Last Processor" for a description of how this is chosen.) KelnitThread next allocates a kernel stack for the thread and initializes the machine-dependent hardware context for the thread, including the context, trap, and exception frames. The thread's context is set up so that the thread will start in kernel mode in KiThreadStartup. Finally, KelnitThread sets the thread's state to Initialized and returns to PspAllocateThread.

Once that work is finished, *NtCreateUserProcess* will call *PspInsertThread* to perform the following steps:

- **1.** A thread ID is generated for the new thread.
- **2.** The thread count in the process object is incremented, and the thread is added into the process thread list.
- 3. The thread is put into a suspended state.
- 4. The object is inserted and any registered thread callbacks are called.
- 5. The handle is created with ObOpenObjectByName.
- 6. The thread is readied for execution by calling *KeStartThread*.

# Stage 5: Performing Windows Subsystem–Specific Post-Initialization

Once *NtCreateUserProcess* returns with a success code, all the necessary executive process and thread objects have been created. Kernel32.dll will now perform various operations related to Windows subsystem–specific operations to finish initializing the process.

First of all, various checks are made for whether Windows should allow the executable to run. These checks includes validating the image version in the header and checking whether Windows application certification has blocked the process (through a group policy). On specialized editions of Windows Server 2008, such as Windows Web Server 2008 and Windows HPC Server 2008, additional checks are made to see if the application imports any disallowed APIs.

If software restriction policies dictate, a restricted token is created for the new process. Afterward, the application compatibility database is queried to see if an entry exists in either the registry or system application database for the process. Compatibility shims will not be applied at this point—the information will be stored in the PEB once the initial thread starts executing (Stage 6).

At this point, Kernel32.dll sends a message to the Windows subsystem so that it can set up SxS information (see the end of this section for more information on side-by-side assemblies) such as manifest files, DLL redirection paths, and out-of-process execution for the new process. It also initializes the Windows subsystem structures for the process and initial thread. The message includes the following information:

- Process and thread handles
- Entries in the creation flags
- ID of the process's creator
- Flag indicating whether the process belongs to a Windows application (so that Csrss can determine whether or not to show the startup cursor)
- UI language Information
- DLL redirection and .local flags
- Manifest file information

The Windows subsystem performs the following steps when it receives this message:

- 1. *CsrCreateProcess* duplicates a handle for the process and thread. In this step, the usage count of the process and the thread is incremented from 1 (which was set at creation time) to 2.
- **2.** If a process priority class isn't specified, *CsrCreateProcess* sets it according to the algorithm described earlier in this section.
- 3. The Csrss process block is allocated.
- **4.** The new process's exception port is set to be the general function port for the Windows subsystem so that the Windows subsystem will receive a message when a second chance exception occurs in the process. (For further information on exception handling, see Chapter 3.)

- 5. The Csrss thread block is allocated and initialized.
- 6. CsrCreateThread inserts the thread in the list of threads for the process.
- 7. The count of processes in this session is incremented.
- **8.** The process shutdown level is set to 0x280 (the default process shutdown level— see *SetProcessShutdownParameters* in the MSDN Library documentation for more information).
- 9. The new process block is inserted into the list of Windows subsystem-wide processes.
- **10.** The per-process data structure used by the kernel-mode part of the Windows subsystem (W32PROCESS structure) is allocated and initialized.
- **11.** The application start cursor is displayed. This cursor is the familiar rolling doughnut shape—the way that Windows says to the user, "I'm starting something, but you can use the cursor in the meantime." If the process doesn't make a GUI call after 2 seconds, the cursor reverts to the standard pointer. If the process does make a GUI call in the allotted time, *CsrCreateProcess* waits 5 seconds for the application to show a window. After that time, *CsrCreateProcess* will reset the cursor again.

After Csrss has performed these steps, *CreateProcess* checks whether the process was run elevated (which means it was executed through *ShellExecute* and elevated by the AppInfo service after the consent dialog box was shown to the user). This includes checking whether the process was a setup program. If it was, the process's token is opened, and the virtualization flag is turned on so that the application is virtualized. (See the information on UAC and virtualization in Chapter 6.) If the application contained elevation shims or had a requested elevation level in its manifest, the process is destroyed and an elevation request is sent to the AppInfo service. (See Chapter 6 for more information on elevation.)

Note that most of these checks are not performed for protected processes; because these processes must have been designed for Windows Vista or later, there's no reason why they should require elevation, virtualization, or application compatibility checks and processing. Additionally, allowing mechanisms such as the shim engine to use its usual hooking and memory patching techniques on a protected process would result in a security hole if someone could figure how to insert arbitrary shims that modify the behavior of the protected process.

## Stage 6: Starting Execution of the Initial Thread

At this point, the process environment has been determined, resources for its threads to use have been allocated, the process has a thread, and the Windows subsystem knows about the new process. Unless the caller specified the CREATE\_SUSPENDED flag, the initial thread is now resumed so that it can start running and perform the remainder of the process initialization work that occurs in the context of the new process (Stage 7).

# Stage 7: Performing Process Initialization in the Context of the New Process

The new thread begins life running the kernel-mode thread startup routine *KiThreadStartup*. *KiThreadStartup* lowers the thread's IRQL level from DPC/dispatch level to APC level and then calls the system initial thread routine, *PspUserThreadStartup*. The user-specified thread start address is passed as a parameter to this routine.

First, this function sets the Locale ID and the ideal processor in the TEB, based on the information present in kernel-mode data structures, and then it checks if thread creation actually failed. Next it calls *DbgkCreateThread*, which checks if image notifications were sent for the new process. If they weren't, and notifications are enabled, an image notification is sent first for the process and then for the image load of Ntdll.dll. Note that this is done in this stage rather than when the images were first mapped, because the process ID (which is required for the callouts) is not yet allocated at that time.

Once those checks are completed, another check is performed to see whether the process is a debuggee. If it is, then *PspUserThreadStartup* checks if the debugger notifications have already been sent for this process. If not, then a create process message is sent through the debug object (if one is present) so that the process startup debug event (CREATE\_PROCESS\_DEBUG\_INFO) can be sent to the appropriate debugger process. This is followed by a similar thread startup debug event and by another debug event for the image load of Ntdll.dll. *DbgkCreateThread* then waits for the Windows subsystem to get the reply from the debugger (via the *ContinueDebugEvent* function).

Now that the debugger has been notified, *PspUserThreadStartup* looks at the result of the initial check on the thread's life. If it was killed on startup, the thread is terminated. This check is done after the debugger and image notifications to be sure that the kernel-mode and user-mode debuggers don't miss information on the thread, even if the thread never got a chance to run.

Otherwise, the routine checks whether application prefetching is enabled on the system and, if so, calls the prefetcher (and Superfetch) to process the prefetch instruction file (if it exists) and prefetch pages referenced during the first 10 seconds the last time the process ran. (For details on the prefetcher and Superfetch, see Chapter 9.)

*PspUserThreadStartup* then checks if the systemwide cookie in the SharedUserData structure has been set up yet. If it hasn't, it generates it based on a hash of system information such as the number of interrupts processed, DPC deliveries, and page faults. This systemwide cookie is used in the internal decoding and encoding of pointers, such as in the heap manager (for more information on heap manager security, see Chapter 9), to protect against certain classes of exploitation.

Finally, *PspUserThreadStartup* sets up the initial thunk context to run the image loader initialization routine (*LdrInitializeThunk* in Ntdll.dll), as well as the systemwide thread startup stub (*RtlUserThreadStart* in Ntdll.dll). These steps are done by editing the context of the thread in place and then issuing an *exit from system service* operation, which will load the specially crafted user context. The *LdrInitializeThunk* routine initializes the loader, heap manager, NLS tables, thread-local storage (TLS) and fiber-local storage (FLS) array, and critical section structures. It then loads any required DLLs and calls the DLL entry points with the DLL\_PROCESS\_ ATTACH function code. (See the sidebar "Side-by-Side Assemblies" for a description of a mechanism Windows uses to address DLL versioning problems.)

Once the function returns, *NtContinue* will restore the new user context and return back to user mode—thread execution now truly starts.

*RtlUserThreadStart* will use the address of the actual image entry point and the start parameter and call the application. These two parameters have also already been pushed onto the stack by the kernel. This complicated series of events has two purposes. First of all, it allows the image loader inside Ntdll.dll to set up the process internally and behind the scenes so that other user-mode code can run properly (otherwise, it would have no heap, no thread local storage, and so on).

Second, having all threads begin in a common routine allows them to be wrapped in exception handling, so that when they crash, Ntdll.dll is aware of that and can call the unhandled exception filter inside Kernel32.dll. It is also able to coordinate thread exit on return from the thread's start routine and to perform various cleanup work. Application developers can also call *SetUnhandledExceptionFilter* to add their own unhandled exception handling code.



## Side-by-Side Assemblies

In order to isolate DLLs distributed with applications from DLLs that ship with the operating system, Windows allows applications to use private copies of these core DLLs. To use a private copy of a DLL instead of the one in the system directory, an application's installation must include a file named *Application*.exe.local (where *Application* is the name of the application's executable), which directs the loader to first look for DLLs in that directory. Note that any DLLs that are loaded from the list of KnownDLLs (DLLs that are permanently mapped into memory) or that are loaded by those DLLs cannot be redirected using this mechanism.

To further address application and DLL compatibility while allowing sharing, Windows implements the concept of *shared assemblies*. An *assembly* consists of a group of resources, including DLLs, and an XML manifest file that describes the assembly and its contents. An application references an assembly through the existence of its own XML manifest. The manifest can be a file in the application's installation directory that has

the same name as the application with ".manifest" appended (for example, application.exe.manifest), or it can be linked into the application as a resource. The manifest describes the application and its dependence on assemblies.

There are two types of assemblies: private and shared. The difference between the two is that shared assemblies are digitally signed so that corruption or modification of their contents can be detected. In addition, shared assemblies are stored under the \Windows\Winsxs directory, whereas private assemblies are stored in an application's installation directory. Thus, shared assemblies also have an associated catalog file (.cat) that contains its digital signature information. Shared assemblies can be "side-by-side" assemblies because multiple versions of a DLL can reside on a system simultaneously, with applications dependent on a particular version of a DLL always using that particular version.

An assembly's manifest file typically has a name that includes the name of the assembly, version information, some text that represents a unique signature, and the extension ".manifest". The manifests are stored in \Windows\Winsxs\Manifests, and the rest of the assembly's resources are stored in subdirectories of \Windows\Winsxs that have the same name as the corresponding manifest files, with the exception of the trailing .manifest extension.

An example of a shared assembly is version 6 of the Windows common controls DLL, comctl32.dll. Its manifest file is named \Windows\Winsxs\Manifests\x86\_Microsoft.Windows.Common-Controls\_6595b64144ccf1df\_6.0.0\_x-ww\_1382d70a.manifest. It has an associated catalog file (which is the same name with the .cat extension) and a subdirectory of Winsxs that includes comctl32.dll.

Version 6 of Comctl32.dll added integration with Windows themes, and because applications not written with theme support in mind might not appear correctly with the new DLL, it's available only to applications that explicitly reference the shared assembly containing it—the version of Comctl32.dll installed in \Windows\System32 is an instance of version 5.x, which is not theme aware. When an application loads, the loader looks for the application's manifest, and if one exists, loads the DLLs from the assemblies specified. DLLs not included in assemblies referenced in the manifest are loaded in the traditional way. Legacy applications, therefore, link against the version in \Windows\System32, whereas theme-aware applications can specify the new version in their manifest.

A final advantage that shared assemblies have is that a publisher can issue a publisher configuration, which can redirect all applications that use a particular assembly to use an updated version. Publishers would do this if they were preserving backward compatibility while addressing bugs. Ultimately, however, because of the flexibility inherent in the assembly model, an application could decide to override the new setting and continue to use an older version.



## **EXPERIMENT: Tracing Process Startup**

Now that we've looked in detail at how a process starts up and the different operations required to begin executing an application, we're going to use Process Monitor to take a look at some of the file I/O and registry keys that are accessed during this process.

Although this experiment will not provide a complete picture of all the internal steps we've described, you'll be able to see several parts of the system in action, notably Prefetch and Superfetch, image file execution options and other compatibility checks, and the image loader's DLL mapping.

We're going to be looking at a very simple executable—Notepad.exe—and we will be launching it from a Command Prompt window (Cmd.exe). It's important that we look both at the operations inside Cmd.exe and those inside Notepad.exe. Recall that a lot of the user-mode work is performed by *CreateProcess*, which is called by the parent process before the kernel has created a new process object.

To set things up correctly, add two filters to Process Monitor: one for Cmd.exe, and one for Notepad.exe—these are the only two processes we want to include. It will be helpful to be sure that you don't have any currently running instances of these two processes so that you know you're looking at the right events. The filter window should look like this:

filters were in effect	the last time you ex	ited Process Monito	or:	
isplay entries match	ning these			
Process Name	▼ is ▼	cmd.exe		✓ then Include
Reset				Add <u>R</u> emove
Column	Relation	Value	Action	
Process Name	is	notepad.exe	Include	
Process Name	is	cmd.exe	Include	
😵 Process Name	is	Procmon.exe	Exclude	
😵 Process Name	is	System	Exclude	
🐼 Operation	begins with	IRP_MJ_	Exclude	
😵 Operation	begins with	FASTIO_	Exclude	
🐼 Path	ends with	pagefile.sys	Exclude	
🐼 Path	ends with	\$Mft	Exclude	
🐼 Path	ends with	\$MftMirr	Exclude	

Next, make sure that event logging is currently disabled (clear File, Capture Events), and then start up the command prompt. Enable event logging (using the File menu again, or simply press CTRL+E or click the magnifying glass icon on the toolbar) and then enter **Notepad.exe** and press Enter. On a typical Windows Vista system, you should see anywhere between 500 and 1500 events appear. Go ahead and hide the Sequence and Time Of Day columns so that we can focus our attention on the columns of interest. Your window should look similar to the one shown next.

Eile Edit Eve	nt Filter Iools Options	Help		
📽 🖬 📔 🍳	K 🗈 🖸   🗟 🕸	a 🛪   🚉 🗟 📭 🚣		
Process Na	PID Operation	Path	Result	Detail
es. cmd. exe	1968 QueryOpen	C:\Windows\System32\notepad.exe	FAST ID DISALLOWED	
cmd.exe	1968 CreateFile	C:\Windows\System32\notepad.exe	SUCCESS	Desired Access: Read Attributes, Disposition: Oper
cmd.exe	1968 QueryBasicInformationFile	C:\Windows\System32\notepad.exe	SUCCESS	CreationTime: 1/19/2008 1:46:11 AM, LastAccess
exe cmd.exe	1968 CloseFile	C:\Windows\System32\notepad.exe	SUCCESS	
cmd.exe	1968 CreateFile	C:\Windows\System32	SUCCESS	Desired Access: Read Data/List Directory. Synchro
cmd.exe	1968 QueryDirectory	C:\Windows\System32\notepad.exe	SUCCESS	Filter: notepad.exe, 1: notepad.exe
cmd.exe	1968 CloseFile	C:\Windows\System32	SUCCESS	
exe hmo	1968 QueryOpen	C:\Windows\System32	EAST IN DISALLOWED	
cmd.exe	1968 CreateFile	C:\Windows\System32	SUCCESS	Desired Access: Read Attributes, Disposition: Oper
an cmd.exe	1968 QueryBasicInformationFile	C:\Windows\System32	SUCCESS	CreationTime: 1/19/2008 5:41:13 AM, LastAccess
et cmd.exe	1968 CloseFile	C:\Windows\System32	SUCCESS	
cmd.exe	1968 CreateFile	C:\Windows\System32\notepad.exe	SUCCESS	Desired Access: Read Data/List Directory, Execute
cmd.exe	1968 RegOpenKey	HKLM\S0FTWARE\Microsoft\Windows NT\CurrentV	NAME NOT FOUND	Desired Access: Query Value, Enumerate Sub Key:
end.cxc	1968 QuerySceurityFile	C:\Windows\System32\notepad.exc	SUCCESS	Information: 0x10
cmd.exe	1968 Process Create	c:\Windows\System32\notepad.exe	SUCCESS	PID: 1092, Command line: notepad.exe
notepad.exe	1092 Process Start		SUCCESS	Parent PID: 1968
motepad.exe	1002 Thread Create		SUCCESS	Thread ID: 1412
cmd.exe	1968 QuerySecurityFile	C:\Windows\System32\notepad.exe	SUCCESS	Information: Owner, Group, DACL, SACL, 0x10
cmd.exe	1968 QueryBasicInformationFile	C:\Windows\System32\notepad.exe	SUCCESS	CreationTime: 1/19/2008 1:46:11 AM, LastAccess 🔻
4				•

Just as described in Stage 1 of the *CreateProcess* flow, one of the first things to notice is that just before the process is started and the first thread is created, Cmd.exe does a registry read at HKLM\SOFTWARE\Microsoft\Windows NT\CurrentVersion\Image File Execution Options. Because there were no image execution options associated with Notepad.exe, the process was created as is.

As with this and any other event in Process Monitor's log, you have the ability to see whether each part of the process creation flow was performed in user mode or kernel mode, and by which routines, by looking at the stack of the event. To do this, doubleclick on the RegOpenKey event mentioned and switch to the Stack tab. The following screen shows the standard stack on a 32-bit Windows Vista machine.

rame	Module	Location	Address	Path
КО	ntkmlpa.exe	CmpCallCallBacks + 0x20f	0x81e6c8d5	C:\\Windows\system32\ntkmlpa.exe
K 1	ntkmlpa.exe	CmpParseKey + 0x207	0x81e290a5	C:\Windows\system32\ntkmlpa.exe
K 2	ntkmlpa.exe	ObpLookupObjectName + 0x11e	0x81e5ae78	C:\Windows\system32\ntkrnlpa.exe
К 3	ntkmlpa.exe	ObOpenObjectByName + 0x13c	0x81e32fea	C:\Windows\system32\ntkmlpa.exe
K 4	ntkinipa.exe	CmOpenKey + 0x1b1	0x81e29(a8	C.\Winduws\system32\ntkmlpa.exe
K 5	ntkmlpa.exe	NtOpenKey + 0x16	0x81e2a067	C:\Windows\system32\ntkrnlpa.exe
К 6	ntkmlpa.exe	KiFastCallEntry + 0x12a	0x81c6ca7a	C:\Windows\system32\ntkmlpa.exe
Κ7	ntkmlpa.exe	ZwOpenKey + 0x11	0x81c6af4d	C:\Windows\system32\ntkmlpa.exe
K 8	ntkmlpa.exe	PspAllocateProcess + 0x275	0x81ddbc82	C:\Windows\system32\ntkrnlpa.exe
К. 9	ntkmlpa.exe	NtCreateUcerProcess + 0x546	0x81dde216	C:\Windows\system32\ntkmlpa.exe
K 10	ntkmlpa.exe	KiFastCallEntry + 0x12a	0x81c6ca7a	C:\Windows\system32\ntkmlpa.exe
U 11	ntdll.dll	ZwCreateUserProcess + 0xc	0x76fb9444	C:\Windows\System32\ntdll.dll
U 12	kernel32.dll	CreateProcessInternalW + 0xf85	0x766fa0ab	C:\Windows\system32\kernel32.dll
U 13	kernel32.dll	CreateProcessW + 0x2c	0x766d1c2d	C:\Windows\system32\kernel32.dll
U 14	cmd exe	ExecPgm + 0x20a	0x4a3e4568	C:\Windows\system32\cmd exe
U 15	cmd.exe	ECWork + 0x7f	0x4a3e4315	C:\Windows\system32\cmd.exe
U 16	cmd.exe	ExtCom + 0x47	0x4a3e43a8	C:\Windows\system32\cmd.exe
U 17	cmd.exe	FindFixAndRun + 0xb3	0x4a3e43ce	C:\Windows\system32\cmd.exe
U 18	cmd.exe	Dispatch + 0x14a	0x4a3e185f	C:\Windows\system32\cmd.exe
U 19	cmd.exe	main + 0x21a	0x4a3f70d4	C:\Windows\system32\cmd.exe
U 20	cmd.exe	_initterm_e + 0x163	0x4a3e985b	C:\Windows\system32\cmd.exe
U 21	kernel32.dll	BaseThreadInitThunk + 0xe	0x76714911	C:\Windows\system32\kernel32.dll
U 22	ntdil.dll	RtIUserThreadStart + 0x23	0x76(9e4b6	C.\Windows\System32\ntdll.dll
U 23	ntdll.dll	_RtlUserThreadStart + 0x1b	0x76f9e489	C:\Windows\System32\ntdll.dll
		Prope	erties S	earch Source Save

This stack shows that we have already reached the part of process creation performed in kernel mode (through *NtCreateUserProcess*) and that the helper routine *PspAllocateProcess* is responsible for this check.

Going down the list of events after the thread and process have been created, you will notice three groups of events. The first is a simple check for application compatibility flags, which will let the user-mode process creation code know if checks inside the application compatibility database are required through the shim engine.

This check is followed by multiple reads to Side-By-Side, Manifest, and MUI/Language keys, which are part of the assembly framework mentioned earlier. Finally, you may see file I/O to one or more .sdb files, which are the application compatibility databases on the system. This I/O is where additional checks are done to see if the shim engine needs to be invoked for this application. Since Notepad is a well behaved Microsoft program, it doesn't require any shims.

The following screen shows the next series of events, which happen inside the Notepad process itself. These are actions initiated by the user-mode thread startup wrapper in kernel mode, which performs the actions described earlier. The first two are the Notepad.exe and Ntdll.dll image load debug notification messages, which can only be generated now that code is running inside Notepad's process context and not the context for the command prompt.

ile Edit Even		Help		
🖻 🖬   🍳	▶ 🖸   🗢 🔺 😨	a t i exent		
Piucess Na	PID Operation	Path	Result	Detail
notepad.exe	1092 QueryNameInformationFile	C:\Windows\System32\notepad.exe	SUCCESS	Name: \Windows\System32\notepad.ex
notepad.exe	1092 Load Image	C:\Windows\System32\notepad.exe	SUCCESS	Image Base: 0x70000, Image Size: 0x28
notepad.exe	1092 Load Image	C:\Windows\System32\ntdll.dll	SUCCESS	Image Base: 0x76f60000, Image Size: 0
notepad.exe	1092 CreateFile	C:\Windows\System32	SUCCESS	Desired Access: Execute/Traverse, Syn
notepad.exe	1092 Load Image	C:\Windows\System32\kernel32.dll	SUCCESS	Image Base: 0x766d0000, Image Size: 0
notepad.exe	1092 Load Image	C:\Windows\System32\advapi32.dll	SUCCESS	Image Base: 0x76c80000, Image Size: 0
notepad.exe	1092 Load Image	C:\Windows\System32\rpcrt4.dll	SUCCESS	Image Base: 0x770a0000, Image Size: 0
notepad.exe	1092 Load Image	C:\Windows\System32\gdi32.dll	SUCCESS	Image Base: 0x76de0000, Image Size: 0
notepad.exe	1092 Load Image	C:\Windows\System32\user32.dll	SUCCESS	Image Base: 0x76ad0000, Image Size: 0
	1092 Load Image	C:\Windows\System32\msvcrt.dll	SUCCESS	Image Base: 0x76b70000, Image Size: 0
notepad.exe	1092 Load Image	C:\Windows\System32\comdlg32.dll	SUCCESS	Image Base: 0x76eb0000, Image Size: 0
	1092 Load Image	C:\Windows\System32\shlwapi.dll	SUCCESS	Image Base: 0x75b60000, Image Size: 0
	1092 RegOpenKey	HKLM\Software\Microsoft\Windows\CurrentVersion\Si.	REPARSE	Desired Access: Enumerate Sub Keys
notepad.exe	1092 RegOpenKey	HKLM\COMPONENTS\AssemblyStorageRoots	NAME NOT FOUND	Desired Access: Enumerate Sub Keys
notepad.exe	1092 QueryOpen	C:\Windows\System32\notepad.exe.Local	FAST ID DISALLOWED	
notepad.exe	1092 CreateFile	C:\Windows\System32\notepad.exe.Local	NAME NOT FOUND	Desired Access: Read Attributes, Dispo
	1092 QueryOpen	C:\Windows\winsxs\x86_microsoft.windows.common-c.		
notepad.exe	1092 CreateFile	C:\Windows\winsxs\x86_microsoft.windows.common-c.	SUCCESS	Desired Access: Read Attributes, Dispo:
notepad.exe	1092 QueryBasicInformationFile	C:\Windows\winsxs\x86_microsoft.windows.common-c.	SUCCESS	CreationTime: 1/19/2008 5:43:08 AM, L
notepad.exe	1092 CloseFile	C:\Windows\winsxs\x86_microsoft.windows.common-c	SUCCESS	
notepad.exe	1092 CreateFile	C:\Windows\winsxs\x86_microsoft.windows.common-c.	SUCCESS	Desired Access: Execute/Traverse, Syr
	1092 CreateFile	C:\Windows\winsxs\x86_microsoft.windows.common-c		Desired Access: Read Data/List Directo
	1092 RegOpenKey	HKLM\System\CurrentControlSet\Control\SafeBoot\D		Desired Access: Query Value, Set Value
	1092 RegOpenKey	HKLM\System\CurrentControlSet\Control\SafeBoot\0		Desired Access: Query Value, Set Value
notepad.exe	1092 RegOpenKey	HKLM\Software\Policies\Microsoft\Windows\Safer\C		Desired Access: Query Value
notenad eve	1092 BenDueniValue	HKI M\SDFT\u/ARF\Policies\Microsoft\\\/indows\safer	NAME NOT FOUND	Length: 80

Next, the prefetcher kicks in, looking for a prefetch database file that has already been generated for Notepad. (For more information on the prefetcher, see Chapter 9). On a system where Notepad has already been run at least once, this database will exist, and the prefetcher will begin executing the commands specified inside it. If this is the case, scrolling down you will see multiple DLLs being read and queried. Unlike typical DLL loading, which is done by the user-mode image loader by looking at the import tables or when an application manually loads a DLL, these events are being generated by the prefetcher, which is already aware of the libraries that Notepad will require. Typical image loading of the DLLs required happens next, and you will see events similar to the ones shown here.

	Tools Options Help			
28   9, 10 10	🗢 🛆 💮   🗰 🗏			
iucess Na PID Ope	ration Path		Result	Detail
notepad.exe 1092 Query		lows\System32\notepad.exe	SUCCESS	Name: \Windows\System32\notepad.
notepad.exe 1092 Load		lows\System32\notepad.exe	SUCCESS	Image Base: 0x70000, Image Size: 0x2
notepad.exe 1092 Load		lows\System32\ntdll.dll	SUCCESS	Image Base: 0x76f60000, Image Size:
notepad.exe 1092 Create		lows\System32	SUCCESS	Desired Access: Execute/Traverse, S
notepad.exe 1092 Load		lows\System32\kernel32.dll	SUCCESS	Image Base: 0x766d0000, Image Size:
notepad.exe 1092 Load		lows\System32\advapi32.dll	SUCCESS	Image Base: 0x76c80000, Image Size:
notepad.exe 1092 Load		lows\System32\rpcrt4.dll	SUCCESS	Image Base: 0x770a0000, Image Size:
notepad.exe 1092 Load		lows\System32\gdi32.dll	SUCCESS	Image Base: 0x76de0000, Image Size:
notepad.exe 1092 Load		lows\System32\user32.dll	SUCCESS	Image Base: 0x76ad0000, Image Size:
notepad.exe 1092 Load		lows\System32\msvcrt.dll	SUCCESS	Image Base: 0x76b70000, Image Size:
notepad.exe 1092 Load		lows\System32\comdlg32.dll	SUCCESS	Image Base: 0x76eb0000, Image Size:
notepad.exe 1092 Load		lows\System32\shlwapi.dll	SUCCESS	Image Base: 0x75b60000, Image Size:
notepad.exe 1092 Reg0		oftware\Microsoft\Windows\CurrentVersion\Si.		Desired Access: Enumerate Sub Keys
notepad.exe 1092 Reg0		COMPONENTS \AssemblyStorageRoots	NAME NOT FOUND	Desired Access: Enumerate Sub Keys
notepad.exe 1092 Query		lows\System32\notepad.exe.Local	FAST IO DISALLOWED	
notepad.exe 1092 Creat		lows\System32\notepad.exe.Local	NAME NOT FOUND	Desired Access: Read Attributes, Disp
notepad.exe 1092 Query		lows\winsxs\x86_microsoft.windows.common-c		
notepad.exe 1092 Create		lows\winsxs\x86_microsoft.windows.common-c		Desired Access: Read Attributes, Disp
		lows\winsxs\x86_microsoft.windows.common-c		CreationTime: 1/19/2008 5:43:08 AM,
notepad.exe 1092 Close		lows\winsxs\x86_microsoft.windows.common-c		
notepad.exe 1092 Create		lows\winsxs\x86_microsoft.windows.common-c		Desired Access: Execute/Traverse, S
notepad.exe 1092 Creat		lows/winsxs/x86_microsoft.windows.common-c		Desired Access: Read Data/List Direc
notepad.exe 1092 Req0		system\CurrentControlSet\Control\SafeBoot\0		Desired Access: Query Value, Set Val
notepad.exe 1092 RegO		System\CurrentControlSet\Control\SafeBoot\O		Desired Access: Query Value, Set Val
notepad.exe 1092 Reg0				Desired Access: Query Value
notenad eve 1092 Ben0	hueniValue HKLM\(	OFTW/ARE\Policies\Microsoft\W/indows\safer	NAME NOT FOUND	Lenath: 90

These events are now being generated from code running inside user mode, which was called once the kernel-mode wrapper function finished its work. Therefore, these are the first events coming from *LdrpInitializeProcess*, which we mentioned is the internal system wrapper function for any new process, before the start address wrapper is called. You can confirm this on your own by looking at the stack of these events; for example, the kernel32.dll image load event, which is shown in the next screen.

ent Pr	ocess Stack			
Frame	Modulo	Location	Address	Path
K 0 K 1 K 2 K 4 V 0 V 0 V 0 V 0 V 0 V 0 V 0 V 0 V 0 V 0	ntkrinba.exe ntkrinba.exe ntkrinba.exe ntkrinba.exe ntkrinba.exe ntkrinba.exe ntkli.dl ntkli.dl ntkli.dl ntkli.dl ntkli.dl ntkli.dl ntkli.dl	MiMapViewOfSection + 0x22a MmMapViewOfSection + 0x2a	0x81 e4775; 0x81 e4775; 0x81 e4755; 0x81 e39549; 0x81 e39649; 0x81 e39849; 0x81 e39844; 0x76186744; 0x76186744; 0x76187452; 0x7619624; 0x7619325; 0x7619624;	C:Windows/system32/ntkm/pa.exe C:Windows/system32/ntkm/pa.exe C:Windows/system32/ntkm/pa.exe C:Windows/system32/ntkm/pa.exe C:Windows/system32/ntkm/pa.exe C:Windows/system32/ntkm/pa.exe C:Windows/system32/ntkm/pi.exe C:Windows/system32/ntkm/pi.exe C:Windows/system32/ntkm/pi.exe C:Windows/System32/ntkm/pi.exe
		Properti	ies Sea	rch Source Save

Further events are generated by this routine and its associated helper functions until you finally reach events generated by the *WinMain* function inside Notepad, which is where code under the developer's control is now being executed. Describing in detail all the events and user-mode components that come into play during process execution would fill up this entire chapter, so exploration of any further events is left as an exercise for the reader.

# **Thread Internals**

Now that we've dissected processes, let's turn our attention to the structure of a thread. Unless explicitly stated otherwise, you can assume that anything in this section applies to both user-mode threads and kernel-mode system threads (which are described in Chapter 2).

# **Data Structures**

At the operating-system level, a Windows thread is represented by an executive thread (ETHREAD) block, which is illustrated in Figure 5-7. The ETHREAD block and the structures it points to exist in the system address space, with the exception of the thread environment block (TEB), which exists in the process address space (again, because user-mode components need to have access to it).

In addition, the Windows subsystem process (Csrss) also maintains a parallel structure for each thread created in a Windows subsystem application. Also, for threads that have called a Windows subsystem USER or GDI function, the kernel-mode portion of the Windows subsystem (Win32k.sys) maintains a per-thread data structure (called the W32THREAD structure) that the ETHREAD block points to.

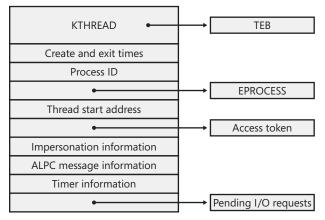


FIGURE 5-7 Structure of the executive thread block

Most of the fields illustrated in Figure 5-7 are self-explanatory. The first field is the kernel thread (KTHREAD) block. Following that are the thread identification information, the process identification information (including a pointer to the owning process so that its environment information can be accessed), security information in the form of a pointer to the access token and impersonation information, and finally, fields relating to ALPC messages and pending I/O requests. As you can see in Table 5-9, some of these key fields are covered in more detail elsewhere in this book. For more details on the internal structure of an ETHREAD block, you can use the kernel debugger *dt* command to display the format of the structure.

Field Name	Value Taken from Image Header	Additional Information	
KTHREAD	See Table 5-10.		
Thread time	Thread create and exit time information.		
Process identification	Process ID and pointer to EPROCESS block of the process that the thread belongs to.		
Start address	Address of thread start routine.		
Impersonation information	Access token and impersonation level (if the thread is impersonating a client).	Chapter 6	
ALPC information	Message ID that the thread is waiting for and address of message.	Advanced local procedure calls (ALPC) (Chapter 3)	
I/O information	List of pending I/O request packets (IRPs).	I/O system (Chapter 7)	

TABLE 5-9 Key Contents of the Executive Thread Block

Let's take a closer look at two of the key thread data structures referred to in the preceding text: the KTHREAD block and the TEB. The KTHREAD block (also called the TCB, or thread control block) contains the information that the Windows kernel needs to access to perform thread scheduling and synchronization on behalf of running threads. Its layout is illustrated in Figure 5-8.

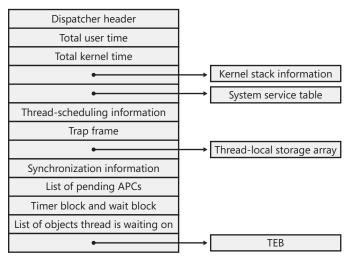


FIGURE 5-8 Structure of the kernel thread block

The key fields of the KTHREAD block are described briefly in Table 5-10.

TABLE 5-10	Key Contents of the KTHREAD Block
------------	-----------------------------------

Element	Description	Additional Reference
Dispatcher header	Because the thread is an object that can be waited on, it starts with a standard kernel dispatcher object header.	Kernel dispatcher objects (Chapter 3)
Execution time	Total user and kernel CPU time.	
Cycle time	Total CPU cycle time.	Thread scheduling
Pointer to kernel stack information	Base and upper address of the kernel stack.	Memory management (Chapter 9)
Pointer to system service table	Each thread starts out with this field ser- vice table pointing to the main system service table ( <i>KeServiceDescriptorTable</i> ). When a thread first calls a Windows GUI service, its system service table is changed to one that includes the GDI and USER services in Win32k.sys.	System service dispatching (Chapter 3)

Description	Additional Reference
Base and current priority, quantum tar- get, quantum reset, affinity mask, ideal processor, deferred processor, next pro- cessor, scheduling state, freeze count, suspend count, adjust increment and adjust reason.	Thread scheduling
The thread block contains four built-in wait blocks so that wait blocks don't have to be allocated and initialized each time the thread waits for something. (One wait block is dedicated to timers.)	Synchronization (Chapter 3)
List of objects the thread is waiting for, wait reason, IRQL at the time of wait, result of the wait, and time at which the thread entered the wait state.	Synchronization (Chapter 3)
List of mutant objects the thread owns.	Synchronization (Chapter 3)
List of pending user-mode and kernel- mode APCs, alerted flag, and flags to disable APCs.	Asynchronous procedure call (APC) interrupts (Chapter 3)
Built-in timer block (also a correspond- ing wait block).	
Built-in APC and semaphore used when suspending and resuming a thread.	Synchronization (Chapter 3)
Pointer to queue object that the thread is associated with.	Synchronization (Chapter 3)
Pointer to gate object that the thread is waiting on.	Synchronization (Chapter 3)
Thread ID, TLS and FLS information, PEB pointer, and Winsock, RPC, GDI, OpenGL, and other user-mode information.	
	<ul> <li>Base and current priority, quantum target, quantum reset, affinity mask, ideal processor, deferred processor, next processor, scheduling state, freeze count, suspend count, adjust increment and adjust reason.</li> <li>The thread block contains four built-in wait blocks so that wait blocks don't have to be allocated and initialized each time the thread waits for something. (One wait block is dedicated to timers.)</li> <li>List of objects the thread is waiting for, wait reason, IRQL at the time of wait, result of the wait, and time at which the thread entered the wait state.</li> <li>List of pending user-mode and kernelmode APCs, alerted flag, and flags to disable APCs.</li> <li>Built-in timer block (also a corresponding wait block).</li> <li>Built-in APC and semaphore used when suspending and resuming a thread.</li> <li>Pointer to queue object that the thread is waiting on.</li> <li>Thread ID, TLS and FLS information, PEB pointer, and Winsock, RPC, GDI, OpenGL, and other user-mode</li> </ul>



## **EXPERIMENT: Displaying ETHREAD and KTHREAD Structures**

The ETHREAD and KTHREAD structures can be displayed with the *dt* command in the kernel debugger. The following output shows the format of an ETHREAD on a 32-bit system:

```
lkd> dt nt!_ethread
nt! ETHREAD
  +0x000 Tcb : _KTHREAD
+0x1e0 CreateTime : _LARGE_INTEGER
+0x1e8 ExitTime : _LARGE_INTEGER
  +0x1e8 KeyedWaitChain : _LIST_ENTRY
  +0x1f0 ExitStatus : Int4B
+0x1f0 OfsChain : Ptr32
                         : Ptr32 Void
  +0x1f4 PostBlockList : _LIST_ENTRY
  +0x1f4 ForwardLinkShadow : Ptr32 Void
  +0x1f8 StartAddress : Ptr32 Void
  +0x1fc TerminationPort : Ptr32 _TERMINATION_PORT
  +0x1fc ReaperLink : Ptr32 _ETHREAD
  +0x1fc KeyedWaitValue : Ptr32 Void
  +0x1fc Win32StartParameter : Ptr32 Void
  +0x200 ActiveTimerListLock : Uint4B
  +0x204 ActiveTimerListHead : _LIST_ENTRY
  +0x20c Cid : _CLIENT_ID
   +0x214 KeyedWaitSemaphore : _KSEMAPHORE
  +0x214 AlpcWaitSemaphore : _KSEMAPHORE
  +0x228 ClientSecurity : _PS_CLIENT_SECURITY_CONTEXT
  +0x22c IrpList : _LIST_ENTRY
+0x234 TopLevelIrp : Uint4B
  +0x238 DeviceToVerify : Ptr32 _DEVICE_OBJECT
  +0x23c RateControlApc : Ptr32 _PSP_RATE_APC
  +0x240 Win32StartAddress : Ptr32 Void
  +0x244 SparePtr0 : Ptr32 Void
  +0x248 ThreadListEntry : _LIST_ENTRY
  +0x250 RundownProtect : _EX_RUNDOWN_REF
  +0x254 ThreadLock : _EX_PUSH_LOCK
  +0x258 ReadClusterSize : Uint4B
  +0x25c MmLockOrdering : Int4B
  +0x260 CrossThreadFlags : Uint4B
  +0x260 Terminated : Pos 0, 1 Bit
  +0x260 ThreadInserted : Pos 1, 1 Bit
  +0x260 HideFromDebugger : Pos 2, 1 Bit
  +0x260 ActiveImpersonationInfo : Pos 3, 1 Bit
   +0x260 SystemThread : Pos 4, 1 Bit
  +0x260 HardErrorsAreDisabled : Pos 5, 1 Bit
  +0x260 BreakOnTermination : Pos 6, 1 Bit
  +0x260 SkipCreationMsg : Pos 7, 1 Bit
  +0x260 SkipTerminationMsg : Pos 8, 1 Bit
  +0x260 CopvTokenOnOpen : Pos 9. 1 Bit
  +0x260 ThreadIoPriority : Pos 10, 3 Bits
  +0x260 ThreadPagePriority : Pos 13, 3 Bits
  +0x260 RundownFail : Pos 16, 1 Bit
  +0x264 SameThreadPassiveFlags : Uint4B
  +0x264 ActiveExWorker : Pos 0, 1 Bit
   +0x264 ExWorkerCanWaitUser : Pos 1, 1 Bit
```

```
+0x264 MemoryMaker : Pos 2, 1 Bit
+0x264 ClonedThread
                       : Pos 3, 1 Bit
+0x264 KeyedEventInUse : Pos 4, 1 Bit
+0x264 RateApcState : Pos 5, 2 Bits
+0x264 SelfTerminate : Pos 7, 1 Bit
+0x268 SameThreadApcFlags : Uint4B
+0x268 Spare
                       : Pos 0, 1 Bit
+0x268 StartAddressInvalid : Pos 1, 1 Bit
+0x268 EtwPageFaultCalloutActive : Pos 2, 1 Bit
+0x268 OwnsProcessWorkingSetExclusive : Pos 3, 1 Bit
+0x268 OwnsProcessWorkingSetShared : Pos 4, 1 Bit
+0x268 OwnsSystemWorkingSetExclusive : Pos 5, 1 Bit
+0x268 OwnsSystemWorkingSetShared : Pos 6, 1 Bit
+0x268 OwnsSessionWorkingSetExclusive : Pos 7, 1 Bit
+0x269 OwnsSessionWorkingSetShared : Pos 0, 1 Bit
+0x269 OwnsProcessAddressSpaceExclusive : Pos 1, 1 Bit
+0x269 OwnsProcessAddressSpaceShared : Pos 2, 1 Bit
+0x269 SuppressSymbolLoad : Pos 3, 1 Bit
                     : Pos 4, 1 Bit
+0x269 Prefetching
+0x269 OwnsDynamicMemoryShared : Pos 5, 1 Bit
+0x269 OwnsChangeControlAreaExclusive : Pos 6, 1 Bit
+0x269 OwnsChangeControlAreaShared : Pos 7, 1 Bit
+0x26a PriorityRegionActive : Pos 0, 4 Bits
+0x26c CacheManagerActive : UChar
+0x26d DisablePageFaultClustering : UChar
+0x26e ActiveFaultCount : UChar
+0x270 AlpcMessageId : Uint4B
+0x274 AlpcMessage
                      : Ptr32 Void
+0x274 AlpcReceiveAttributeSet : Uint4B
+0x278 AlpcWaitListEntry : _LIST_ENTRY
+0x280 CacheManagerCount : Uint4B
```

The KTHREAD can be displayed with a similar command:

```
1kd> dt nt!_kthread
nt!_KTHREAD
  +0x000 Header
                      : _DISPATCHER_HEADER
  +0x010 CycleTime
                      : Uint8B
  +0x018 HighCycleTime : Uint4B
  +0x020 QuantumTarget : Uint8B
  +0x028 InitialStack
                       : Ptr32 Void
  +0x02c StackLimit
                      : Ptr32 Void
                      : Ptr32 Void
  +0x030 KernelStack
  +0x034 ThreadLock
                      : Uint4B
                      : _KAPC_STATE
  +0x038 ApcState
  +0x038 ApcStateFill : [23] UChar
  +0x04f Priority
                 : Char
  +0x050 NextProcessor : Uint2B
  +0x052 DeferredProcessor : Uint2B
  +0x054 ApcQueueLock : Uint4B
  +0x058 ContextSwitches : Uint4B
  +0x05c State : UChar
  +0x05d NpxState
                      : UChar
                      : UChar
  +0x05e WaitIrql
  +0x05f WaitMode
                      : Char
  +0x060 WaitStatus
                      : Int4B
```



## **EXPERIMENT: Using the Kernel Debugger** *!thread* Command

The kernel debugger *!thread* command dumps a subset of the information in the thread data structures. Some key elements of the information the kernel debugger displays can't be displayed by any utility: internal structure addresses; priority details; stack information; the pending I/O request list; and, for threads in a wait state, the list of objects the thread is waiting for.

To display thread information, use either the *!process* command (which displays all the thread blocks after displaying the process block) or the *!thread* command to dump a specific thread. The output of the thread information, along with some annotations of key fields, is shown here:

Address of Address of thread ETHREAD Thread ID environment block				
THREAD 83160f0 cid: 9f.3dTeb: 7ffdc000 Win32Thread: WAIT: (WrUserRequest) UserMode Non-Alertable 808e9d60 SynchronizationEvent	e153d2c8 Thread state			
Ob Not imersonating Owning Process 81b44880 — Address of EPROCES Wait Time (seconds) 953945	jects being waited on S for owning process			
Context Switch Count 2697 UserTime 0:00:00.0289 KernelTime 0:00:04.0644	LargeStack <b>Actual thread</b> start address			
Start Address kernal32!BaseProcessStart (0x77e8f268) ————————————————————————————————————				
Kernal stack not resident. ChildEBP RetAddr Args to Child	Priority information			
F7817bb0 8008f430 00000001 00000000 00000000 ntoskrnl!KiS F7817c50 de0119ec 00000001 00000000 00000000 ntoskrnl!Kew F7817cc0 de0123f4 00000001 00000000 00000000 win32k!xxxSl	/aitForSingleObject+0x2a0			
F7817d10 de01f2f0 00000001 00000000 00000000 win32k!xxxIn F7817d80 800bab58 00000001 00000000 00000000 win32k!NtUse F7817df0 77d887d0 00000001 00000000 00000000 ntoskrn]!Kis	erGetMessage+0x58 SystemServiceEndAddress+0x4			
0012fef0 00000000 0000001 00000000 00000000 user32!GetMe Stack dump	essageW+0x30			



## **EXPERIMENT: Viewing Thread Information**

The following output is the detailed display of a process produced by using the Tlist utility in the Debugging Tools for Windows. Notice that the thread list shows the "Win32StartAddr." This is the address passed to the *CreateThread* function by the application. All the other utilities, except Process Explorer, that show the thread start address show the actual start address (a function in Ntdll.dll), not the application-specified start address.

```
C:\> tlist winword
2400 WINWORD.EXE
                      WinInt5E_Chapter06.doc [Compatibility Mode] - Microsoft Word
  CWD:
           C:\Users\Alex Ionescu\Documents\
  CmdLine: "C:\Program Files\Microsoft Office\Office12\WINWORD.EXE" /n /dde
  VirtualSize: 310656 KB PeakVirtualSize: 343552 KB
  WorkingSetSize: 91548 KB PeakWorkingSetSize:100788 KB
  NumberOfThreads: 6
  2456 Win32StartAddr:0x2f7f10cc LastErr:0x00000000 State:Waiting
  1452 Win32StartAddr:0x6882f519 LastErr:0x00000000 State:Waiting
  2464 Win32StartAddr:0x6b603850 LastErr:0x00000000 State:Waiting
  3036 Win32StartAddr:0x690dc17f LastErr:0x00000002 State:Waiting
   3932 Win32StartAddr:0x775cac65 LastErr:0x00000102 State:Waiting
   3140 Win32StartAddr:0x687d6ffd LastErr:0x000003f0 State:Waiting
 12.0.4518.1014 shp 0x2F7F0000 C:\Program Files\Microsoft Office\Office12\
    WINWORD.EXE
 6.0.6000.16386 shp 0x777D0000 C:\Windows\system32\Ntdll.dll
 6.0.6000.16386 shp 0x764C0000 C:\Windows\system32\kernel32.dll
        ξ
                 list of DLLs loaded in process
```

The TEB, illustrated in Figure 5-9, is the only data structure explained in this section that exists in the process address space (as opposed to the system space).

The TEB stores context information for the image loader and various Windows DLLs. Because these components run in user mode, they need a data structure writable from user mode. That's why this structure exists in the process address space instead of in the system space, where it would be writable only from kernel mode. You can find the address of the TEB with the kernel debugger *!thread* command.

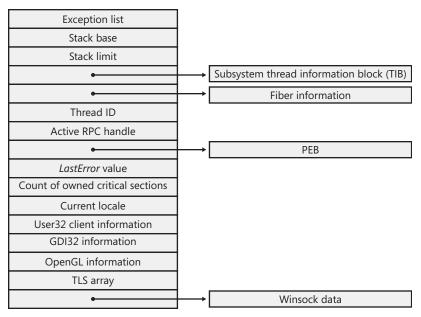


FIGURE 5-9 Fields of the thread environment block



## **EXPERIMENT: Examining the TEB**

You can dump the TEB structure with the *!teb* command in the kernel debugger. The output looks like this:

```
kd> !teb
TEB at 7ffde000
    ExceptionList:
                          019e8e44
    StackBase:
                          019f0000
    StackLimit:
                         019db000
    SubSystemTib:
                         00000000
    FiberData:
                          00001e00
    ArbitraryUserPointer: 00000000
    Self:
                          7ffde000
    EnvironmentPointer:
                         00000000
    ClientId:
                          00000bcc . 00000864
    RpcHandle:
                          0000000
    Tls Storage:
                          7ffde02c
    PEB Address:
                          7ffd9000
    LastErrorValue:
                         0
    LastStatusValue:
                         c0000139
    Count Owned Locks:
                          0
    HardErrorMode:
                          0
```

# **Kernel Variables**

As with processes, a number of Windows kernel variables control how threads run. Table 5-11 shows the kernel-mode kernel variables that relate to threads.

TABLE 5-11	Thread-Rela	ted Kernel	Variables
------------	-------------	------------	-----------

Variable	Туре	Description
<i>PspCreateThreadNotifyRoutine</i>	Array of executive callback objects	Array of callback objects describing the routines to be called on thread creation and deletion (maximum of 64)
PspCreateThreadNotifyRoutineCount	32-bit integer	Count of registered thread- notification routines

# **Performance Counters**

Most of the key information in the thread data structures is exported as performance counters, which are listed in Table 5-12. You can extract much information about the internals of a thread just by using the Reliability and Performance Monitor in Windows.

Object: Counter	Function
Process: Priority Base	Returns the current base priority of the process. This is the start- ing priority for threads created within this process.
Thread: % Privileged Time	Describes the percentage of time that the thread has run in kernel mode during a specified interval.
Thread: % Processor Time	Describes the percentage of CPU time that the thread has used during a specified interval. This count is the sum of % Privileged Time and % User Time.
Thread: % User Time	Describes the percentage of time that the thread has run in user mode during a specified interval.
Thread: Context Switches/Sec	Returns the number of context switches per second that the sys- tem is executing.
Thread: Elapsed Time	Returns the amount of CPU time (in seconds) that the thread has consumed.
Thread: ID Process	Returns the process ID of the thread's process.
Thread: ID Thread	Returns the thread's thread ID. This ID is valid only during the thread's lifetime because thread IDs are reused.
Thread: Priority Base	Returns the thread's current base priority. This number might be different from the thread's starting base priority.
Thread: Priority Current	Returns the thread's current dynamic priority.
Thread: Start Address	Returns the thread's starting virtual address ( <i>Note</i> : This address will be the same for most threads.)

TABLE 5-12 Thread-Related Performance Counters

Object: Counter	Function
Thread: Thread State	Returns a value from 0 through 7 relating to the current state of the thread.
Thread: Thread Wait Reason	Returns a value from 0 through 19 relating to the reason why the thread is in a wait state.

# **Relevant Functions**

Table 5-13 shows the Windows functions for creating and manipulating threads. This table doesn't include functions that have to do with thread scheduling and priorities—those are included in the section "Thread Scheduling" later in this chapter.

Function	Description
CreateThread	Creates a new thread
CreateRemoteThread	Creates a thread in another process
OpenThread	Opens an existing thread
ExitThread	Ends execution of a thread normally
TerminateThread	Terminates a thread
IsThreadAFiber	Returns whether the current thread is a fiber
GetExitCodeThread	Gets another thread's exit code
GetThreadTimes	Returns timing information for a thread
QueryThreadCycleTime	Returns CPU clock cycle information for a thread
GetCurrentThread	Returns a pseudo handle for the current thread
GetCurrentProcessId	Returns the thread ID of the current thread
GetThreadId	Returns the thread ID of the specified thread
Get/SetThreadContext	Returns or changes a thread's CPU registers
GetThreadSelectorEntry	Returns another thread's descriptor table entry (applies only to x86 systems)

TABLE 5-13 Windows Thread Functions

# Birth of a Thread

A thread's life cycle starts when a program creates a new thread. The request filters down to the Windows executive, where the process manager allocates space for a thread object and calls the kernel to initialize the kernel thread block. The steps in the following list are taken inside the Windows *CreateThread* function in Kernel32.dll to create a Windows thread.

1. *CreateThread* converts the Windows API parameters to native flags and builds a native structure describing object parameters (OBJECT\_ATTRIBUTES). See Chapter 3 for more information.

- 2. CreateThread builds an attribute list with two entries: client ID and TEB address. This allows CreateThread to receive those values once the thread has been created. (For more information on attribute lists, see the section "Flow of CreateProcess" earlier in this chapter.)
- **3.** *NtCreateThreadEx* is called to create the user-mode context and probe and capture the attribute list. It then calls *PspCreateThread* to create a suspended executive thread object. For a description of the steps performed by this function, see the descriptions of Stage 3 and Stage 5 in the section "Flow of *CreateProcess.*"
- **4.** *CreateThread* allocates an activation stack for the thread used by side-by-side assembly support. It then queries the activation stack to see if it requires activation, and does so if needed. The activation stack pointer is saved in the new thread's TEB.
- **5.** *CreateThread* notifies the Windows subsystem about the new thread, and the subsystem does some setup work for the new thread.
- **6.** The thread handle and the thread ID (generated during step 3) are returned to the caller.
- 7. Unless the caller created the thread with the CREATE\_SUSPENDED flag set, the thread is now resumed so that it can be scheduled for execution. When the thread starts running, it executes the steps described in the earlier section "Stage 7: Performing Process Initialization in the Context of the New Process" before calling the actual user's specified start address.

# **Examining Thread Activity**

Examining thread activity is especially important if you are trying to determine why a process that is hosting multiple services is running (such as Svchost.exe, Dllhost.exe, or Lsass.exe) or why a process is hung.

There are several tools that expose various elements of the state of Windows threads: WinDbg (in user-process attach and kernel debugging mode), the Reliability and Performance Monitor, and Process Explorer. (The tools that show thread-scheduling information are listed in the section "Thread Scheduling.")

To view the threads in a process with Process Explorer, select a process and open the process properties (double-click on the process or click on the Process, Properties menu item). Then click on the Threads tab. This tab shows a list of the threads in the process and three columns of information. For each thread it shows the percentage of CPU consumed (based on the refresh interval configured), the number of context switches to the thread, and the thread start address. You can sort by any of these three columns.

#### 382 Windows Internals, Fifth Edition

New threads that are created are highlighted in green, and threads that exit are highlighted in red. (The highlight duration can be configured with the Options, Configure Highlighting menu item.) This might be helpful to discover unnecessary thread creation occurring in a process. (In general, threads should be created at process startup, not every time a request is processed inside a process.)

As you select each thread in the list, Process Explorer displays the thread ID, start time, state, CPU time counters, number of context switches, and the base and current priority. There is a Kill button, which will terminate an individual thread, but this should be used with extreme care.

The best way to measure actual CPU activity with Process Explorer is to add the clock cycle delta column, which uses the clock cycle counter designed for thread run-time accounting (as described later in this chapter). Because many threads run for such a short amount of time that they are seldom (if ever) the currently running thread when the clock interval timer interrupt occurs, they are not charged for much of their CPU time. The total number of clock cycles represents the actual number of processor cycles that each thread in the process accrued. It is independent of the clock interval timer's resolution because the count is main-tained internally by the processor at each cycle and updated by Windows at each interrupt entry (a final accumulation is done before a context switch).

The thread start address is displayed in the form "module!function", where module is the name of the .exe or .dll. The function name relies on access to symbol files for the module. (See "Experiment: Viewing Process Details with Process Explorer" in Chapter 1.) If you are unsure what the module is, click the Module button. This opens an Explorer file properties window for the module containing the thread's start address (for example, the .exe or .dll).

<b>Note</b> For threads created by the Windows <i>CreateThread</i> function, Process Explorer displays
the function passed to CreateThread, not the actual thread start function. That is because all
Windows threads start at a common thread startup wrapper function (RtlUserThreadStart in
Ntdll.dll). If Process Explorer showed the actual start address, most threads in processes would
appear to have started at the same address, which would not be helpful in trying to understand
what code the thread was executing. However, if Process Explorer can't query the user-defined
startup address (such as in the case of a protected process), it will show the wrapper function, so
you will see all threads starting at <i>RtlUserThreadStart</i> .

However, the thread start address displayed might not be enough information to pinpoint what the thread is doing and which component within the process is responsible for the CPU consumed by the thread. This is especially true if the thread start address is a generic startup function (for example, if the function name does not indicate what the thread is actually doing). In this case, examining the thread stack might answer the question. To view the stack for a thread, double-click on the thread of interest (or select it and click the Stack button).

Process Explorer displays the thread's stack (both user and kernel, if the thread was in kernel mode).

**Note** While the user-mode debuggers (WinDbg, Ntsd, and Cdb) permit you to attach to a process and display the user stack for a thread, Process Explorer shows both the user and kernel stack in one easy click of a button. You can also examine user and kernel thread stacks using WinDbg in local kernel debugging mode.

Viewing the thread stack can also help you determine why a process is hung. As an example, on one system, Microsoft Office PowerPoint was hanging for one minute on startup. To determine why it was hung, after starting PowerPoint, Process Explorer was used to examine the thread stack of the one thread in the process. The result is shown in Figure 5-10.

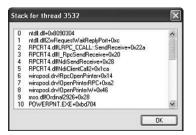


FIGURE 5-10 Hung thread stack in PowerPoint

This thread stack shows that PowerPoint (line 10) called a function in Mso.dll (the central Microsoft Office DLL), which called the *OpenPrinterW* function in Winspool.drv (a DLL used to connect to printers). Winspool.drv then dispatched to a function *OpenPrinterRPC*, which then called a function in the RPC runtime DLL, indicating it was sending the request to a remote printer. So, without having to understand the internals of PowerPoint, the module and function names displayed on the thread stack indicate that the thread was waiting to connect to a network printer. On this particular system, there was a network printer that was not responding, which explained the delay starting PowerPoint. (Microsoft Office applications connect to all configured printers at process startup.) The connection to that printer was deleted from the user's system, and the problem went away.

Finally, when looking at 32-bit applications running on 64-bit systems as a Wow64 process (see Chapter 3 for more information on Wow64), Process Explorer shows both the 32-bit and 64-bit stack for threads. Because at the time of the system call proper, the thread has been switched to a 64-bit stack and context, simply looking at the thread's 64-bit stack would reveal only half the story—the 64-bit part of the thread, with Wow64's thunking code. So, when examining Wow64 processes, be sure to take into account both the 32-bit and 64-bit stacks. An example of a Wow64 thread inside Microsoft Office Word 2007 is shown in Figure 5-11. The stack frames highlighted in the box are the 32-bit stack frames from the 32-bit stack.

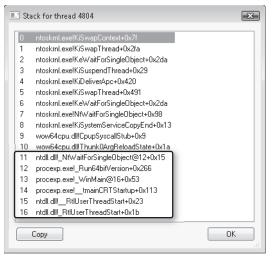


FIGURE 5-11 Example Wow64 stack

# Limitations on Protected Process Threads

As we discussed in the process internals section, protected processes have several limitations in terms of which access rights will be granted, even to the users with the highest privileges on the system. These limitations also apply to threads inside such a process. This ensures that the actual code running inside the protected process cannot be hijacked or otherwise affected through standard Windows functions, which require the access rights in Table 5-14.

Object: Access Mask	Function
Thread: THREAD_ALL_ACCESS	Disables full access to a thread inside a protected process.
Thread: THREAD_DIRECT_IMPERSONATION	Disables impersonating a thread inside a protected process.
Thread: THREAD_GET_CONTEXT, THREAD_ SET_CONTEXT	Disables accessing and/or modifying the CPU context (registers and stack) of a thread inside a protected process.
Thread: THREAD_QUERY_INFORMATION	Disables querying all information on a thread inside a protected process. However, a new access right was added, THREAD_QUERY_LIMITED_INFORMATION, that grants limited access to information on the thread.

TABLE 5-14 Thread Access Rights Denied for Threads Inside a Protected Process

Object: Access Mask	Function
Thread: THREAD_SET_INFORMATION	Disables setting all information on a thread inside a protected process. However, a new access right was added, THREAD_SET_LIMITED_INFORMATION, that grants limited access to modifying information on the thread.
Thread: THREAD_SET_THREAD_TOKEN	Disables setting an impersonation token for a thread inside a protected process.
Thread: THREAD_TERMINATE	Disables terminating a thread inside a protected process. Note that terminating all threads atomically through process termination is allowed.



#### **EXPERIMENT: Viewing Protected Process Thread Information**

In the previous section, we took a look at how Process Explorer can be helpful in examining thread activity to determine the cause of potential system or application issues. This time, we'll use Process Explorer to look at a protected process and see how the different access rights being denied affect its ability and usefulness on such a process.

Find the Audiodg.exe service inside the process list. This is a process responsible for much of the core work behind the user-mode audio stack in Windows Vista, and it requires protection to ensure that high-definition decrypted audio content does not leak out to untrusted sources. Bring up the process properties view and take a look at the Image tab. Notice how the numbers for WS Private, WS Shareable, and WS Shared are 0, although the total Working Set is still displayed. This is an example of the THREAD\_QUERY\_INFORMATION versus THREAD\_QUERY\_LIMITED\_INFORMATION rights.

More importantly, take a look at the Threads tab. As you can see here, Process Explorer is unable to show the Win32 thread start address and instead displays the standard thread start wrapper inside Ntdll.dll. If you try clicking on the Stack button, you'll get an error, because Process Explorer needs to read the virtual memory inside the protected process, which it can't do.

TCP/IP Security			Environment	Strings
Image	Performance	-	Performance Graph	Threads
Count: 6				
TID CP	U CSwitch De	lta Sta	rt Address	
776			.dll!RtlUserThreadStart	
1140			.dll!RtlUserThreadStart	
1364 1948			.dll!RtlUserThreadStart .dll!RtlUserThreadStart	
1508			.dll!RtlUserThreadStart	
1748			dll!RtlUserThreadStart	
Thread ID:	n/a		<u>S</u> tack	Module
Start Time:	n/a			
itart Time: itate:	n/a n/a		Base Priority:	n/a
Start Time: State: Cernel Time:	n/a n/a n/a		Base Priority: Dynamic Priority:	n/a n/a
itart Time: itate: iernel Time: Jser Time:	n/a n/a n/a		Base Priority: Dynamic Priority: I/O Priority:	n/a n/a n/a
itart Time: itate: iernel Time: Jser Time:	n/a n/a n/a		Base Priority: Dynamic Priority:	n/a n/a
itart Time: itate: iernel Time:	n/a n/a n/a		Base Priority: Dynamic Priority: I/O Priority:	n/a n/a n/a

Finally, note that although the Base and Dynamic priorities are shown, the I/O and Memory priorities are not, another example of the limited versus full query information access right. As you try to kill a thread inside Audiodg.exe, notice yet another access denied error: recall the lack of THREAD\_TERMINATE access shown earlier in Table 5-14.

# **Worker Factories (Thread Pools)**

Worker factories refer to the internal mechanism used to implement user-mode thread pools. Prior to Windows Vista, the thread pool routines were completely implemented in user mode inside the Ntdll.dll library, and the Windows API provided various routines to call into the relevant routines, which provided waitable timers, wait callbacks, and automatic thread creation and deletion depending on the amount of work being done.

C	t	÷	÷	t	ſ
L	=	_		=	L
L	Ξ	-	-		н
L	=	_	=	-	н

**Note** Information on the new thread pool API is available on MSDN at *http://msdn2.micro-soft.com/en-us/library/ms686760.aspx*. It includes information on the APIs introduced and the APIs retired, as well as important differences in certain details of the way the two APIs are implemented.

In Windows Vista, the thread pool implementation in user mode was completely re-architected, and part of the management functionality has been moved to kernel mode in order to improve efficiency and performance and minimize complexity. The original thread pool implementation required the user-mode code inside Ntdll.dll to remain aware of how many threads were currently active as worker threads, and to enlarge this number in periods of high demand.

Because querying the information necessary to make this decision, as well as the work to create the threads, took place in user mode, several system calls were required that could have been avoided if these operations were performed in kernel mode. Moving this code into kernel mode means fewer transitions between user and kernel mode, and it allows Ntdll. dll to manage the thread pool itself and not the system mechanisms behind it. It also provides other benefits, such as the ability to remotely create a thread pool in a process other than the calling process (although possible in user mode, it would be very complex given the necessity of using APIs to access the remote process's address space).

The functionality in Windows Vista is introduced by a new object manager type called *TpWorkerFactory*, as well as four new native system calls for managing the factory and its workers—*NtCreateWorkerFactory*, *NtWorkerFactoryWorkerReady*, *NtReleaseWorker-FactoryWorker*, *NtShutdownWorkerFactory*—two new query/set native calls (*NtQuery-InformationWorkerFactory* and *NtSetInformationWorkerFactory*), and a new wait call, *NtWaitForWorkViaWorkerFactory*.

Just like other native system calls, these calls provide user mode with a handle to the *TpWorkerFactory* object, which contains information such as the name and object attributes, the desired access mask, and a security descriptor. Unlike other system calls wrapped by the Windows API, however, thread pool management is handled by Ntdll.dll's native code, which means that developers work with an opaque descriptor (a TP\_WORK pointer) owned by Ntdll.dll, in which the actual handle is stored.

As its name suggests, the worker factory implementation is responsible for allocating worker threads (and calling the given user-mode worker thread entry point), maintaining a minimum and maximum thread count (allowing for either permanent worker pools or totally dynamic pools), as well as other accounting information. This enables operations such as shutting down the thread pool to be performed with a single call to the kernel, because the kernel has been the only component responsible for thread creation and termination.

Because the kernel dynamically creates new threads as requested, this also increases the scalability of applications using the new thread pool implementation. Developers have always been able to take advantage of as many threads as possible (based on the number of processors on the system) through the old implementation, but through support for dynamic processors in Windows Vista (see the section on this topic later in this chapter), it's now possible for applications using thread pools to automatically take advantage of new processors added at run time.

#### 388 Windows Internals, Fifth Edition

It's important to note that the new worker factory support is merely a wrapper to manage mundane tasks that would otherwise have to be performed in user mode (at a loss of performance). Many of the improvements in the new thread pool code are the result of changes in the Ntdll.dll side of this architecture. Also, it is not the worker factory code that provides the scalability, wait internals, and efficiency of work processing. Instead, it is a much older component of Windows that we have already discussed—I/O completion ports, or more correctly, kernel queues (KQUEUE; see Chapter 7 for more information).

In fact, when creating a worker factory, an I/O completion port must have already been created by user mode, and the handle needs to be passed on. It is through this I/O completion port that the user-mode implementation will queue work and also wait for work—but by calling the worker factory system calls instead of the I/O completion port APIs. Internally, however, the "release" worker factory call (which queues work) is a wrapper around *IoSetIoCompletion*, which increases pending work, while the "wait" call is a wrapper around *IoRemoveIoCompletion*. Both these routines call into the kernel queue implementation.

Therefore, the job of the worker factory code is to manage either a persistent, static, or dynamic thread pool; wrap the I/O completion port model into interfaces that try to prevent stalled worker queues by automatically creating dynamic threads; and to simplify global cleanup and termination operations during a factory shutdown request (as well as to easily block new requests against the factory in such a scenario).

Unfortunately, the data structures used by the worker factory implementation are not in the public symbols, but it is still possible to look at some worker pools, as we'll show in the next experiment.

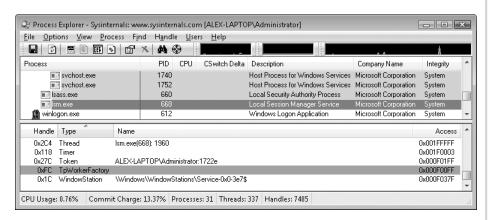


#### **EXPERIMENT: Looking at Thread Pools**

Because of the more efficient and simpler thread pool implementation in Windows Vista, many core system components and applications were updated to make use of it. One of the ways to identify which processes are using a worker factory is to look at the handle list in Process Explorer. Follow these steps to look at some details behind them:

- 1. Run Process Explorer and select Show Unnamed Handles And Mappings from the View menu. Unfortunately, worker factories aren't named by Ntdll.dll, so you need to take this step in order to see the handles.
- 2. Select Lsm.exe from the list of processes, and look at the handle table. Make sure that the lower pane is shown (View, Show Lower Pane) and is displaying handle table mode (View, Lower Pane View, Handles).
- **3.** Right-click on the lower pane columns, and then click on Select Columns. Make sure that the Type column is selected to be shown.

**4.** Now scroll down the handles, looking at the Type column, until you find a handle of type *TpWorkerFactory*. You should see something like this:



Notice how the *TpWorkerFactory* handle is immediately preceded by an *IoCompletion* handle. As was described previously, this occurs because before creating a worker factory, a handle to an I/O completion port on which work will be sent must be created.

**5.** Now double-click Lsm.exe in the list of processes, and go to the Threads tab. You should see something similar to the image here:

TCP/IP	Security	Er	nvironment	Strings
Image Pe	erformance	Perfo	rmance Graph	Threads
Count: 9				
TID CPU	Cycles Delta	Start Addre	88	
672		lsm.exe!mair	CRTStartup	
912		ntdll.dll!Tpp\	VorkerThread	
916			VorkerThread	
920			VaiterpThread	
924			VorkerThread	
928			VorkerThread	
932			VorkerThread	
960 1760			VorkerThread ThreadStartRoutir	
		in on some	Threads tail routin	
Thread ID:	912		Stack	
		1 9/19/2008	Stack	
Start Time:		1 9/19/2008	Stack	
Start Time: State:	9:12:35 PM	1 9/19/2008 Receive	<u>S</u> tack	Module
Start Time: State: Kernel Time:	9:12:35 PM Wait:WrLpc	1 9/19/2008 Receive 0	<u>Stack</u> Base Priority:	<u>M</u> odule
Start Time: State: Kernel Time: User Time:	9:12:35 PM Wait:WrLpc 0:00:00.00	1 9/19/2008 Receive 0 0	<u>Stack</u> Base Priority: Dynamic Priority:	Module 8 9
Thread ID: Start Time: State: Kernel Time: User Time: Context Switches: Cycles:	9:12:35 PM Wait:WrLpc 0:00:00.00 0:00:00.00	1 9/19/2008 Receive 0 0	Stack Base Priority: Dynamic Priority: I/O Priority:	Module 8 9 Normal
Start Time: State: Kernel Time: User Time: Context Switches:	9:12:35 PM Wait:WrLpo 0:00:00.00 0:00:00.00 123 7,170,855	1 9/19/2008 Receive 0 0	Stack Base Priority: Dynamic Priority: I/O Priority:	Module 8 9 Normal

On this system (with two processors), the worker factory has created six worker threads at the request of Lsm.exe (processes can define a minimum and maximum number of threads) and based on its usage and the count of processors on the machine. These threads are identified as *TppWorkerThread*, which is Ntdll.dll's worker entry point when calling the worker factory system calls.

**6.** Ntdll.dll is responsible for its own internal accounting inside the worker thread wrapper (*TppWorkerThread*) before calling the worker callback that the application has registered. By looking at the Wait reason in the State information for each thread, you can get a rough idea of what each worker thread may be doing. Double-click on one of the threads inside an LPC wait to look at its stack. Here's an example:



This specific worker thread is being used by Lsm.exe for LPC communication. Because the local session manager needs to communicate with other components such as Smss and Csrss through LPC, it makes sense that it would want a number of its threads to be busy replying and waiting for LPC messages (the more threads doing this, the less stalling on the LPC pipeline).

If you look at other worker threads, you'll see some are waiting for objects such as events. A process can have multiple thread pools, and each thread pool can have a variety of threads doing completely unrelated tasks. It's up to the developer to assign work and to call the thread pool APIs to register this work through Ntdll.dll.

# **Thread Scheduling**

This section describes the Windows scheduling policies and algorithms. The first subsection provides a condensed description of how scheduling works on Windows and a definition of key terms. Then Windows priority levels are described from both the Windows API and the Windows kernel points of view. After a review of the relevant Windows functions and Windows utilities and tools that relate to scheduling, the detailed data structures and algorithms that make up the Windows scheduling system are presented, with uniprocessor systems examined first and then multiprocessor systems.

# **Overview of Windows Scheduling**

Windows implements a priority-driven, preemptive scheduling system—the highest-priority runnable (*ready*) thread always runs, with the caveat that the thread chosen to run might be limited by the processors on which the thread is allowed to run, a phenomenon called *processor affinity*. By default, threads can run on any available processor, but you can alter processor affinity by using one of the Windows scheduling functions listed in Table 5-15 (shown later in the chapter) or by setting an affinity mask in the image header.



#### **EXPERIMENT: Viewing Ready Threads**

You can view the list of ready threads with the kernel debugger *!ready* command. This command displays the thread or list of threads that are ready to run at each priority level. In the following example, generated on a 32-bit machine with a dual-core processor, five threads are ready to run at priority 8 on the first processor, and three threads at priority 10, two threads at priority 9, and six threads at priority 8 are ready to run on the second processor. Determining which of these threads get to run on their respective processor is a complex result at the end of several algorithms that the scheduler uses. We will cover this topic later in this section.

```
kd> !ready
Processor 0: Ready Threads at priority 8
THREAD 857d9030 Cid 0ec8.0e30 Teb: 7ffdd000 Win32Thread: 0000000 READY
THREAD 855c8300 Cid 0ec8.0eb0 Teb: 7ff9c000 Win32Thread: 0000000 READY
THREAD 8576c030 Cid 0ec8.0c9c Teb: 7ffa8000 Win32Thread: 0000000 READY
THREAD 85a8a7f0 Cid 0ec8.0d3c Teb: 7ff97000 Win32Thread: 0000000 READY
THREAD 87d34488 Cid 0c48.04a0 Teb: 7ffde000 Win32Thread: 0000000 READY
THREAD 87d34488 Cid 0c48.04a0 Teb: 7ffde000 Win32Thread: 0000000 READY
THREAD 857c0030 Cid 04c8.0378 Teb: 7ffdf000 Win32Thread: fef7f8c0 READY
THREAD 85fcc8e8 Cid 0e84.0a70 Teb: 7ffdf000 Win32Thread: fef7f8c0 READY
THREAD 85cc1c68 Cid 0e84.0aca Teb: 7ffde000 Win32Thread: f98fb4c0 READY
THREAD 85c41c68 Cid 0e84.00ac Teb: 7ffde000 Win32Thread: ff460668 READY
Processor 1: Ready Threads at priority 9
THREAD 87fc86f0 Cid 0ec8.04c0 Teb: 7ffd3000 Win32Thread: 0000000 READY
THREAD 88696700 Cid 0ec8.0ce8 Teb: 7ffa000 Win32Thread: 0000000 READY
THREAD 88696700 Cid 0ec8.0ce8 Teb: 7ffa000 Win32Thread: 0000000 READY
```

```
        Processor 1: Ready Threads at priority 8

        THREAD 856e5520
        Cid 0ec8.0228
        Teb: 7ff98000 Win32Thread: 0000000 READY

        THREAD 85609d78
        Cid 0ec8.09b0
        Teb: 7ff9000 Win32Thread: 0000000 READY

        THREAD 85fdeb78
        Cid 0ec8.0218
        Teb: 7ff72000 Win32Thread: 0000000 READY

        THREAD 86086278
        Cid 0ec8.0c28
        Teb: 7ff8d000 Win32Thread: 0000000 READY

        THREAD 86086278
        Cid 0ec8.0c28
        Teb: 7ff8d000 Win32Thread: 0000000 READY

        THREAD 8816f7f0
        Cid 0ec8.0b60
        Teb: 7ff5000 Win32Thread: 0000000 READY

        THREAD 87710d78
        Cid 0004.01b4
        Teb: 0000000 Win32Thread: 0000000 READY
```

When a thread is selected to run, it runs for an amount of time called a *quantum*. A quantum is the length of time a thread is allowed to run before another thread at the same priority level (or higher, which can occur on a multiprocessor system) is given a turn to run. Quantum values can vary from system to system and process to process for any of three reasons: system configuration settings (long or short quantums), foreground/background status of the process, or use of the job object to alter the quantum. (Quantums are described in more detail in the "Quantum" section later in the chapter.) A thread might not get to complete its quantum, however. Because Windows implements a preemptive scheduler, if another thread with a higher priority becomes ready to run, the currently running thread might be preempted before finishing its time slice. In fact, a thread can be selected to run next and be preempted before even beginning its quantum!

The Windows scheduling code is implemented in the kernel. There's no single "scheduler" module or routine, however—the code is spread throughout the kernel in which scheduling-related events occur. The routines that perform these duties are collectively called the kernel's *dispatcher*. The following events might require thread dispatching:

- A thread becomes ready to execute—for example, a thread has been newly created or has just been released from the wait state.
- A thread leaves the running state because its time quantum ends, it terminates, it yields execution, or it enters a wait state.
- A thread's priority changes, either because of a system service call or because Windows itself changes the priority value.
- A thread's processor affinity changes so that it will no longer run on the processor on which it was running.

At each of these junctions, Windows must determine which thread should run next. When Windows selects a new thread to run, it performs a *context switch* to it. A context switch is the procedure of saving the volatile machine state associated with a running thread, loading another thread's volatile state, and starting the new thread's execution.

As already noted, Windows schedules at the thread granularity. This approach makes sense when you consider that processes don't run but only provide resources and a context in

which their threads run. Because scheduling decisions are made strictly on a thread basis, no consideration is given to what process the thread belongs to. For example, if process *A* has 10 runnable threads, process *B* has 2 runnable threads, and all 12 threads are at the same priority, each thread would theoretically receive one-twelfth of the CPU time—Windows wouldn't give 50 percent of the CPU to process *A* and 50 percent to process *B*.

# **Priority Levels**

To understand the thread-scheduling algorithms, you must first understand the priority levels that Windows uses. As illustrated in Figure 5-12, internally Windows uses 32 priority levels, ranging from 0 through 31. These values divide up as follows:

- Sixteen real-time levels (16 through 31)
- Fifteen variable levels (1 through 15)
- One system level (0), reserved for the zero page thread

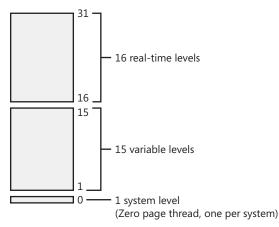


FIGURE 5-12 Thread priority levels

Thread priority levels are assigned from two different perspectives: those of the Windows API and those of the Windows kernel. The Windows API first organizes processes by the priority class to which they are assigned at creation (Real-time, High, Above Normal, Normal, Below Normal, and Idle) and then by the relative priority of the individual threads within those processes (Time-critical, Highest, Above-normal, Normal, Below-normal, Lowest, and Idle).

In the Windows API, each thread has a base priority that is a function of its process priority class and its relative thread priority. The mapping from Windows priority to internal Windows numeric priority is shown in Figure 5-13.

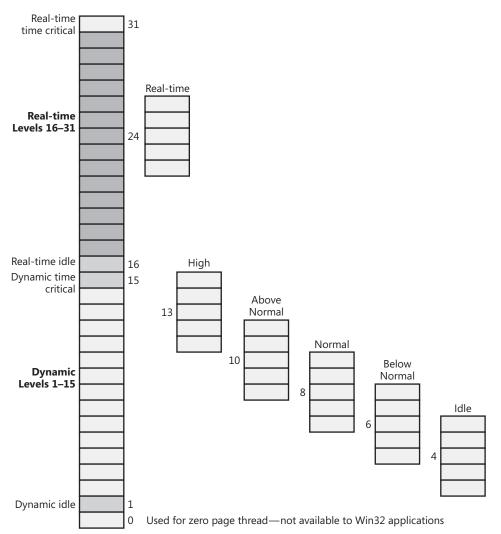


FIGURE 5-13 Mapping of Windows kernel priorities to the Windows API

Whereas a process has only a single base priority value, each thread has two priority values: current and base. Scheduling decisions are made based on the current priority. As explained in the following section on priority boosting, the system under certain circumstances increases the priority of threads in the dynamic range (1 through 15) for brief periods. Windows never adjusts the priority of threads in the real-time range (16 through 31), so they always have the same base and current priority.

A thread's initial base priority is inherited from the process base priority. A process, by default, inherits its base priority from the process that created it. This behavior can be overridden on the *CreateProcess* function or by using the command-line *start* command. A process priority can also be changed after being created by using the *SetPriorityClass* function or various tools that expose that function, such as Task Manager and Process Explorer (by right-clicking on the process and choosing a new priority class). For example, you can lower the priority of a CPU-intensive process so that it does not interfere with normal system activities. Changing the priority of a process changes the thread priorities up or down, but their relative settings remain the same. It usually doesn't make sense, however, to change individual thread priorities within a process, because unless you wrote the program or have the source code, you don't really know what the individual threads are doing, and changing their relative importance might cause the program not to behave in the intended fashion.

Normally, the process base priority (and therefore the starting thread base priority) will default to the value at the middle of each process priority range (24, 13, 10, 8, 6, or 4). However, some Windows system processes (such as the Session Manager, service controller, and local security authentication server) have a base process priority slightly higher than the default for the Normal class (8). This higher default value ensures that the threads in these processes will all start at a higher priority than the default value of 8. These system processes use an internal system call (*NtSetInformationProcess*) to set their process base priority to a numeric value other than the normal default starting base priority.

# Windows Scheduling APIs

The Windows API functions that relate to thread scheduling are listed in Table 5-15. (For more information, see the Windows API reference documentation.)

-	
API	Function
Suspend/ResumeThread	Suspends or resumes a paused thread from execution.
Get/SetPriorityClass	Returns or sets a process's priority class (base priority).
Get/SetThreadPriority	Returns or sets a thread's priority (relative to its process base priority).
Get/SetProcessAffinityMask	Returns or sets a process's affinity mask.
SetThreadAffinityMask	Sets a thread's affinity mask (must be a subset of the process's affinity mask) for a particular set of processors, restricting it to running on those processors.
SetInformationJobObject	Sets attributes for a job; some of the attributes affect schedul- ing, such as affinity and priority. (See the "Job Objects" section later in the chapter for a description of the job object.)
GetLogicalProcessorInformation	Returns details about processor hardware configuration (for hyperthreaded and NUMA systems).
Get/SetThreadPriorityBoost	Returns or sets the ability for Windows to boost the priority of a thread temporarily. (This ability applies only to threads in the dynamic range.)
SetThreadIdealProcessor	Establishes a preferred processor for a particular thread, but doesn't restrict the thread to that processor.

TABLE 5-15 Scheduling-Related APIs and Their Functions

API	Function
Get/SetProcessPriorityBoost	Returns or sets the default priority boost control state of the current process. (This function is used to set the thread priority boost control state when a thread is created.)
WaitForSingle/MultipleObject(s)	Puts the current thread into a wait state until the specified object(s) is/are satisfied, or until the specified time interval (fig- ured in milliseconds [msec]) expires, if given.
SwitchToThread	Yields execution to another thread (at priority 1 or higher) that is ready to run on the current processor.
Sleep	Puts the current thread into a wait state for a specified time in- terval (figured in milliseconds [msec]). A zero value relinquishes the rest of the thread's quantum.
SleepEx	Causes the current thread to go into a wait state until either an I/O completion callback is completed, an APC is queued to the thread, or the specified time interval ends.

# **Relevant Tools**

You can change (and view) the base process priority with Task Manager and Process Explorer. You can kill individual threads in a process with Process Explorer (which should be done, of course, with extreme care).

You can view individual thread priorities with the Reliability and Performance Monitor, Process Explorer, or WinDbg. While it might be useful to increase or lower the priority of a process, it typically does not make sense to adjust individual thread priorities within a process because only a person who thoroughly understands the program (in other words, typically only the developer himself) would understand the relative importance of the threads within the process.

The only way to specify a starting priority class for a process is with the *start* command in the Windows command prompt. If you want to have a program start every time with a specific priority, you can define a shortcut to use the *start* command by beginning the command with **cmd /c**. This runs the command prompt, executes the command on the command line, and terminates the command prompt. For example, to run Notepad in the low-process priority, the shortcut would be **cmd /c start /low Notepad.exe**.



# **EXPERIMENT: Examining and Specifying Process and Thread Priorities**

Try the following experiment:

- **1.** From an elevated command prompt, type **start /realtime notepad**. Notepad should open.
- **2.** Run Process Explorer and select Notepad.exe from the list of processes. Doubleclick on Notepad.exe to show the process properties window, and then click on the Threads tab, as shown here. Notice that the dynamic priority of the thread in Notepad is 24. This matches the real-time value shown in this image:

TCP/IP		Security	E	Invironment	Strings
Image	F	Performance	Perf	ormance Graph	Thread
Count: 1					
TID C	ΡŪ	Cycles Delta	Start Addr	226	
2016			notepad.ex	e!WinMainCRTSta	rtup'
		2016		Stark	Module
		2016 4:08:03 PM	11/15/20	<u>S</u> tack	Module
Start Time:		4:08:03 PM		08	Module 24
Start Time: State:		4:08:03 PM	rRequest		24
5tart Time: 5tate: Kernel Time:		4:08:03 PM Wait:WrUse	rRequest I	08 Base Priority:	24
Start Time: State: Kernel Time: Jser Time:	ches:	4:08:03 PM Wait:WrUse 0:00:00.03: 0:00:00.01	rRequest I	08 Base Priority: Dynamic Priority:	24 24 24
Thread ID: 5tart Time: 5tate: Kernel Time: Jser Time: Context Switi Cycles:	ches:	4:08:03 PM Wait:WrUse 0:00:00.03: 0:00:00.01	rRequest I	08 Base Priority: Dynamic Priority: I/O Priority:	24 24 Normal

**3.** Task Manager can show you similar information. Press Ctrl+Shift+Esc to start Task Manager, and go to the Processes tab. Right-click on the Notepad.exe process, and select the Set Priority option. You can see that Notepad's process priority class is Realtime, as shown in the following dialog box.

Applications Processes	Services Performance Net	vorking Users	
Image Name	PID CPU Memory I	escription	<u> </u>
audidg.exe cmd.exe crss.exe crss.exe crss.exe dwm.exe explorer.exe GoogleUpdet.exe logontip.exe tesss.exe lsm.exe mopart.exe procept.exe Procept.exe Procept.exe Procent.exe scrbost.exe svchost.exe s	1968         00         612 K           492         00         1,080 K           514         00         1,052 K           1530         00         1,052 K           1536         00         52,92 K           1240         00         8,75 K           1852         00         1,60 K           1852         00         1,60 K           660         00         3,24 K           668         00         1,408 K           1440         00         8,180 K	Vindows Audio Device Graph Isolation Vindows Comman Processor lient: Server Runtime Process Bert Server Runtime Process Bert Server Runtime Process Bestow Window Monager Vindows Explorer social Security Authority Process acid Security Authority Process acid Security Authority Process Bestor Manager Service arit Cepped Sinternals Process Explorer secess Monitor Process for Windows Services at Process for Windows Services at Process for Windows Services Abrosses for Windows Services Process for Windows Services Process for Windows Services Process for Windows Services Process for Windows Services Abrosses for Windows Services Process for Windows Services Abross for Windows Services Process for Windows Ser	
System Idle Processes fro	- I	Below Normal dle	-
E Sum blocesses In	an de dooro	B Proce	less

#### Windows System Resource Manager

Windows Server 2008 Enterprise Edition and Windows Server 2008 Datacenter Edition include an optionally installable component called Windows System Resource Manager (WSRM). It permits the administrator to configure policies that specify CPU utilization, affinity settings, and memory limits (both physical and virtual) for processes. In addition, WSRM can generate resource utilization reports that can be used for accounting and verification of service-level agreements with users.

Policies can be applied for specific applications (by matching the name of the image with or without specific command-line arguments), users, or groups. The policies can be scheduled to take effect at certain periods or can be enabled all the time.

After you have set a resource-allocation policy to manage specific processes, the WSRM service monitors CPU consumption of managed processes and adjusts process base priorities when those processes do not meet their target CPU allocations.

The physical memory limitation uses the function *SetProcessWorkingSetSizeEx* to set a hard-working set maximum. The virtual memory limit is implemented by the service checking the private virtual memory consumed by the processes. (See Chapter 9 for an explanation of these memory limits.) If this limit is exceeded, WSRM can be configured to either kill the processes or write an entry to the Event Log. This behavior could be used to detect a process with a memory leak before it consumes all the available committed virtual memory on the system. Note that WSRM memory limits do not apply to Address Windowing Extensions (AWE) memory, large page memory, or kernel memory (nonpaged or paged pool).

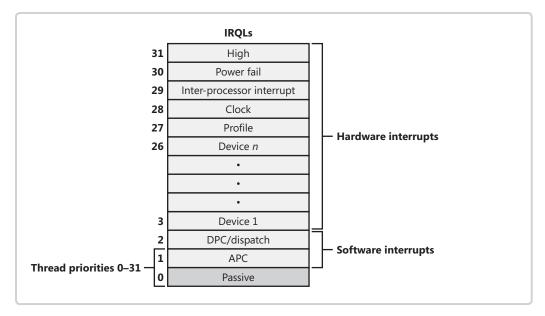
## **Real-Time Priorities**

You can raise or lower thread priorities within the dynamic range in any application; however, you must have the *increase scheduling priority* privilege to enter the real-time range. Be aware that many important Windows kernel-mode system threads run in the real-time priority range, so if threads spend excessive time running in this range, they might block critical system functions (such as in the memory manager, cache manager, or other device drivers).

**Note** As illustrated in the following figure showing the x86 interrupt request levels (IRQLs), although Windows has a set of priorities called *real-time*, they are not real-time in the common definition of the term. This is because Windows doesn't provide true real-time operating system facilities, such as guaranteed interrupt latency or a way for threads to obtain a guaranteed execution time. For more information, see the sidebar "Windows and Real-Time Processing" in Chapter 3 as well as the MSDN Library article "Real-Time Systems and Microsoft Windows NT."

#### **Interrupt Levels vs. Priority Levels**

As illustrated in the following figure of the interrupt request levels (IRQLs) for a 32-bit system, threads normally run at IRQL 0 or 1. (For a description of how Windows uses interrupt levels, see Chapter 3.) User-mode code always runs at IRQL 0. Because of this, no user-mode thread, regardless of its priority, blocks hardware interrupts (although high-priority real-time threads can block the execution of important system threads). Only kernel-mode APCs execute at IRQL 1 because they interrupt the execution of a thread. (For more information on APCs, see Chapter 3.) Threads running in kernel mode can raise IRQL to higher levels, though—for example, while executing a system call that involves thread dispatching.



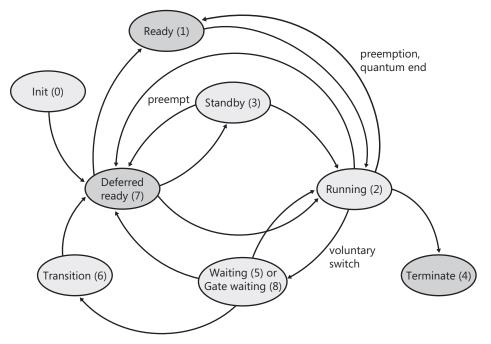
# **Thread States**

Before you can comprehend the thread-scheduling algorithms, you need to understand the various execution states that a thread can be in. Figure 5-14 illustrates the state transitions for threads. (The numeric values shown represent the value of the thread state performance counter.) More details on what happens at each transition are included later in this section.

The thread states are as follows:

- Ready A thread in the ready state is waiting to execute. When looking for a thread to execute, the dispatcher considers only the pool of threads in the ready state.
- Deferred ready This state is used for threads that have been selected to run on a specific processor but have not yet been scheduled. This state exists so that the kernel can minimize the amount of time the systemwide lock on the scheduling database is held.
- Standby A thread in the standby state has been selected to run next on a particular processor. When the correct conditions exist, the dispatcher performs a context switch to this thread. Only one thread can be in the standby state for each processor on the system. Note that a thread can be preempted out of the standby state before it ever executes (if, for example, a higher priority thread becomes runnable before the standby thread begins execution).
- Running Once the dispatcher performs a context switch to a thread, the thread enters the running state and executes. The thread's execution continues until its quantum ends (and another thread at the same priority is ready to run), it is preempted by a higher priority thread, it terminates, it yields execution, or it voluntarily enters the wait state.

- Waiting A thread can enter the wait state in several ways: a thread can voluntarily wait for an object to synchronize its execution, the operating system can wait on the thread's behalf (such as to resolve a paging I/O), or an environment subsystem can direct the thread to suspend itself. When the thread's wait ends, depending on the priority, the thread either begins running immediately or is moved back to the ready state.
- Gate Waiting When a thread does a wait on a gate dispatcher object (see Chapter 3 for more information on gates), it enters the gate waiting state instead of the waiting state. This difference is important when breaking a thread's wait as the result of an APC. Because gates don't use the dispatcher lock, but a per-object lock, the kernel needs to perform some unique locking operations when breaking the wait of a thread waiting on a gate and a way to differentiate this from a normal wait.
- Transition A thread enters the transition state if it is ready for execution but its kernel stack is paged out of memory. Once its kernel stack is brought back into memory, the thread enters the ready state.
- Terminated When a thread finishes executing, it enters the terminated state. Once the thread is terminated, the executive thread block (the data structure in nonpaged pool that describes the thread) might or might not be deallocated. (The object manager sets policy regarding when to delete the object.)



Initialized This state is used internally while a thread is being created.

FIGURE 5-14 Thread states and transitions



## **EXPERIMENT: Thread-Scheduling State Changes**

You can watch thread-scheduling state changes with the Performance tool in Windows. This utility can be useful when you're debugging a multithreaded application and you're unsure about the state of the threads running in the process. To watch threadscheduling state changes by using the Performance tool, follow these steps:

- 1. Run Notepad (Notepad.exe).
- **2.** Start the Performance tool by selecting Programs from the Start menu and then selecting Reliability and Performance Monitor from the Administrative Tools menu. Click on the Performance Monitor entry under Monitoring Tools.
- 3. Select chart view if you're in some other view.
- 4. Right-click on the graph, and choose Properties.
- **5.** Click the Graph tab, and change the chart vertical scale maximum to 7. (As you'll see from the explanation text for the performance counter, thread states are numbered from 0 through 7.) Click OK.
- 6. Click the Add button on the toolbar to bring up the Add Counters dialog box.
- **7.** Select the Thread performance object, and then select the Thread State counter. Select the Show Description check box to see the definition of the values:

Show description	Help	ОК	Cancel
Description:			
Thread State is the current state of the thread. It is 0 for Initialized, 1 for Ready, 2 for R Wait, 6 for Transition, 7 for Unknown. A Running thread is using a processor; a Standby wants to use a processor, but is waiting for a processor because none are free. A thread to execute, such as waiting for its execution stack to be paged in from disk. A Waiting th	thread is about to d in Transition is wa	use one. A Rea iting for a resou	ady thread urce in order

- **8.** In the Instances box, select <All instances> and click Search. Scroll down until you see the Notepad process (notepad/0); select it, and click the Add button.
- 9. Scroll back up in the Instances box to the Mmc process (the Microsoft Management Console process running the System Monitor), select all the threads (mmc/0, mmc/1, and so on), and add them to the chart by clicking the Add button. Before you click Add, you should see something like the following dialog box.

Select counters from computer:		Counter	Parent	Techonor	Computer
<local computer=""></local>	• Browse	Thread	Pareni	Instance	Computer
ID Thread		Thread State	notepad	0	
Priority Base	<b>^</b>	Thread State	mmc	0	
Priority Gase Priority Current		Thread State	mmc	1	
Start Address		Thread State	mmc	10	
Thread State		Thread State	mmc	11	
Thread Wait Reason		Thread State	mmc	12	
UDPv4		Thread State	mmc	13	
		Thread State	mmc	14	
UDPv6	· ·	Thread State	mmc	15	
USB	v *	Thread State	mmc	16	
nstances of selected object:		Thread State	mmc	2	
sm/8		Thread State	mmc	3	
sm/9 nmc/0		Thread State	mmc	4	
mmc/U ninc/1		Thread State	mmc	5	
		Thread State	mmc	6	
mmc/11 mmc/12		Thread State	mmc	7	
mmc/13	-	Thread State	mmc	8	
<all instances=""></all>	▼ <u>S</u> earch	Thread State	mmc	9	
	Ad <u>d</u> >>	Remove <<			
Show description			Help	0	K Ca
scription:					

- 10. Now close the Add Counters dialog box by clicking OK
- **11.** You should see the state of the Notepad thread (the very top line in the following figure) as a 5, which, as shown in the explanation text you saw under step 7, represents the waiting state (because the thread is waiting for GUI input):

	é
	_
2.0 0.0 11:38:56 AM 11:37:50 AM 11:38:20 AM 11	
0.0 11:38:56 AM 11:37:50 AM 11:38:20 AM 11:	
0.0 11:38:56 AM 11:37:50 AM 11:38:20 AM 11 Last 5.000 Average 5.000 Minimum	5.0
0.0 11:38:56 AM 11:37:50 AM 11:38:20 AM 11:	
0.0 11:38:56 AM 11:37:50 AM 11:38:20 AM 11 Last 5.000 Average 5.000 Minimum	5.0
0.0 11:38:56 AM 11:37:50 AM 11:38:20 AM 11 Last 5.000 Average 5.000 Minimum Maximum 5.000 Duration Show Color Scale Counter Instance Parent Object Computer 1.0 Thread State 0 notepad Thread VALEX-LAPTOP	5.0
0.0 11:38:56 AM 11:37:50 AM 11:38:20 AM 11 Last 5,000 Average 5,000 Minimum Maximum 5,000 Duration Show Color Scale Counter Instance Parent Object Computer 1.0 Thread State 0 notepaid Thread VALEY-LAPTOP 1.0 Thread State 0 notepaid Thread VALEY-LAPTOP	5.0
0.0 11:38:56 AM 11:37:50 AM 11:38:20 AM 1 Last 5.000 Average 5.000 Minimum Maximum 5.000 Duration Show Color Scale Counter Instance Parent Object Computer ✓ 1.0 Thread State 0 notepaid Thread VALEX-LAPTOP ✓ 1.0 Thread State 0 nome Thread VALEX-LAPTOP ✓ 1.0 Thread State 1 nome Thread VALEX-LAPTOP	5.0
0.0 11:38:56 AM 11:37:50 AM 11:38:20 AM 1 Last 5,000 Average 5,000 Minimum Maximum 5,000 Duration Show Color Scale Counter Instance Parent Object Computer 1.0 Thread State 0 notcepad Thread VALEY-LAPTOP 1.0 Thread State 1 mmc Thread VALEY-LAPTOP 1.0 Thread State 1 mmc Thread VALEY-LAPTOP 1.0 Thread State 1 mmc Thread VALEY-LAPTOP	5.0
0.0 11:38:56 AM 11:37:50 AM 11:38:20 AM 1 Last 5.000 Average 5.000 Minimum Maximum 5.000 Duration Show Color Scale Counter Instance Parent Object Computer ✓ 1.0 Thread State 0 notepaid Thread VALEX-LAPTOP ✓ 1.0 Thread State 0 nome Thread VALEX-LAPTOP ✓ 1.0 Thread State 1 nome Thread VALEX-LAPTOP	5.0

- **12.** Notice that one thread in the Mmc process (running the Performance tool snapin) is in the running state (number 2). This is the thread that's querying the thread states, so it's always displayed in the running state.
- **13.** You'll never see Notepad in the running state (unless you're on a multiprocessor system) because Mmc is always in the running state when it gathers the state of the threads you're monitoring.

# **Dispatcher Database**

To make thread-scheduling decisions, the kernel maintains a set of data structures known collectively as the *dispatcher database*, illustrated in Figure 5-15. The dispatcher database keeps track of which threads are waiting to execute and which processors are executing which threads.

To improve scalability, including thread-dispatching concurrency, Windows multiprocessor systems have per-processor dispatcher ready queues, as illustrated in Figure 5-15. In this way each CPU can check its own ready queues for the next thread to run without having to lock the systemwide ready queues. (Versions of Windows before Windows Server 2003 used a global database).

The per-processor ready queues, as well as the per-processor ready summary, are part of the processor control block (PRCB) structure. (To see the fields in the PRCB, type **dt nt!\_prcb** in the kernel debugger.) The names of each component that we will talk about (in italics) are field members of the PRCB structure.

The dispatcher *ready queues (DispatcherReadyListHead)* contain the threads that are in the ready state, waiting to be scheduled for execution. There is one queue for each of the 32 priority levels. To speed up the selection of which thread to run or preempt, Windows maintains a 32-bit bit mask called the *ready summary (ReadySummary)*. Each bit set indicates one or more threads in the ready queue for that priority level. (Bit 0 represents priority 0, and so on.)

Instead of scanning each ready list to see whether it is empty or not (which would make scheduling decisions dependent on the number of different priority threads), a single bit scan is performed as a native processor command to find the highest bit set. Regardless of the number of threads in the ready queue, this operation takes a constant amount of time, which is why you may sometimes see the Windows scheduling algorithm referred to as an O(1), or constant time, algorithm.

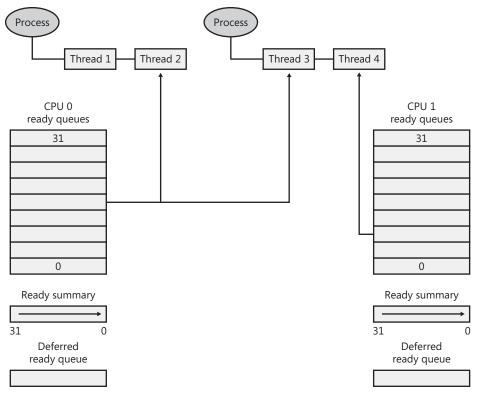


FIGURE 5-15 Windows multiprocessor dispatcher database

Table 5-16 lists the KPRCB fields involved in thread scheduling.

#### TABLE 5-16 Thread-Scheduling KPRCB Fields

KPRCB Field	Туре	Description
ReadySummary	Bitmask (32 bits)	Bitmask of priority levels that have one or more ready threads
DeferredReadyListHead	Singly linked list	Single list head for the deferred ready queue
DispatcherReadyListHead	Array of 32 list entries	List heads for the 32 ready queues

The dispatcher database is synchronized by raising IRQL to SYNCH\_LEVEL (which is defined as level 2). (For an explanation of interrupt priority levels, see the "Trap Dispatching" section in Chapter 3.) Raising IRQL in this way prevents other threads from interrupting thread dispatching on the processor because threads normally run at IRQL 0 or 1. However, on a multiprocessor system, more is required than just raising IRQL because other processors can simultaneously raise to the same IRQL and attempt to operate on the dispatcher database. How Windows synchronizes access to the dispatcher database is explained in the "Multiprocessor Systems" section later in the chapter.

## Quantum

As mentioned earlier in the chapter, a quantum is the amount of time a thread gets to run before Windows checks to see whether another thread at the same priority is waiting to run. If a thread completes its quantum and there are no other threads at its priority, Windows permits the thread to run for another quantum.

On Windows Vista, threads run by default for 2 clock intervals; on Windows Server systems, by default, a thread runs for 12 clock intervals. (We'll explain how you can change these values later.) The rationale for the longer default value on server systems is to minimize context switching. By having a longer quantum, server applications that wake up as the result of a client request have a better chance of completing the request and going back into a wait state before their quantum ends.

The length of the clock interval varies according to the hardware platform. The frequency of the clock interrupts is up to the HAL, not the kernel. For example, the clock interval for most x86 uniprocessors is about 10 milliseconds, and for most x86 and x64 multi-processors it is about 15 milliseconds. This clock interval is stored in the kernel variable *KeMaximumIncrement* as hundreds of nanoseconds.

Because of changes in thread run-time accounting in Windows Vista (briefly mentioned earlier in the thread activity experiment), although threads still run in units of clock intervals, the system does not use the count of clock ticks as the deciding factor for how long a thread has run and whether its quantum has expired. Instead, when the system starts up, a calculation is made whose result is the number of clock cycles that each quantum is equivalent to (this value is stored in the kernel variable *KiCyclesPerClockQuantum*). This calculation is made by multiplying the processor speed in Hz (CPU clock cycles per second) with the number of seconds it takes for one clock tick to fire (based on the *KeMaximumIncrement* value described above).

The end result of this new accounting method is that, as of Windows Vista, threads do not actually run for a quantum number based on clock ticks; they instead run for a *quantum target*, which represents an estimate of what the number of CPU clock cycles the thread has consumed should be when its turn would be given up. This target should be equal to an equivalent number of clock interval timer ticks because, as we've just seen, the calculation of clock cycles per quantum is based on the clock interval timer frequency, which you can check using the following experiment. On the other hand, because interrupt cycles are not charged to the thread, the actual clock time may be longer.



#### **EXPERIMENT: Determining the Clock Interval Frequency**

The Windows *GetSystemTimeAdjustment* function returns the clock interval. To determine the clock interval, download and run the Clockres program from Windows Sysinternals (*www.microsoft.com/technet/sysinternals*). Here's the output from a dualcore 32-bit Windows Vista system:

C:\>clockres

```
ClockRes - View the system clock resolution
By Mark Russinovich
SysInternals - www.sysinternals.com
```

The system clock interval is 15.600100 ms

## **Quantum Accounting**

Each process has a quantum reset value in the kernel process block. This value is used when creating new threads inside the process and is duplicated in the kernel thread block, which is then used when giving a thread a new quantum target. The quantum reset value is stored in terms of actual quantum units (we'll discuss what these mean soon), which are then multiplied by the number of clock cycles per quantum, resulting in the quantum target.

As a thread runs, CPU clock cycles are charged at different events (context switches, interrupts, and certain scheduling decisions). If at a clock interval timer interrupt, the number of CPU clock cycles charged has reached (or passed) the quantum target, then quantum end processing is triggered. If there is another thread at the same priority waiting to run, a context switch occurs to the next thread in the ready queue.

Internally, a quantum unit is represented as one third of a clock tick (so one clock tick equals three quantums). This means that on Windows Vista systems, threads, by default, have a quantum reset value of 6 (2 \* 3), and that Windows Server 2008 systems have a quantum reset value of 36 (12 \* 3). For this reason, the *KiCyclesPerClockQuantum* value is divided by three at the end of the calculation previously described, since the original value would describe only CPU clock cycles per clock interval timer tick.

The reason a quantum was stored internally as a fraction of a clock tick rather than as an entire tick was to allow for partial quantum decay on wait completion on versions of Windows prior to Windows Vista. Prior versions used the clock interval timer for quantum expiration. If this adjustment were not made, it would have been possible for threads never to have their quantums reduced. For example, if a thread ran, entered a wait state, ran again, and entered another wait state but was never the currently running thread when the clock interval timer fired, it would never have its quantum charged for the time it was running. Because threads now have CPU clock cycles charged instead of quantums, and because this no longer depends on the clock interval timer, these adjustments are not required.



#### **EXPERIMENT: Determining the Clock Cycles per Quantum**

Windows doesn't expose the number of clock cycles per quantum through any function, but with the calculation and description we've given, you should be able to determine this on your own using the following steps and a kernel debugger such as WinDbg in local debugging mode.

1. Obtain your processor frequency as Windows has detected it. You can use the value stored in the PRCB's MHz field, which can be displayed with the *!cpuinfo* command. Here is a sample output of a dual-core Intel system running at 2829 MHz.

```
1kd> !cpuinfo
CP F/M/S Manufacturer MHz PRCB Signature MSR &B Signature Features
0 6,15,6 GenuineIntel 2829 00000c700000000 >000000c700000000<a00f3fff
1 6,15,6 GenuineIntel 2829 00000c700000000
a00f3fff
Cached Update Signature 000000c700000000
Initial Update Signature 000000c700000000
```

- **2.** Convert the number to Hertz (Hz). This is the number of CPU clock cycles that occur each second on your system. In this case, 2,829,000,000 cycles per second.
- **3.** Obtain the clock interval on your system by using *clockres*. This measures how long it takes before the clock fires. On the sample system used here, this interval was 15.600100 ms.
- **4.** Convert this number to the number of times the clock interval timer fires each second. One second is 1000 ms, so divide the number derived in step 3 by 1000. In this case, the timer fires every 0.0156001 second.
- **5.** Multiply this count by the number of cycles each second that you obtained in step 2. In our case, 44,132,682.9 cycles have elapsed after each clock interval.
- **6.** Remember that each quantum unit is one-third of a clock interval, so divide the number of cycles by three. In our example, this gives us 14,710,894, or 0xE0786E in hexidecimal. This is the number of clock cycles each quantum unit should take on a system running at 2829 MHz with a clock interval of around 15 ms.
- **7.** To verify your calculation, dump the value of *KiCyclesPerClockQuantum* on your system—it should match.

```
lkd> dd nt!KiCyclesPerClockQuantum l1
81d31ae8 00e0786e
```

#### Controlling the Quantum

You can change the thread quantum for all processes, but you can choose only one of two settings: short (2 clock ticks, the default for client machines) or long (12 clock ticks, the default for server systems).



**Note** By using the job object on a system running with long quantums, you can select other quantum values for the processes in the job. For more information on the job object, see the "Job Objects" section later in the chapter.

To change this setting, right-click on your computer name's icon on the desktop, choose Properties, click the Advanced System Settings label, select the Advanced tab, click the Settings button in the Performance section, and finally click the Advanced tab. The dialog box displayed is shown in Figure 5-16.

Performance Options
Visual Effects Advanced Data Execution Prevention
Processor scheduling
Choose how to allocate processor resources.
Adjust for best performance of:
Programs     Background services
Virtual memory
A paging file is an area on the hard disk that Windows uses as if it were RAM.
Total paging file size for all drives: 4096 MB
hange
OK Cancel Apply

FIGURE 5-16 Quantum configuration in the Performance Options dialog box

The Programs setting designates the use of short, variable quantums—the default for Windows Vista. If you install Terminal Services on Windows Server 2008 systems and configure the server as an application server, this setting is selected so that the users on the terminal server will have the same quantum settings that would normally be set on a desktop or client system. You might also select this manually if you were running Windows Server as your desktop operating system.

The Background Services option designates the use of long, fixed quantums—the default for Windows Server 2008 systems. The only reason you might select this option on a workstation system is if you were using the workstation as a server system.

#### 410 Windows Internals, Fifth Edition

One additional difference between the Programs and Background Services settings is the effect they have on the quantum of the threads in the foreground process. This is explained in the next section.

#### **Quantum Boosting**

When a window is brought into the foreground on a client system, all the threads in the process containing the thread that owns the foreground window have their quantums tripled. Thus, threads in the foreground process run with a quantum of 6 clock ticks, whereas threads in other processes have the default client quantum of 2 clock ticks. In this way, when you switch away from a CPU-intensive process, the new foreground process will get proportionally more of the CPU, because when its threads run they will have a longer turn than background threads (again, assuming the thread priorities are the same in both the foreground and background processes).

Note that this adjustment of quantums applies only to processes with a priority higher than Idle on systems configured to Programs in the Performance Options settings described in the previous section. Thread quantums are not changed for the foreground process on systems configured to Background Services (the default on Windows Server 2008 systems).

#### **Quantum Settings Registry Value**

The user interface to control quantum settings described earlier modifies the registry value HKLM\SYSTEM\CurrentControlSet\Control\PriorityControl\Win32PrioritySeparation. In addition to specifying the relative length of thread quantums (short or long), this registry value also defines whether or not threads in the foreground process should have their quantums boosted (and if so, the amount of the boost). This value consists of 6 bits divided into the three 2-bit fields shown in Figure 5-17.

	1 2	2 0
Short vs.	Variable vs.	Foreground
Long	Fixed	Quantum Boost

FIGURE 5-17 Fields of the Win32PrioritySeparation registry value

The fields shown in Figure 5-17 can be defined as follows:

- Short vs. Long A setting of 1 specifies long, and 2 specifies short. A setting of 0 or 3 indicates that the default will be used (short for Windows Vista, long for Windows Server 2008 systems).
- Variable vs. Fixed A setting of 1 means to vary the quantum for the foreground process, and 2 means that quantum values don't change for foreground processes. A setting of 0 or 3 means that the default (which is variable for Windows Vista and fixed for Windows Server 2008 systems) will be used.

Foreground Quantum Boost This field (stored in the kernel variable *PsPrioritySeperation*) must have a value of 0, 1, or 2. (A setting of 3 is invalid and treated as 2.) It is used as an index into a three-element byte array named *PspForegroundQuantum* to obtain the quantum for the threads in the foreground process. The quantum for threads in background processes is taken from the first entry in this quantum table. Table 5-17 shows the possible settings for *PspForegroundQuantum*.

#### TABLE 5-17 Quantum Values

		Short			Long	
Variable	6	12	18	12	24	36
Fixed	18	18	18	36	36	36

Note that when you're using the Performance Options dialog box described earlier, you can choose from only two combinations: short quantums with foreground quantums tripled, or long quantums with no quantum changes for foreground threads. However, you can select other combinations by modifying the Win32PrioritySeparation registry value directly.



## **EXPERIMENT: Effects of Changing the Quantum Configuration**

Using a local debugger (Kd or WinDbg), you can see how the two quantum configuration settings, Programs and Background Services, affect the *PsPrioritySeperation* and *PspForegroundQuantum* tables, as well as modify the *QuantumReset* value of threads on the system. Take the following steps:

- Open the System utility in Control Panel (or right-click on your computer name's icon on the desktop, and choose Properties). Click the Advanced System Settings label, select the Advanced tab, click the Settings button in the Performance section, and finally click the Advanced tab. Select the Programs option and click Apply. Keep this window open for the duration of the experiment.
- 2. Dump the values of *PsPrioritySeperation* (this is a deliberate misspelling inside the Windows kernel, not an error in this book) and *PspForegroundQuantum*, as shown here. The values shown are what you should see on a Windows Vista system after making the change in step 1. Notice how the variable, short quantum table is being used, and that a priority boost of 2 will apply to foreground applications.

. . .

```
lkd> dd PsPrioritySeperation l1
81d3101c 00000002
lkd> db PspForegroundQuantum l3
81d0946c 06 0c 12
```

**3.** Now take a look at the *QuantumReset* value of any process on the system. As described earlier, this is the default, full quantum of each thread on the system when it is replenished. This value is cached into each thread of the process, but the KPROCESS structure is easier to look at. Notice in this case it is 6, since WinDbg, like most other applications, gets the quantum set in the first entry of the *PspForegroundQuantum* table.

```
1kd> .process
Implicit process is now 85b32d90
1kd> dt KPROCESS 85b32d90
nt!_KPROCESS
  +0x000 Header : _DISPATCHER_HEADER
  +0x010 ProfileListHead : _LIST_ENTRY [ 0x85b32da0 - 0x85b32da0 ]
  +0x018 DirectoryTableBase : 0xb45b0880
  +0x01c Unused0 : 0
  +0x020 LdtDescriptor : _KGDTENTRY
  +0x028 Int21Descriptor : _KIDTENTRY
  +0x030 IopmOffset : 0x20ac
  +0x032 Iop1 : 0 ''
+0x033 Unused : 0 ''
  +0x034 ActiveProcessors : 1
  +0x038 KernelTime : 0
  +0x03c UserTime : 0
  +0x040 ReadyListHead : _LIST_ENTRY [ 0x85b32dd0 - 0x85b32dd0 ]
  +0x048 SwapListEntry : _SINGLE_LIST_ENTRY
  +0x04c VdmTrapcHandler : (null)
  +0x050 ThreadListHead : _LIST_ENTRY [ 0x861e7e0c - 0x8620637c ]
  +0x058 ProcessLock : 0
  +0x05c Affinity : 3
  +0x060 AutoAlignment : 0y0
  +0x060 DisableBoost : 0y0
  +0x060 DisableQuantum : 0y0
  +0x060 ProcessFlags : 0
  +0x064 BasePriority : 8 ''
  +0x065 QuantumReset : 6 ''
```

- **4.** Now change the Performance option to Background Services in the dialog box you opened in step 1.
- **5.** Repeat the commands shown in steps 2 and 3. You should see the values change in a manner consistent with our discussion in this section:

```
lkd> dd PsPrioritySeperation L1
81d3101c 0000000
lkd> db PspForegroundQuantum 1 3
81d0946c 24 24 24  $$$
lkd> dt _KPROCESS 85b32d90
nt!_KPROCESS
+0x000 Header : _DISPATCHER_HEADER
+0x010 ProfileListHead : _LIST_ENTRY [ 0x85b32da0 - 0x85b32da0 ]
+0x018 DirectoryTableBase : 0xb45b0880
+0x01c Unused0 : 0
```

```
+0x020 LdtDescriptor : _KGDTENTRY
+0x028 Int21Descriptor : _KIDTENTRY
+0x030 IopmOffset : 0x20ac
+0x032 Iopl
+0x033 Unused
                  : 0 ''
                  : 0 ''
+0x034 ActiveProcessors : 1
+0x038 KernelTime : 0
+0x03c UserTime
                  : 0
+0x040 ReadyListHead : _LIST_ENTRY [ 0x85b32dd0 - 0x85b32dd0 ]
+0x048 SwapListEntry : _SINGLE_LIST_ENTRY
+0x04c VdmTrapcHandler : (null)
+0x050 ThreadListHead : _LIST_ENTRY [ 0x861e7e0c - 0x860c14f4 ]
+0x058 ProcessLock
                  : 0
+0x05c Affinity
                  : 3
+0x060 AutoAlignment : 0y0
+0x060 DisableBoost : 0y0
+0x060 DisableQuantum : 0y0
+0x060 ProcessFlags
                   : 0
+0x064 BasePriority : 8 ''
+0x065 QuantumReset : 36 '$'
```

# **Scheduling Scenarios**

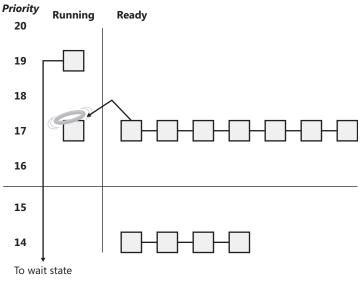
Windows bases the question of "Who gets the CPU?" on thread priority; but how does this approach work in practice? The following sections illustrate just how priority-driven preemptive multitasking works on the thread level.

#### **Voluntary Switch**

First a thread might voluntarily relinquish use of the processor by entering a wait state on some object (such as an event, a mutex, a semaphore, an I/O completion port, a process, a thread, a window message, and so on) by calling one of the Windows wait functions (such as *WaitForSingleObject* or *WaitForMultipleObjects*). Waiting for objects is described in more detail in Chapter 3.

Figure 5-18 illustrates a thread entering a wait state and Windows selecting a new thread to run.

In Figure 5-18, the top block (thread) is voluntarily relinquishing the processor so that the next thread in the ready queue can run (as represented by the halo it has when in the Running column). Although it might appear from this figure that the relinquishing thread's priority is being reduced, it's not—it's just being moved to the wait queue of the objects the thread is waiting for.





#### Preemption

In this scheduling scenario, a lower-priority thread is preempted when a higher-priority thread becomes ready to run. This situation might occur for a couple of reasons:

- A higher-priority thread's wait completes. (The event that the other thread was waiting for has occurred.)
- A thread priority is increased or decreased.

In either of these cases, Windows must determine whether the currently running thread should still continue to run or whether it should be preempted to allow a higher-priority thread to run.

Note Threads running in user mode can preempt threads running in kernel mode-the mode in
which the thread is running doesn't matter. The thread priority is the determining factor.

When a thread is preempted, it is put at the head of the ready queue for the priority it was running at. Figure 5-19 illustrates this situation.

In Figure 5-19, a thread with priority 18 emerges from a wait state and repossesses the CPU, causing the thread that had been running (at priority 16) to be bumped to the head of the ready queue. Notice that the bumped thread isn't going to the end of the queue but to the beginning; when the preempting thread has finished running, the bumped thread can complete its quantum.

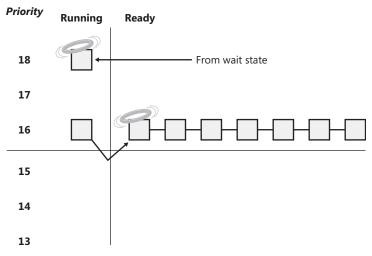


FIGURE 5-19 Preemptive thread scheduling

#### Quantum End

When the running thread exhausts its CPU quantum, Windows must determine whether the thread's priority should be decremented and then whether another thread should be scheduled on the processor.

If the thread priority is reduced, Windows looks for a more appropriate thread to schedule. (For example, a more appropriate thread would be a thread in a ready queue with a higher priority than the new priority for the currently running thread.) If the thread priority isn't reduced and there are other threads in the ready queue at the same priority level, Windows selects the next thread in the ready queue at that same priority level and moves the previously running thread to the tail of that queue (giving it a new quantum value and changing its state from running to ready). This case is illustrated in Figure 5-20. If no other thread of the same priority is ready to run, the thread gets to run for another quantum.

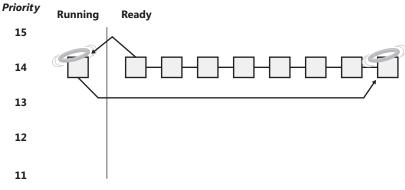


FIGURE 5-20 Quantum end thread scheduling

#### 416 Windows Internals, Fifth Edition

As we've seen, instead of simply relying on a clock interval timer–based quantum to schedule threads, Windows uses an accurate CPU clock cycle count to maintain quantum targets. One factor we haven't yet mentioned is that Windows also uses this count to determine whether quantum end is currently appropriate for the thread—something that may have happened previously and is important to discuss.

Under the scheduling model prior to Windows Vista, which relied only on the clock interval timer, the following situation could occur:

- Threads A and B become ready to run during the middle of an interval (scheduling code runs not just at each clock interval, so this is often the case).
- Thread A starts running but is interrupted for a while. The time spent handling the interrupt is charged to the thread.
- Interrupt processing finishes, thread A starts running again, but it quickly hits the next clock interval. The scheduler can only assume that thread A had been running all this time and now switches to thread B.
- Thread B starts running and has a chance to run for a full clock interval (barring preemption or interrupt handling).

In this scenario, thread A was unfairly penalized in two different ways. First of all, the time that it had to spend handling a device interrupt was accounted to its own CPU time, even though the thread had probably nothing to do with the interrupt. (Recall that interrupts are handled in the context of whichever thread had been running at the time.) It was also unfairly penalized for the time the system was idling inside that clock interval before it was scheduled.

Figure 5-21 represents this scenario.

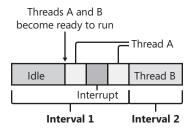


FIGURE 5-21 Unfair time slicing in previous versions of Windows

Because Windows keeps an accurate count of the exact number of CPU clock cycles spent doing work that the thread was scheduled to do (which means excluding interrupts), and because it keeps a quantum target of clock cycles that should have been spent by the thread at the end of its quantum, both of the unfair decisions that would have been made against thread A will not happen in Windows. Instead, the following situation will occur:

- Threads A and B become ready to run during the middle of an interval.
- Thread A starts running but is interrupted for a while. The CPU clock cycles spent handling the interrupt are not charged to the thread.
- Interrupt processing finishes, thread A starts running again, but it quickly hits the next clock interval. The scheduler looks at the number of CPU clock cycles that have been charged to the thread and compares them to the expected CPU clock cycles that should have been charged at quantum end.
- Because the former number is much smaller than it should be, the scheduler assumes that thread A started running in the middle of a clock interval and may have additionally been interrupted.
- Thread A gets its quantum increased by another clock interval, and the quantum target is recalculated. Thread A now has its chance to run for a full clock interval.
- At the next clock interval, thread *A* has finished its quantum, and thread *B* now gets a chance to run.

Figure 5-22 represents this scenario.

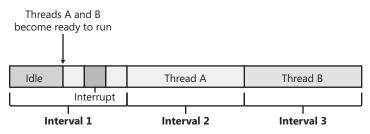


FIGURE 5-22 Fair time slicing in current versions of Windows

#### Termination

When a thread finishes running (either because it returned from its main routine, called *ExitThread*, or was killed with *TerminateThread*), it moves from the running state to the terminated state. If there are no handles open on the thread object, the thread is removed from the process thread list and the associated data structures are deallocated and released.

# **Context Switching**

A thread's context and the procedure for context switching vary depending on the processor's architecture. A typical context switch requires saving and reloading the following data:

- Instruction pointer
- Kernel stack pointer
- A pointer to the address space in which the thread runs (the process's page table directory)

The kernel saves this information from the old thread by pushing it onto the current (old thread's) kernel-mode stack, updating the stack pointer, and saving the stack pointer in the old thread's KTHREAD block. The kernel stack pointer is then set to the new thread's kernel stack, and the new thread's context is loaded. If the new thread is in a different process, it loads the address of its page table directory into a special processor register so that its address space is available. (See the description of address translation in Chapter 9.) If a kernel APC that needs to be delivered is pending, an interrupt at IRQL 1 is requested. Otherwise, control passes to the new thread's restored instruction pointer and the new thread resumes execution.

# Idle Thread

When no runnable thread exists on a CPU, Windows dispatches the per-CPU idle thread. Each CPU is allotted one idle thread because on a multiprocessor system one CPU can be executing a thread while other CPUs might have no threads to execute.

Various Windows process viewer utilities report the idle process using different names. Task Manager and Process Explorer call it "System Idle Process," while Tlist calls it "System Process." If you look at the EPROCESS structure's *ImageFileName* member, you'll see the internal name for the process is "Idle." Windows reports the priority of the idle thread as 0 (15 on x64 systems). In reality, however, the idle threads don't have a priority level because they run only when there are no real threads to run—they are not scheduled and never part of any ready queues. (Remember, only one thread per Windows system is actually running at priority 0—the zero page thread, explained in Chapter 9.)

Apart from priority, there are many other fields in the idle process or its threads that may be reported as 0. This occurs because the idle process is not an actual full-blown object manager process object, and neither are its idle threads. Instead, the initial idle thread and idle process objects are statically allocated and used to bootstrap the system before the process manager initializes. Subsequent idle thread structures are allocated dynamically as additional processors are brought online. Once process management initializes, it uses the special variable *PsldleProcess* to refer to the idle process.

Apart from some critical fields provided so that these threads and their process can have a PID and name, everything else is ignored, which means that query APIs may simply return zeroed data.

The idle loop runs at DPC/dispatch level, polling for work to do, such as delivering deferred procedure calls (DPCs) or looking for threads to dispatch to. Although some details of the flow vary between architectures, the basic flow of control of the idle thread is as follows:

- 1. Enables and disables interrupts (allowing any pending interrupts to be delivered).
- **2.** Checks whether any DPCs (described in Chapter 3) are pending on the processor. If DPCs are pending, clears the pending software interrupt and delivers them. (This will also perform timer expiration, as well as deferred ready processing. The latter is explained in the upcoming multiprocessor scheduling section.)
- **3.** Checks whether a thread has been selected to run next on the processor, and if so, dispatches that thread.
- **4.** Calls the registered power management processor idle routine (in case any power management functions need to be performed), which is either in the processor power driver (such as intelppm.sys) or in the HAL if such a driver is unavailable.
- **5.** On debug systems, checks if there is a kernel debugger trying to break into the system and gives it access.
- **6.** If requested, checks for threads waiting to run on other processors and schedules them locally. (This operation is also explained in the upcoming multiprocessor scheduling section.)

# **Priority Boosts**

In six cases, the Windows scheduler can boost (increase) the current priority value of threads:

- On completion of I/O operations
- After waiting for executive events or semaphores
- When a thread has been waiting on an executive resource for too long
- After threads in the foreground process complete a wait operation
- When GUI threads wake up because of windowing activity
- When a thread that's ready to run hasn't been running for some time (CPU starvation)

The intent of these adjustments is to improve overall system throughput and responsiveness as well as resolve potentially unfair scheduling scenarios. Like any scheduling algorithms, however, these adjustments aren't perfect, and they might not benefit all applications.



**Note** Windows never boosts the priority of threads in the real-time range (16 through 31). Therefore, scheduling is always predictable with respect to other threads in the real-time range. Windows assumes that if you're using the real-time thread priorities, you know what you're doing.

Windows Vista adds one more scenario in which a priority boost can occur, multimedia playback. Unlike the other priority boosts, which are applied directly by kernel code, multimedia playback boosts are managed by a user-mode service called the MultiMedia Class Scheduler Service (MMCSS). (Although the boosts are still done *in* kernel mode, the request to boost the threads is managed by this user-mode service.) We'll first cover the typical kernelmanaged priority boosts and then talk about MMCSS and the kind of boosting it performs.

#### Priority Boosting after I/O Completion

Windows gives temporary priority boosts upon completion of certain I/O operations so that threads that were waiting for an I/O will have more of a chance to run right away and process whatever was being waited for. Recall that 1 quantum unit is deducted from the thread's remaining quantum when it wakes up so that I/O bound threads aren't unfairly favored. Although you'll find recommended boost values in the Windows Driver Kit (WDK) header files (by searching for "#define IO" in Wdm.h or Ntddk.h), the actual value for the boost is up to the device driver. (These values are listed in Table 5-18.) It is the device driver that specifies the boost when it completes an I/O request on its call to the kernel function *IoCompleteRequest*. In Table 5-18, notice that I/O requests to devices that warrant better responsiveness have higher boost values.

Device	Boost
Disk, CD-ROM, parallel, video	1
Network, mailslot, named pipe, serial	2
Keyboard, mouse	6
Sound	8

TABLE 5-18	Recommended	Boost	Values
------------	-------------	-------	--------

The boost is always applied to a thread's current priority, not its base priority. As illustrated in Figure 5-23, after the boost is applied, the thread gets to run for one quantum at the elevated priority level. After the thread has completed its quantum, it decays one priority level and then runs another quantum. This cycle continues until the thread's priority level has decayed back to its base priority. A thread with a higher priority can still preempt the boosted thread, but the interrupted thread gets to finish its time slice at the boosted priority level before it decays to the next lower priority.

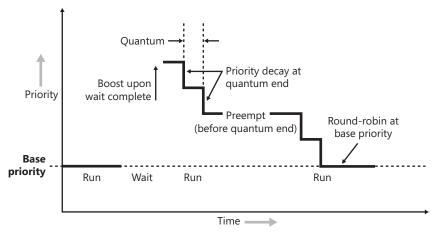


FIGURE 5-23 Priority boosting and decay

As noted earlier, these boosts apply only to threads in the dynamic priority range (0 through 15). No matter how large the boost is, the thread will never be boosted beyond level 15 into the real-time priority range. In other words, a priority 14 thread that receives a boost of 5 will go up to priority 15. A priority 15 thread that receives a boost will remain at priority 15.

#### **Boosts After Waiting for Events and Semaphores**

When a thread that was waiting for an executive event or a semaphore object has its wait satisfied (because of a call to the function *SetEvent*, *PulseEvent*, or *ReleaseSemaphore*), it receives a boost of 1. (See the value for EVENT\_INCREMENT and SEMAPHORE\_INCREMENT in the WDK header files.) Threads that wait for events and semaphores warrant a boost for the same reason that threads that wait for I/O operations do—threads that block on events are requesting CPU cycles less frequently than CPU-bound threads. This adjustment helps balance the scales.

This boost operates the same as the boost that occurs after I/O completion, as described in the previous section:

- The boost is always applied to the base priority (not the current priority).
- The priority will never be boosted above 15.
- The thread gets to run at the elevated priority for its remaining quantum (as described earlier, quantums are reduced by 1 when threads exit a wait) before decaying one priority level at a time until it reaches its original base priority.

A special boost is applied to threads that are awoken as a result of setting an event with the special functions *NtSetEventBoostPriority* (used in Ntdll.dll for critical sections) and *KeSetEventBoostPriority* (used for executive resources) or if a signaling gate is used (such as with pushlocks). If a thread waiting for an event is woken up as a result of the special event

#### 422 Windows Internals, Fifth Edition

boost function and its priority is 13 or below, it will have its priority boosted to be the setting thread's priority plus one. If its quantum is less than 4 quantum units, it is set to 4 quantum units. This boost is removed at quantum end.

#### **Boosts During Waiting on Executive Resources**

When a thread attempts to acquire an executive resource (ERESOURCE; see Chapter 3 for more information on kernel synchronization objects) that is already owned exclusively by another thread, it must enter a wait state until the other thread has released the resource. To avoid deadlocks, the executive performs this wait in intervals of five seconds instead of doing an infinite wait on the resource.

At the end of these five seconds, if the resource is still owned, the executive will attempt to prevent CPU starvation by acquiring the dispatcher lock, boosting the owning thread or threads, and performing another wait. Because the dispatcher lock is held and the thread's *WaitNext* flag is set to TRUE, this ensures a consistent state during the boosting process until the next wait is done.

This boost operates in the following manner:

- The boost is always applied to the base priority (not the current priority) of the owner thread.
- The boost raises priority to 14.
- The boost is only applied if the owner thread has a lower priority than the waiting thread, and only if the owner thread's priority isn't already 14.
- The quantum of the thread is reset so that the thread gets to run at the elevated priority for a full quantum, instead of only the quantum it had left. Just like other boosts, at each quantum end, the priority boost will slowly decrease by one level.

Because executive resources can be either shared or exclusive, the kernel will first boost the exclusive owner and then check for shared owners and boost all of them. When the waiting thread enters the wait state again, the hope is that the scheduler will schedule one of the owner threads, which will have enough time to complete its work and release the resource. It's important to note that this boosting mechanism is used only if the resource doesn't have the Disable Boost flag set, which developers can choose to set if the priority inversion mechanism described here works well with their usage of the resource.

Additionally, this mechanism isn't perfect. For example, if the resource has multiple shared owners, the executive will boost all those threads to priority 14, resulting in a sudden surge of high-priority threads on the system, all with full quantums. Although the exclusive thread will run first (since it was the first to be boosted and therefore first on the ready list), the other shared owners will run next, since the waiting thread's priority was not boosted. Only until after all the shared owners have gotten a chance to run and their priority decreased

below the waiting thread will the waiting thread finally get its chance to acquire the resource. Because shared owners can promote or convert their ownership from shared to exclusive as soon as the exclusive owner releases the resource, it's possible for this mechanism not to work as intended.

#### Priority Boosts for Foreground Threads After Waits

Whenever a thread in the foreground process completes a wait operation on a kernel object, the kernel function *KiUnwaitThread* boosts its current (not base) priority by the current value of *PsPrioritySeperation*. (The windowing system is responsible for determining which process is considered to be in the foreground.) As described in the section on quantum controls, *PsPrioritySeperation* reflects the quantum-table index used to select quantums for the threads of foreground applications. However, in this case, it is being used as a priority boost value.

The reason for this boost is to improve the responsiveness of interactive applications—by giving the foreground application a small boost when it completes a wait, it has a better chance of running right away, especially when other processes at the same base priority might be running in the background.

Unlike other types of boosting, this boost applies to all Windows systems, and you *can't* disable this boost, even if you've disabled priority boosting using the Windows *SetThreadPriorityBoost* function.



## **EXPERIMENT: Watching Foreground Priority Boosts and Decays**

Using the CPU Stress tool, you can watch priority boosts in action. Take the following steps:

- **1.** Open the System utility in Control Panel (or right-click on your computer name's icon on the desktop, and choose Properties). Click the Advanced System Settings label, select the Advanced tab, click the Settings button in the Performance section, and finally click the Advanced tab. Select the Programs option. This causes *PsPrioritySeperation* to get a value of 2.
- 2. Run Cpustres.exe, and change the activity of thread 1 from Low to Busy.
- **3.** Start the Performance tool by selecting Programs from the Start menu and then selecting Reliability And Performance Monitor from the Administrative Tools menu. Click on the Performance Monitor entry under Monitoring Tools.
- **4.** Click the Add Counter toolbar button (or press Ctrl+I) to bring up the Add Counters dialog box.
- 5. Select the Thread object, and then select the % Processor Time counter.

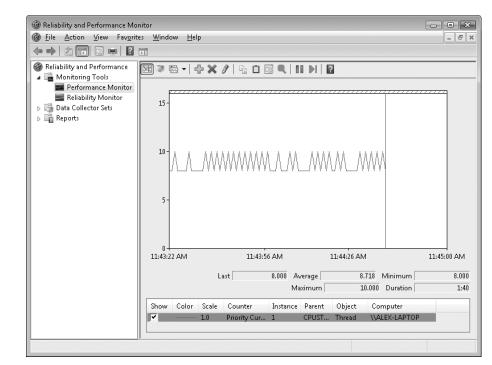
**6.** In the Instances box, select <All instances> and click Search. Scroll down until you see the CPUSTRES process. Select the second thread (thread 1). (The first thread is the GUI thread.) You should see something like this:

wailable counters		Added counters			
Select counters from computer:		Counter	Parent	Instance	Computer
<local computer=""> -</local>	Browse	Thread			
TCPV0		% Processor Time	CRUSTRES	1	
Telephony	• Î	No riocessor nine	0.021/02		
Terminal Services					
Terminal Services Session					
Thread	<b>~</b>				
% Privileged Time	_				
% Processor Time					
% User Time					
Context Switches/sec	-				
Instances of selected object:					
audiodg/2 audiodg/3 audiodg/4 audiodg/4 cmd/0 CPUSTRES/0 CPUSTRES/1 ceres/0 <all instances=""></all>	Search				
	Ad <u>d</u> >>	Remove <<			

- 7. Click the Add button, and then click OK.
- **8.** Select Properties from the Action menu. Change the Vertical Scale Maximum to 16 and set the interval to Sample Every *N* Seconds in the Graph Elements area.

ieneral Source Data Graph Appearance	General Source Data Graph Appearance
Yjew: Scroll style Line ▼ © Scroll ® Wrap	Display elements           Vlage bar         Icolbar
	Report and histogram data
<u>T</u> itle:	Default     O Minimum     Average
Vertical axis:	Current Maximum
Show Vertical grid Vertical scale numbers Horizontal grid I'me agis labels	✓ Sample automatically     Graph elements     Sample every     1     seconds     Duration:     100     seconds
Vertical scale	
Maximum: 16	
Mi <u>n</u> imum:	

**9.** Now bring the CPUSTRES process to the foreground. You should see the priority of the CPUSTRES thread being boosted by 2 and then decaying back to the base priority as follows:



- **10.** The reason CPUSTRES receives a boost of 2 periodically is because the thread you're monitoring is sleeping about 25 percent of the time and then waking up (this is the Busy Activity level). The boost is applied when the thread wakes up. If you set the Activity level to Maximum, you won't see any boosts because Maximum in CPUSTRES puts the thread into an infinite loop. Therefore, the thread doesn't invoke any wait functions and as a result doesn't receive any boosts.
- 11. When you've finished, exit Reliability and Performance Monitor and CPU Stress.

#### Priority Boosts After GUI Threads Wake Up

Threads that own windows receive an additional boost of 2 when they wake up because of windowing activity such as the arrival of window messages. The windowing system (Win32k.sys) applies this boost when it calls *KeSetEvent* to set an event used to wake up a GUI thread. The reason for this boost is similar to the previous one—to favor interactive applications.



## **EXPERIMENT: Watching Priority Boosts on GUI Threads**

You can also see the windowing system apply its boost of 2 for GUI threads that wake up to process window messages by monitoring the current priority of a GUI application and moving the mouse across the window. Just follow these steps:

- 1. Open the System utility in Control Panel (or right-click on your computer name's icon on the desktop, and choose Properties). Click the Advanced System Settings label, select the Advanced tab, click the Settings button in the Performance section, and finally click the Advanced tab. Be sure that the Programs option is selected. This causes *PsPrioritySeperation* to get a value of 2.
- 2. Run Notepad from the Start menu by selecting Programs/Accessories/Notepad.
- **3.** Start the Performance tool by selecting Programs from the Start menu and then selecting Reliability And Performance Monitor from the Administrative Tools menu. Click on the Performance Monitor entry under Monitoring Tools.
- **4.** Click the Add Counter toolbar button (or press Ctrl+I) to bring up the Add Counters dialog box.
- 5. Select the Thread object, and then select the % Processor Time counter.
- **6.** In the Instances box, select <All instances>, and then click Search. Scroll down until you see Notepad thread 0. Click it, click the Add button, and then click OK.
- **7.** As in the previous experiment, select Properties from the Action menu. Change the Vertical Scale Maximum to 16, set the interval to Sample Every *N* Seconds in the Graph Elements area, and click OK.
- **8.** You should see the priority of thread 0 in Notepad at 8, 9, or 10. Because Notepad entered a wait state shortly after it received the boost of 2 that threads in the foreground process receive, it might not yet have decayed from 10 to 9 and then to 8.
- **9.** With Reliability and Performance Monitor in the foreground, move the mouse across the Notepad window. (Make both windows visible on the desktop.) You'll see that the priority sometimes remains at 10 and sometimes at 9, for the reasons just explained. (The reason you won't likely catch Notepad at 8 is that it runs so little after receiving the GUI thread boost of 2 that it never experiences more than one priority level of decay before waking up again because of additional windowing activity and receiving the boost of 2 again.)
- **10.** Now bring Notepad to the foreground. You should see the priority rise to 12 and remain there (or drop to 11, because it might experience the normal priority decay that occurs for boosted threads on the quantum end) because the thread is receiving two boosts: the boost of 2 applied to GUI threads when they wake up

to process windowing input and an additional boost of 2 because Notepad is in the foreground.

- **11.** If you then move the mouse over Notepad (while it's still in the foreground), you might see the priority drop to 11 (or maybe even 10) as it experiences the priority decay that normally occurs on boosted threads as they complete their turn. However, the boost of 2 that is applied because it's the foreground process remains as long as Notepad remains in the foreground.
- **12.** When you've finished, exit Reliability and Performance Monitor and Notepad.

#### **Priority Boosts for CPU Starvation**

Imagine the following situation: you have a priority 7 thread that's running, preventing a priority 4 thread from ever receiving CPU time; however, a priority 11 thread is waiting for some resource that the priority 4 thread has locked. But because the priority 7 thread in the middle is eating up all the CPU time, the priority 4 thread will never run long enough to finish whatever it's doing and release the resource blocking the priority 11 thread. What does Windows do to address this situation?

We have previously seen how the executive code responsible for executive resources manages this scenario by boosting the owner threads so that they can have a chance to run and release the resource. However, executive resources are only one of the many synchronization constructs available to developers, and the boosting technique will not apply to any other primitive. Therefore, Windows also includes a generic CPU starvation relief mechanism as part of a thread called the *balance set manager* (a system thread that exists primarily to perform memory management functions and is described in more detail in Chapter 9).

Once per second, this thread scans the ready queues for any threads that have been in the ready state (that is, haven't run) for approximately 4 seconds. If it finds such a thread, the balance set manager boosts the thread's priority to 15 and sets the quantum target to an equivalent CPU clock cycle count of 4 quantum units. Once the quantum is expired, the thread's priority decays immediately to its original base priority. If the thread wasn't finished and a higher priority thread is ready to run, the decayed thread will return to the ready queue, where it again becomes eligible for another boost if it remains there for another 4 seconds.

The balance set manager doesn't actually scan all ready threads every time it runs. To minimize the CPU time it uses, it scans only 16 ready threads; if there are more threads at that priority level, it remembers where it left off and picks up again on the next pass. Also, it will boost only 10 threads per pass—if it finds 10 threads meriting this particular boost (which would indicate an unusually busy system), it stops the scan at that point and picks up again on the next pass. **Note** We mentioned earlier that scheduling decisions in Windows are not affected by the number of threads, and that they are made in *constant time*, or O(1). Because the balance set manager does need to scan ready queues manually, this operation does depend on the number of threads on the system, and more threads will require more scanning time. However, the balance set manager is not considered part of the scheduler or its algorithms and is simply an extended mechanism to increase reliability. Additionally, because of the cap on threads and queues to scan, the performance impact is minimized and predictable in a worst-case scenario.

Will this algorithm always solve the priority inversion issue? No—it's not perfect by any means. But over time, CPU-starved threads should get enough CPU time to finish whatever processing they were doing and reenter a wait state.



## **EXPERIMENT: Watching Priority Boosts for CPU Starvation**

Using the CPU Stress tool, you can watch priority boosts in action. In this experiment, we'll see CPU usage change when a thread's priority is boosted. Take the following steps:

 Run Cpustres.exe. Change the activity level of the active thread (by default, Thread 1) from Low to Maximum. Change the thread priority from Normal to Below Normal. The screen should look like this:

1				
39	CPU Stress			×
	Process Priori	ty Class:	Normal	•
	C Access SH	hared Memory	k k	(-Bytes
	Thread 1			
	Active	Thread Priority:	Below Norn	nal 💌
		Activity:	Maximum	•
	Thread 2			
	Active	Thread Priority:	Normal	•
		Activity:	Low	•
	Thread 3			
	Active	Thread Priority:	Normal	•
		Activity:	Low	•
	Thread 4			
	Active	Thread Priority:	Normal	•
		Activity:	Low	•

- **2.** Start the Performance tool by selecting Programs from the Start menu and then selecting Reliability And Performance Monitor from the Administrative Tools menu. Click on the Performance Monitor entry under Monitoring Tools.
- **3.** Click the Add Counter toolbar button (or press Ctrl+I) to bring up the Add Counters dialog box.

- 4. Select the Thread object, and then select the % Processor Time counter.
- 5. In the Instances box, select <All instances>, and then click Search. Scroll down until you see the CPUSTRES process. Select the second thread (thread 1). (The first thread is the GUI thread.) You should see something like this:

Available counters		Added counters			
Select counters from computer:		Counter	Parent	Instance	Computer
<local computer=""></local>	Browse	Thread			
% Processor Time	•	Priority Current	CPUSTRES	1	
% User Time					
Context Switches/sec					
Elapsed Time					
ID Process					
ID Thread					
Priority Base					
Priority Current					
Start Address	<b>T</b>				
Instances of selected object:					
audiodg/1 audiodg/2 audiodg/3 audiodg/3 cmd/0 CPUSTRES/0					
CPUSTRES/1 rerection	•				
<all instances=""></all>	<u>S</u> earch				
	Ad <u>d</u> >>	Remove <<			

- 6. Click the Add button, and then click OK.
- 7. Raise the priority of Performance Monitor to real time by running Task Manager, clicking the Processes tab, and selecting the Mmc.exe process. Right-click the process, select Set Priority, and then select Realtime. (If you receive a Task Manager Warning message box warning you of system instability, click the Yes button.) If you have a multiprocessor system, you will also need to change the affinity of the process: right-click and select Set Affinity. Then clear all other CPUs except for CPU 0.
- **8.** Run another copy of CPU Stress. In this copy, change the activity level of Thread 1 from Low to Maximum.
- **9.** Now switch back to Performance Monitor. You should see CPU activity every 6 or so seconds because the thread is boosted to priority 15. You can force updates to occur more frequently than every second by pausing the display with Ctrl+F, and then pressing Ctrl+U, which forces a manual update of the counters. Keep Ctrl+U pressed for continual refreshes.

When you've finished, exit Performance Monitor and the two copies of CPU Stress.



## **EXPERIMENT: "Listening" to Priority Boosting**

To "hear" the effect of priority boosting for CPU starvation, perform the following steps on a system with a sound card:

- Because of MMCSS's priority boosts (which we will describe in the next subsection), you will need to stop the MultiMedia Class Scheduler Service by opening the Services management interface (Start, Programs, Administrative Tools, Services).
- **2.** Run Windows Media Player (or some other audio playback program), and begin playing some audio content.
- 3. Run Cpustres, and set the activity level of Thread 1 to Maximum.
- 4. Raise the priority of Thread 1 from Normal to Time Critical.
- **5.** You should hear the music playback stop as the compute-bound thread begins consuming all available CPU time.
- **6.** Every so often, you should hear bits of sound as the starved thread in the audio playback process gets boosted to 15 and runs enough to send more data to the sound card.
- 7. Stop Cpustres and Windows Media Player, and start the MMCSS service again.

#### Priority Boosts for MultiMedia Applications and Games (MMCSS)

As we've just seen in the last experiment, although Windows's CPU starvation priority boosts may be enough to get a thread out of an abnormally long wait state or potential deadlock, they simply cannot deal with the resource requirements imposed by a CPU-intensive application such as Windows Media Player or a 3D computer game.

Skipping and other audio glitches have been a common source of irritation among Windows users in the past, and the user-mode audio stack in Windows Vista would have only made the situation worse since it offers even more chances for preemption. To address this, Windows Vista incorporates a new service (called MMCSS, described earlier in this chapter) whose purpose is to ensure "glitch-free" multimedia playback for applications that register with it.

MMCSS works by defining several tasks, including:

- Audio
- Capture
- Distribution
- Games

- Playback
- Pro Audio
- Window Manager

**Note** You can find the settings for MMCSS, including a lists of tasks (which can be modified by OEMs to include other specific tasks as appropriate) in the registry keys under HKLM\ SOFTWARE\Microsoft\Windows NT\CurrentVersion\Multimedia\SystemProfile. Additionally, the SystemResponsiveness value allows you to fine-tune how much CPU usage MMCSS guarantees to low-priority threads.

In turn, each of these tasks includes information about the various properties that differentiate them. The most important one for scheduling is called the Scheduling Category, which is the primary factor determining the priority of threads registered with MMCSS. Table 5-19 shows the various scheduling categories.

#### TABLE 5-19 Scheduling Categories

Category	Priority	Description
High	23-26	Pro Audio threads running at a higher priority than any other thread on the system except for critical system threads.
Medium	16-22	Threads part of a foreground application such as Windows Media Player.
Low	8-15	All other threads not part of the previous categories.
Exhausted	1-7	Threads that have exhausted their share of the CPU and will only continue running if no other higher priority threads are ready to run.

The main mechanism behind MMCSS boosts the priority of threads inside a registered process to the priority level matching their scheduling category and relative priority within this category for a guaranteed period of time. It then lowers those threads to the Exhausted category so that other, nonmultimedia threads on the system can also get a chance to execute.

By default, multimedia threads will get 80 percent of the CPU time available, while other threads will receive 20 percent (based on a sample of 10 ms; in other words, 8 ms and 2 ms). MMCSS itself runs at priority 27, since it needs to preempt any Pro Audio threads in order to lower their priority to the Exhausted category.

It is important to emphasize that the kernel still does the actual boosting of the values inside the KTHREAD (MMCSS simply makes the same kind of system call any other application would do), and the scheduler is still in control of these threads. It is simply their high priority that makes them run almost uninterrupted on a machine, since they are in the real-time range and well above threads that most user applications would be running in.

As was discussed earlier, changing the relative thread priorities within a process does not usually make sense, and no tool allows this because only developers understand the importance of the various threads in their programs.

#### 432 Windows Internals, Fifth Edition

On the other hand, because applications must manually register with MMCSS and provide it with information about what kind of thread this is, MMCSS does have the necessary data to change these relative thread priorities (and developers are well aware that this will be happening).



## **EXPERIMENT: "Listening" to MMCSS Priority Boosting**

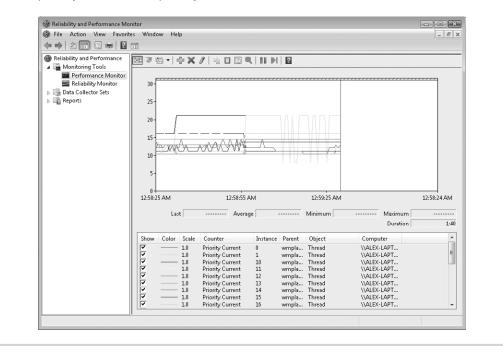
We are now going to perform the same experiment as the prior one but without disabling the MMCSS service. In addition, we'll take a look at the Performance tool to check the priority of the Windows Media Player threads.

- Run Windows Media Player (other playback programs may not yet take advantage of the API calls required to register with MMCSS) and begin playing some audio content.
- If you have a multiprocessor machine, be sure to set the affinity of the Wmplayer.exe process so that it only runs on one CPU (since we'll be using only one CPUSTRES worker thread).
- **3.** Start the Performance tool by selecting Programs from the Start menu and then selecting Reliability And Performance Monitor from the Administrative Tools menu. Click on the Performance Monitor entry under Monitoring Tools.
- **4.** Click the Add Counter toolbar button (or press Ctrl+I) to bring up the Add Counters dialog box.
- 5. Select the Thread object, and then select the % Processor Time counter.
- **6.** In the Instances box, select <All instances>, and then click Search. Scroll down until you see Wmplayer, and then select all its threads. Click the Add button, and then click OK.
- **7.** As in the previous experiment, select Properties from the Action menu. Change the Vertical Scale Maximum to 31, set the interval to Sample Every *N* Seconds in the Graph Elements area, and click OK.

You should see one or more priority 21 threads inside Wmplayer, which will be constantly running unless there is a higher-priority thread requiring the CPU after they are dropped to the Exhausted category.

- 8. Run Cpustres, and set the activity level of Thread 1 to Maximum.
- **9.** Raise the priority of Thread 1 from Normal to Time Critical.
- **10.** You should notice the system slowing down considerably, but the music playback will continue. Every so often, you'll be able to get back some responsiveness from the rest of the system. Use this time to stop Cpustres.

**11.** If the Performance tool was unable to capture data during the time Cpustres ran, run it again, but use Highest instead of Time Critical. This change will slow down the system less, but it still requires boosting from MMCSS, and, because once the multimedia thread is put in the Exhausted category, there will always be a higher priority thread requesting the CPU (CPUSTRES), you should notice Wmplayer's priority 21 thread drop every so often, as shown here.



MMCSS's functionality does not stop at simple priority boosting, however. Because of the nature of network drivers on Windows and the NDIS stack, DPCs are quite common mechanisms for delaying work after an interrupt has been received from the network card. Because DPCs run at an IRQL level higher than user-mode code (see Chapter 3 for more information on DPCs and IRQLs), long-running network card driver code could still interrupt media playback during network transfers, or when playing a game for example.

Therefore, MMCSS also sends a special command to the network stack, telling it to throttle network packets during the duration of the media playback. This throttling is designed to maximize playback performance, at the cost of some small loss in network throughput (which would not be noticeable for network operations usually performed during playback, such as playing an online game). The exact mechanisms behind it do not belong to any area of the scheduler, so we will leave them out of this description.



**Note** The original implementation of the network throttling code had some design issues causing significant network throughput loss on machines with 1000 Mbit network adapters, especially if multiple adapters were present on the system (a common feature of midrange motherboards). This issue was analyzed by the MMCSS and networking teams at Microsoft and later fixed.

## **Multiprocessor Systems**

On a uniprocessor system, scheduling is relatively simple: the highest-priority thread that wants to run is always running. On a multiprocessor system, it is more complex, as Windows attempts to schedule threads on the most optimal processor for the thread, taking into account the thread's preferred and previous processors, as well as the configuration of the multiprocessor system. Therefore, while Windows attempts to schedule the highest-priority runnable threads on all available CPUs, it only guarantees to be running the (single) highest-priority thread somewhere.

Before we describe the specific algorithms used to choose which threads run where and when, let's examine the additional information Windows maintains to track thread and processor state on multiprocessor systems and the two different types of multiprocessor systems supported by Windows (hyperthreaded, multicore, and NUMA).

#### Multiprocessor Considerations in the Dispatcher Database

In addition to the ready queues and the ready summary, Windows maintains two bitmasks that track the state of the processors on the system. (How these bitmasks are used is explained in the upcoming section "Multiprocessor Thread-Scheduling Algorithms".) Following are the two bitmasks that Windows maintains:

- The active processor mask (KeActiveProcessors), which has a bit set for each usable processor on the system (This might be less than the number of actual processors if the licensing limits of the version of Windows running supports less than the number of available physical processors.)
- The *idle summary* (*KildleSummary*), in which each set bit represents an idle processor

Whereas on uniprocessor systems, the dispatcher database is locked by raising IRQL to both DPC/dispatch level and Synch level, on multiprocessor systems more is required, because each processor could, at the same time, raise IRQL and attempt to operate on the dispatcher database. (This is true for any systemwide structure accessed from high IRQL.) (See Chapter 3 for a general description of kernel synchronization and spinlocks.)

Because on a multiprocessor system one processor might need to modify another processor's per-CPU scheduling data structures (such as inserting a thread that would like to run on a certain processor), these structures are synchronized by using a new per-PRCB queued spinlock, which is held at IRQL SYNCH\_LEVEL. (See Table 5-20 for the various values of SYNCH\_LEVEL.) Thus, thread selection can occur while locking only an individual processor's PRCB, in contrast to doing this on Windows XP, where the systemwide dispatcher spinlock had to be held.

<b>~</b> =	
СРИ Туре	IRQL
Systems running on x86	27
Systems running on x64	12
Systems running on IA64	12

#### TABLE 5-20 IRQL SYNCH\_LEVEL on Multiprocessor Systems

There is also a per-CPU list of threads in the deferred ready state. These represent threads that are ready to run but have not yet been readied for execution; the actual ready operation has been deferred to a more appropriate time. Because each processor manipulates only its own per-processor deferred ready list, this list is not synchronized by the PRCB spinlock. The deferred ready thread list is processed before exiting the thread dispatcher, before performing a context switch, and after processing a DPC. Threads on the deferred ready list are either dispatched immediately or are moved to the per-processor ready queue for their priority level.

Note that the systemwide dispatcher spinlock still exists and is used, but it is held only for the time needed to modify systemwide state that might affect which thread runs next. For example, changes to synchronization objects (mutexes, events, and semaphores) and their wait queues require holding the dispatcher lock to prevent more than one processor from changing the state of such objects (and the consequential action of possibly readying threads for execution). Other examples include changing the priority of a thread, timer expiration, and swapping of thread kernel stacks.

Thread context switching is also synchronized by using a finer-grained per-thread spinlock, whereas in Windows XP context switching was synchronized by holding a systemwide context swap spinlock.

#### Hyperthreaded and Multicore Systems

As described in the "Symmetric Multiprocessing" section in Chapter 2, Windows supports hyperthreaded and multicore multiprocessor systems in two primary ways:

- 1. Logical processors as well as per-package cores do not count against physical processor licensing limits. For example, Windows Vista Home Basic, which has a licensed processor limit of 1, will use all four cores on a single processor system.
- 2. When choosing a processor for a thread, if there is a physical processor with all logical processors idle, a logical processor from that physical processor will be selected, as opposed to choosing an idle logical processor on a physical processor that has another logical processor running a thread.

1kd> 1cm+



## **EXPERIMENT: Viewing Hyperthreading Information**

You can examine the information Windows maintains for hyperthreaded processors using the *!smt* command in the kernel debugger. The following output is from a dual-processor hyperthreaded Xeon system (four logical processors):

SMT Summary:					
KeActivePro	cessors:	****	(000000f)		
KiIdle	Summary:	_***	(000000e)		
No PRCB Se	et Master	SMT Set		#LP	IAID
0 ffdff120 Ma	aster	*_*	(0000005)	2	00
1 f771f120 Ma	aster	_*_*	(000000a)	2	06
2 f7727120 ff	dff120	*_*	(0000005)	2	01
3 f772f120 f7	71f120	_*_*	(000000a)	2	07

Number of licensed physical processors: 2

Logical processors 0 and 1 are on separate physical processors (as indicated by the term "Master").

#### **NUMA Systems**

Another type of multiprocessor system supported by Windows is one with a nonuniform memory access (NUMA) architecture. In a NUMA system, processors are grouped together in smaller units called nodes. Each node has its own processors and memory and is connected to the larger system through a cache-coherent interconnect bus. These systems are called "nonuniform" because each node has its own local high-speed memory. While any processor in any node can access all of memory, node-local memory is much faster to access.

The kernel maintains information about each node in a NUMA system in a data structure called KNODE. The kernel variable *KeNodeBlock* is an array of pointers to the KNODE structures for each node. The format of the KNODE structure can be shown using the *dt* command in the kernel debugger, as shown here:

```
lkd> dt nt!_knode
nt!_KNODE
+0x000 PagedPoolSListHead : _SLIST_HEADER
+0x008 NonPagedPoolSListHead : [3] _SLIST_HEADER
+0x020 PfnDereferenceSListHead : _SLIST_HEADER
+0x028 ProcessorMask : Uint4B
+0x02c Color : UChar
+0x02d Seed : UChar
+0x02e NodeNumber : UChar
+0x02f Flags : _flags
+0x030 MmShiftedColor : Uint4B
+0x034 FreeCount : [2] Uint4B
+0x03c PfnDeferredList : Ptr32 _SINGLE_LIST_ENTRY
+0x040 CachedKernelStacks : _CACHED_KSTACK_LIST
```



#### **EXPERIMENT: Viewing NUMA Information**

You can examine the information Windows maintains for each node in a NUMA system using the *!numa* command in the kernel debugger. The following partial output is from a 32-processor NUMA system by NEC with 4 processors per node:

```
21: kd> !numa
NUMA Summarv:
_____
Number of NUMA nodes : 8
Number of Processors : 32
MmAvailablePages : 0x00F70D2C
(0000000fffffff)
NODE 0 (E0000008428AE00):
  ProcessorMask : ****------
  Color : 0x0000000
  MmShiftedColor : 0x0000000
  Seed : 0x0000000
  Zeroed Page Count: 0x0000000001CF330
  Free Page Count : 0x00000000000000
NODE 1 (E00001597A9A2200):
  ProcessorMask : ----****------
  Color : 0x0000001
  MmShiftedColor : 0x00000040
  Seed : 0x0000006
  Zeroed Page Count: 0x0000000001F77A0
  Free Page Count : 0x000000000000004
The following partial output is from a 64-processor NUMA system from Hewlett-
Packard with 4 processors per node:
26: kd> !numa
NUMA Summary:
_____
Number of NUMA nodes : 16
Number of Processors : 64
MmAvailablePages : 0x03F55E67
(fffffffffffffffff)
NODE 0 (E00000084261900):
  ProcessorMask : ****-----
  Color : 0x0000000
  MmShiftedColor : 0x0000000
  Seed : 0x0000001
  Zeroed Page Count: 0x000000003F4430
  Free Page Count : 0x00000000000000
```

):
****
x0000001
x0000040
x0000007
x000000003ED59A
x0000000000000
- x x x x x

Applications that want to gain the most performance out of NUMA systems can set the affinity mask to restrict a process to the processors in a specific node. This information can be obtained using the functions listed in Table 5-21. Functions that can alter thread affinity are listed in Table 5-13.

TABLE 5-21 NUMA-Related Functions

Function	Description
GetNumaHighestNodeNumber	Retrieves the node that currently has the highest number.
GetNumaNodeProcessorMask	Retrieves the processor mask for the specified node.
GetNumaProximityNode	Returns the NUMA node number for the given proximity ID.
GetNumaProcessorNode	Retrieves the node number for the specified processor.

How the scheduling algorithms take into account NUMA systems will be covered in the upcoming section "Multiprocessor Thread-Scheduling Algorithms" (and the optimizations in the memory manager to take advantage of node-local memory are covered in Chapter 9).

## Affinity

Each thread has an *affinity mask* that specifies the processors on which the thread is allowed to run. The thread affinity mask is inherited from the process affinity mask. By default, all processes (and therefore all threads) begin with an affinity mask that is equal to the set of active processors on the system—in other words, the system is free to schedule all threads on any available processor.

However, to optimize throughput and/or partition workloads to a specific set of processors, applications can choose to change the affinity mask for a thread. This can be done at several levels:

- Calling the *SetThreadAffinityMask* function to set the affinity for an individual thread
- Calling the SetProcessAffinityMask function to set the affinity for all the threads in a process. Task Manager and Process Explorer provide a GUI to this function if you right-click a process and choose Set Affinity. The Psexec tool (from Sysinternals) provides a command-line interface to this function. (See the -a switch.)

- By making a process a member of a job that has a jobwide affinity mask set using the SetInformationJobObject function (Jobs are described in the upcoming "Job Objects" section.)
- By specifying an affinity mask in the image header when compiling the application (For more information on the detailed format of Windows images, search for "Portable Executable and Common Object File Format Specification" on www.microsoft.com.)

You can also set the "uniprocessor" flag for an image (at compile time). If this flag is set, the system chooses a single processor at process creation time and assigns that as the process affinity mask, starting with the first processor and then going round-robin across all the processors. For example, on a dual-processor system, the first time you run an image marked as uniprocessor, it is assigned to CPU 0; the second time, CPU 1; the third time, CPU 0; the fourth time, CPU 1; and so on. This flag can be useful as a temporary workaround for programs that have multithreaded synchronization bugs that, as a result of race conditions, surface on multiprocessor systems but that don't occur on uniprocessor systems. (This has actually saved the authors of this book on two different occasions.)



## **EXPERIMENT: Viewing and Changing Process Affinity**

In this experiment, you will modify the affinity settings for a process and see that process affinity is inherited by new processes:

- 1. Run the command prompt (Cmd.exe).
- 2. Run Task Manager or Process Explorer, and find the Cmd.exe process in the process list.
- **3.** Right-click the process, and select Affinity. A list of processors should be displayed. For example, on a dual-processor system you will see this:



- **4.** Select a subset of the available processors on the system, and click OK. The process's threads are now restricted to run on the processors you just selected.
- 5. Now run Notepad.exe from the command prompt (by typing Notepad.exe).
- **6.** Go back to Task Manager or Process Explorer and find the new Notepad process. Right-click it, and choose Affinity. You should see the same list of processors you chose for the command prompt process. This is because processes inherit their affinity settings from their parent.

#### 440 Windows Internals, Fifth Edition

Windows won't move a running thread that could run on a different processor from one CPU to a second processor to permit a thread with an affinity for the first processor to run on the first processor. For example, consider this scenario: CPU 0 is running a priority 8 thread that can run on any processor, and CPU 1 is running a priority 4 thread that can run on any processor. A priority 6 thread that can run on only CPU 0 becomes ready. What happens? Windows won't move the priority 8 thread from CPU 0 to CPU 1 (preempting the priority 4 thread) so that the priority 6 thread can run; the priority 6 thread has to wait.

Therefore, changing the affinity mask for a process or a thread can result in threads getting less CPU time than they normally would, as Windows is restricted from running the thread on certain processors. Therefore, setting affinity should be done with extreme care—in most cases, it is optimal to let Windows decide which threads run where.

#### Ideal and Last Processor

Each thread has two CPU numbers stored in the kernel thread block:

- Ideal processor, or the preferred processor that this thread should run on
- *Last processor,* or the processor on which the thread last ran

The ideal processor for a thread is chosen when a thread is created using a seed in the process block. The seed is incremented each time a thread is created so that the ideal processor for each new thread in the process will rotate through the available processors on the system. For example, the first thread in the first process on the system is assigned an ideal processor of 0. The second thread in that process is assigned an ideal processor of 1. However, the next process in the system has its first thread's ideal processor set to 1, the second to 2, and so on. In that way, the threads within each process are spread evenly across the processors.

Note that this assumes the threads within a process are doing an equal amount of work. This is typically not the case in a multithreaded process, which normally has one or more house-keeping threads and then a number of worker threads. Therefore, a multithreaded application that wants to take full advantage of the platform might find it advantageous to specify the ideal processor numbers for its threads by using the *SetThreadIdealProcessor* function.

On hyperthreaded systems, the next ideal processor is the first logical processor on the next physical processor. For example, on a dual-processor hyperthreaded system with four logical processors, if the ideal processor for the first thread is assigned to logical processor 0, the second thread would be assigned to logical processor 2, the third thread to logical processor 1, the fourth thread to logical process 3, and so forth. In this way, the threads are spread evenly across the physical processors.

On NUMA systems, when a process is created, an ideal node for the process is selected. The first process is assigned to node 0, the second process to node 1, and so on. Then, the ideal processors for the threads in the process are chosen from the process's ideal node. The ideal

processor for the first thread in a process is assigned to the first processor in the node. As additional threads are created in processes with the same ideal node, the next processor is used for the next thread's ideal processor, and so on.

#### **Dynamic Processor Addition and Replacement**

As we've seen, developers can fine-tune which threads are allowed to (and in the case of the ideal processor, *should*) run on which processor. This works fine on systems that have a constant number of processors during their run time (for example, desktop machines require shutting down the computer to make any sort of hardware changes to the processor or their count).

Today's server systems, however, cannot afford the downtime that CPU replacement or addition normally requires. In fact, one of the times when adding a CPU is required for a server is at times of high load that is above what the machine can support at its current level of performance. Having to shut down the server during a period of peak usage would defeat the purpose. To meet this requirement, the latest generation of server motherboards and systems support the addition of processors (as well as their replacement) while the machine is still running. The ACPI BIOS and related hardware on the machine have been specifically built to allow and be aware of this need, but operating system participation is required for full support.

Dynamic processor support is provided through the HAL, which will notify the kernel of a new processor on the system through the function *KeStartDynamicProcessor*. This routine does similar work to that performed when the system detects more than one processor at startup and needs to initialize the structures related to them. When a dynamic processor is added, a variety of system components perform some additional work. For example, the memory manager allocates new pages and memory structures optimized for the CPU. It also initializes a new DPC kernel stack while the kernel initializes the Global Descriptor Table (GDT), the Interrupt Descriptor Table ( IDT), the processor control region (PCR), the processor control block (PRCB), and other related structures for the processor.

Other executive parts of the kernel are also called, mostly to initialize the per-processor lookaside lists for the processor that was added. For example, the I/O manager, the executive lookaside list code, the cache manager, and the object manager all use per-processor lookaside lists for their frequently allocated structures.

Finally, the kernel initializes threaded DPC support for the processor and adjusts exported kernel variables to report the new processor. Different memory manager masks and process seeds based on processor counts are also updated, and processor features need to be updated for the new processor to match the rest of the system (for example, enabling virtualization support on the newly added processor). The initialization sequence completes with the notification to the Windows Hardware Error Architecture (WHEA) component that a new processor is online.

#### 442 Windows Internals, Fifth Edition

The HAL is also involved in this process. It is called once to start the dynamic processor after the kernel is aware of it, and it is called again after the kernel has finished initialization of the processor. However, these notifications and callbacks only make the kernel aware and respond to processor changes. Although an additional processor increases the throughput of the kernel, it does nothing to help drivers.

To handle drivers, the system has a new default executive callback, the processor add callback, that drivers can register with for notifications. Similar to the callbacks that notify drivers of power state or system time changes, this callback allows driver code to, for example, create a new worker thread if desirable so that it can handle more work at the same time.

Once drivers are notified, the final kernel component called is the Plug and Play manager, which adds the processor to the system's device node and rebalances interrupts so that the new processor can handle interrupts that were already registered for other processors. Unfortunately, until now, CPU-hungry applications have still been left out of this process, but Windows Server 2008 and Windows Vista Service Pack 1 have improved the process to allow applications to be able to take advantage of newer processors as well.

However, a sudden change of affinity can have potentially breaking changes for a running application (especially when going from a single-processor to a multiprocessor environment) through the appearance of potential race conditions or simply misdistribution of work (since the process might have calculated the perfect ratios at startup, based on the number of CPUs it was aware of). As a result, applications do not take advantage of a dynamically added processor by default—they must request it.

The Windows APIs SetProcessAffinityUpdateMode and QueryProcessAffinityMode (which use the undocumented NtSet/QueryInformationProcess system call) tell the process manager that these applications should have their affinity updated (by setting the AffinityUpdateEnable flag in EPROCESS), or that they do not want to deal with affinity updates (by setting the AffinityPermanent flag in EPROCESS). Once an application has told the system that its affinity is permanent, it cannot later change its mind and request affinity updates, so this is a onetime change.

As part of *KeStartDynamicProcessor*, a new step has been added after interrupts are rebalanced, which is to call the process manager to perform affinity updates through *PsUpdateActiveProcessAffinity*. Some Windows core processes and services already have affinity updates enabled, while third-party software will need to be recompiled to take advantage of the new API call. The System process, Svchost processes, and Smss are all compatible with dynamic processor addition.

# Multiprocessor Thread-Scheduling Algorithms

Now that we've described the types of multiprocessor systems supported by Windows as well as the thread affinity and ideal processor settings, we're ready to examine how this

information is used to determine which threads run where. There are two basic decisions to describe:

- Choosing a processor for a thread that wants to run
- Choosing a thread on a processor that needs something to do

#### Choosing a Processor for a Thread When There Are Idle Processors

When a thread becomes ready to run, Windows first tries to schedule the thread to run on an idle processor. If there is a choice of idle processors, preference is given first to the thread's ideal processor, then to the thread's previous processor, and then to the currently executing processor (that is, the CPU on which the scheduling code is running).

To select the best idle processor, Windows starts with the set of idle processors that the thread's affinity mask permits it to run on. If the system is NUMA and there are idle CPUs in the node containing the thread's ideal processor, the list of idle processors is reduced to that set. If this eliminates all idle processors, the reduction is not done. Next, if the system is running hyperthreaded processors and there is a physical processor with all logical processors idle, the list of idle processors is reduced to that set. If that results in an empty set of processors, the reduction is not done.

If the current processor (the processor trying to determine what to do with the thread that wants to run) is in the remaining idle processor set, the thread is scheduled on it. If the current processor is not in the remaining set of idle processors, it is a hyperthreaded system, and there is an idle logical processor on the physical processor containing the ideal processor for the thread, the idle processors are reduced to that set. If not, the system checks whether there are any idle logical processors on the physical processor containing the thread's previous processor. If that set is nonzero, the idle processors are reduced to that list. Finally, the lowest numbered CPU in the remaining set is selected as the processor to run the thread on.

Once a processor has been selected for the thread to run on, that thread is put in the standby state and the idle processor's PRCB is updated to point to this thread. When the idle loop on that processor runs, it will see that a thread has been selected to run and will dispatch that thread.

#### Choosing a Processor for a Thread When There Are No Idle Processors

If there are no idle processors when a thread wants to run, Windows compares the priority of the thread running (or the one in the standby state) on the thread's ideal processor to determine whether it should preempt that thread.

If the thread's ideal processor already has a thread selected to run next (waiting in the standby state to be scheduled) and that thread's priority is less than the priority of the thread being readied for execution, the new thread preempts that first thread out of the standby

#### 444 Windows Internals, Fifth Edition

state and becomes the next thread for that CPU. If there is already a thread running on that CPU, Windows checks whether the priority of the currently running thread is less than the thread being readied for execution. If so, the currently running thread is marked to be preempted and Windows queues an interprocessor interrupt to the target processor to preempt the currently running thread in favor of this new thread.

**Note** Windows doesn't look at the priority of the current and next threads on all the CPUs—just on the one CPU selected as just described. If no thread can be preempted on that one CPU, the new thread is put in the ready queue for its priority level, where it awaits its turn to get scheduled. Therefore, Windows does not guarantee to be running all the highest-priority threads, but it will always run the highest-priority thread.

If the ready thread cannot be run right away, it is moved into the ready state where it awaits its turn to run. Note that threads are always put on their ideal processor's per-processor ready queues.

#### Selecting a Thread to Run on a Specific CPU

Because each processor has its own list of threads waiting to run on that processor, when a thread finishes running, the processor can simply check its per-processor ready queue for the next thread to run. If the per-processor ready queues are empty, the idle thread for that processor is scheduled. The idle thread then begins scanning other processor's ready queues for threads it can run. Note that on NUMA systems, the idle thread first looks at processors on its node before looking at other nodes' processors.

# **CPU Rate Limits**

As part of the new hard quota management system added in Windows Vista (which builds on previous quota support present since the first version of Windows NT, but adds hard limits instead of soft hints), support for limiting CPU usage was added to the system in three different ways: per-session, per-user, or per-system. Unfortunately, information on enabling these new limits has not yet been documented, and no tool that is part of the operating system allows you to set these limits: you must modify the registry settings manually. Because all the quotas—save one—are memory quotas, we will cover those in Chapter 9, which deals with the memory manager, and focus our attention on the CPU rate limit.

The new quota system can be accessed through the registry key HKLM\SYSTEM\Current-ControlSet\Control\Session Manager\QuotaSystem, as well as through the standard *NtSet-InformationProcess* system call. CPU rate limits can therefore be set in one of three ways:

By creating a new value called CpuRateLimit and entering the rate information.

- By creating a new key with the security ID (SID) of the account you want to limit, and creating a CpuRateLimit value inside that key.
- By calling *NtSetInformationProcess* and giving it the process handle of the process to limit and the CPU rate limiting information.

In all three cases, the CPU rate limit data is not a straightforward value; it is based on a compressed bitfield, documented in the WDK as part of the RATE\_QUOTA\_LIMIT structure. The bottom four bits define the *rate phase*, which can be expressed either as one, two, or three seconds—this value defines how often the rate limiting should be applied and is called the PS\_RATE\_PHASE. The rest of the bits are used for the actual rate, as a value representing a percentage of maximum CPU usage. Because any number from 0 to 100 can be represented with only 7 bits, the rest of the bits are unused. Therefore, a rate limit of 40 percent every 2 seconds would be defined by the value 0x282, or 101000 0010 in binary.

The process manager, which is responsible for enforcing the CPU rate limit, uses a variety of system mechanisms to do its job. First of all, rate limiting is able to reliably work because of the CPU cycle count improvements discussed earlier, which allow the process manager to accurately determine how much CPU time a process has taken and know whether the limit should be enforced. It then uses a combination of DPC and APC routines to throttle down DPC and APC CPU usage, which are outside the direct control of user-mode developers but still result in CPU usage in the system (in the case of a systemwide CPU rate limit).

Finally, the main mechanism through which rate limiting works is by creating an artificial wait on a kernel gate object (making the thread uniquely bound to this object and putting it in a wait state, which does not consume CPU cycles). This mechanism operates through the normal routine of an APC object queued to the thread or threads inside the process currently responsible for the work. The gate is signaled by an internal worker thread inside the process manager responsible for replenishment of the CPU usage, which is queued by a DPC responsible for replenishing systemwide CPU usage requests.

# **Job Objects**

A *job object* is a nameable, securable, shareable kernel object that allows control of one or more processes as a group. A job object's basic function is to allow groups of processes to be managed and manipulated as a unit. A process can be a member of only one job object. By default, its association with the job object can't be broken and all processes created by the process and its descendents are associated with the same job object as well. The job object also records basic accounting information for all processes associated with the job and for all processes that were associated with the job but have since terminated. Table 5-22 lists the Windows functions to create and manipulate job objects.

Function	Description
CreateJobObject	Creates a job object (with an optional name)
OpenJobObject	Opens an existing job object by name
AssignProcessToJobObject	Adds a process to a job
TerminateJobObject	Terminates all processes in a job
SetInformationJobObject	Sets limits
QueryInformationJobObject	Retrieves information about the job, such as CPU time, page fault count, number of processes, list of process IDs, quotas or limits, and security limits

#### TABLE 5-22 Windows API Functions for Jobs

The following are some of the CPU-related and memory-related limits you can specify for a job:

- Maximum number of active processes Limits the number of concurrently existing processes in the job.
- Jobwide user-mode CPU time limit Limits the maximum amount of user-mode CPU time that the processes in the job can consume (including processes that have run and exited). Once this limit is reached, by default all the processes in the job will be terminated with an error code and no new processes can be created in the job (unless the limit is reset). The job object is signaled, so any threads waiting for the job will be released. You can change this default behavior with a call to *EndOfJobTimeAction*.
- Per-process user-mode CPU time limit Allows each process in the job to accumulate only a fixed maximum amount of user-mode CPU time. When the maximum is reached, the process terminates (with no chance to clean up).
- Job scheduling class Sets the length of the time slice (or quantum) for threads in processes in the job. This setting applies only to systems running with long, fixed quantums (the default for Windows Server systems). The value of the job-scheduling class determines the quantum as shown here:

Scheduling Class	Quantum Units
0	6
1	12
2	18
3	24
4	30
5	36
6	42
7	48
8	54
9	Infinite if real-time; 60 otherwise

- Job processor affinity Sets the processor affinity mask for each process in the job. (Individual threads can alter their affinity to any subset of the job affinity, but processes can't alter their process affinity setting.)
- Job process priority class Sets the priority class for each process in the job. Threads can't increase their priority relative to the class (as they normally can). Attempts to increase thread priority are ignored. (No error is returned on calls to *SetThreadPriority*, but the increase doesn't occur.)
- Default working set minimum and maximum Defines the specified working set minimum and maximum for each process in the job. (This setting isn't jobwide—each process has its own working set with the same minimum and maximum values.)
- Process and job committed virtual memory limit Defines the maximum amount of virtual address space that can be committed by either a single process or the entire job.

Jobs can also be set to queue an entry to an I/O completion port object, which other threads might be waiting for, with the Windows *GetQueuedCompletionStatus* function.

You can also place security limits on processes in a job. You can set a job so that each process runs under the same jobwide access token. You can then create a job to restrict processes from impersonating or creating processes that have access tokens that contain the local administrator's group. In addition, you can apply security filters so that when threads in processes contained in a job impersonate client threads, certain privileges and security IDs (SIDs) can be eliminated from the impersonation token.

Finally, you can also place user-interface limits on processes in a job. Such limits include being able to restrict processes from opening handles to windows owned by threads outside the job, reading and/or writing to the clipboard, and changing the many user-interface system parameters via the Windows *SystemParametersInfo* function.



#### **EXPERIMENT: Viewing the Job Object**

You can view named job objects with the Performance tool. (See the Job Object and Job Object Details performance objects.) You can view unnamed jobs with the kernel debugger *!job* or *dt nt!\_ejob* commands.

To see whether a process is associated with a job, you can use the kernel debugger *!process* command or Process Explorer. Follow these steps to create and view an unnamed job object:

 From the command prompt, use the *runas* command to create a process running the command prompt (Cmd.exe). For example, type **runas /user:<domain>\ username> cmd**. You'll be prompted for your password. Enter your password, and a Command Prompt window will appear. The Windows service that executes runas commands creates an unnamed job to contain all processes (so that it can terminate these processes at logoff time).

- **2.** From the command prompt, run Notepad.exe.
- **3.** Then run Process Explorer and notice that the Cmd.exe and Notepad.exe processes are highlighted as part of a job. (You can configure the colors used to highlight processes that are members of a job by clicking Options, Configure Highlighting.) Here is a screen shot showing these two processes:

e <u>O</u> ptions <u>V</u> iew <u>P</u> rocess I					
	× 🗛 🌚 📕	~^	Å		
DCess	PID CPU CS	witch Delta Description	Company Name	Integrity	
CPUSTRES.EXE	464	CpuStrese MFC Application		High	
cnd.exe	1680	Windows Command Processor	Microsoft Corporation	High	
za cmd.exe	1596	Windows Command Processor	Microsoft Corporation	High	
notepad.exe	648	Notepad	Microsoft Corporation	High	

- **4.** Double-click either the Cmd.exe or Notepad.exe process to bring up the process properties. You will see a Job tab in the process properties dialog box.
- **5.** Click the Job tab to view the details about the job. In this case, there are no quotas associated with the job, but there are two member processes:

Image	Performance	Performanc		Threads
TCP/IP	Security	Environment	Job	Strings
Job Name:				
<unnamed j<="" td=""><td>ob&gt;</td><td></td><td></td><td></td></unnamed>	ob>			
Processes in .	Job:			
Process	PID			
cmd.exe	1596			
notepad.exe	648			
Job Limits:				
Limit	Value			
			OK	Cancel
			<u>o</u> k	<u>C</u> ancel

6. Now run the kernel debugger on the live system, display the process list with *!process*, and find the recently created process running Cmd.exe. Then display the process block by using *!process <process ID>*, find the address of the job object, and finally display the job object with the *!job* command. Here's some partial debugger output of these commands on a live system:

```
1kd> !process 0 0
   **** NT ACTIVE PROCESS DUMP ****
  PROCESS 8567b758 SessionId: 0 Cid: 0fc4
                                             Peb: 7ffdf000 ParentCid: 00b0
      DirBase: 1b3fb000 ObjectTable: e18dd7d0 HandleCount: 19.
      Image: Cmd.exe
  PROCESS 856561a0 SessionId: 0 Cid: 0d70
                                             Peb: 7ffdf000 ParentCid: 0fc4
      DirBase: 2e341000 ObjectTable: e19437c8 HandleCount: 16.
      Image: Notepad.exe
  1kd> !process 0fc4
  Searching for Process with Cid == fc4
  PROCESS 8567b758 SessionId: 0 Cid: 0fc4
                                             Peb: 7ffdf000 ParentCid: 00b0
      DirBase: 1b3fb000 ObjectTable: e18dd7d0 HandleCount: 19.
      Image: Cmd.exe
      BasePriority
                                      8
      Job
                                      85557988
  lkd> !job 85557988
  Job at 85557988
    TotalPageFaultCount
                            0
    TotalProcesses
                            2
    ActiveProcesses
                            2
    TotalTerminatedProcesses 0
    LimitFlags
                           0
    MinimumWorkingSetSize
                            0
    MaximumWorkingSetSize 0
                          0
    ActiveProcessLimit
    PriorityClass
                            0
                          0
    UIRestrictionsClass
    SecurityLimitFlags
                            0
    Token
                            00000000
7. Finally, use the dt command to display the job object and notice the additional
  fields shown about the job:
  1kd> dt nt!_ejob 85557988
  nt!_EJOB
     +0x000 Event
                          : KEVENT
     +0x010 JobLinks : _LIST_ENTRY [ 0x81d09478 - 0x87f55030 ]
     +0x018 ProcessListHead : _LIST_ENTRY [ 0x87a08dd4 - 0x8679284c ]
     +0x020 JobLock : _ERESOURCE
```

+0x058 TotalUserTime : \_LARGE\_INTEGER 0x0

```
+0x060 TotalKernelTime : _LARGE_INTEGER 0x0
+0x068 ThisPeriodTotalUserTime : _LARGE_INTEGER 0x0
+0x070 ThisPeriodTotalKernelTime : _LARGE_INTEGER 0x0
+0x078 TotalPageFaultCount : 0
+0x07c TotalProcesses : 2
+0x080 ActiveProcesses : 2
+0x084 TotalTerminatedProcesses : 0
+0x088 PerProcessUserTimeLimit : _LARGE_INTEGER 0x0
+0x090 PerJobUserTimeLimit : _LARGE_INTEGER 0x0
+0x098 LimitFlags
                   : 0
+0x09c MinimumWorkingSetSize : 0
+0x0a0 MaximumWorkingSetSize : 0
+0x0a4 ActiveProcessLimit : 0
+0x0a8 Affinity : 0
+0x0ac PriorityClass : 0 ''
+0x0b0 AccessState : (null)
+0x0b4 UIRestrictionsClass : 0
+0x0b8 EndOfJobTimeAction : 0
+0x0bc CompletionPort : 0x87e3d2e8
+0x0c0 CompletionKey : 0x07a89508
+0x0c4 SessionId
                     : 1
+0x0c8 SchedulingClass : 5
+0x0d0 ReadOperationCount : 0
+0x0d8 WriteOperationCount : 0
+0x0e0 OtherOperationCount : 0
+0x0e8 ReadTransferCount : 0
+0x0f0 WriteTransferCount : 0
+0x0f8 OtherTransferCount : 0
+0x100 ProcessMemoryLimit : 0
+0x104 JobMemoryLimit : 0
+0x108 PeakProcessMemoryUsed : 0x19e
+0x10c PeakJobMemoryUsed : 0x2ed
+0x110 CurrentJobMemoryUsed : 0x2ed
+0x114 MemoryLimitsLock : _EX_PUSH_LOCK
+0x118 JobSetLinks : _LIST_ENTRY [ 0x8575cff0 - 0x8575cff0 ]
+0x120 MemberLevel
                     : 0
+0x124 JobFlags
                      : 0
```

# Conclusion

In this chapter, we've examined the structure of processes and threads and jobs, seen how they are created, and looked at how Windows decides which threads should run and for how long.

In the next chapter we'll look at a part of the system that's received more attention in the last few years than ever before, Windows security.

# Index

## Symbols and Numbers

! commands. See kernel debugger commands lanalyze command, 1149 lapic command, 91 !devhandles command, 155-156 !devstack command, 579 !drvobj command, 671 lexqueue command, 200 Igflag command, 202 !handle command, 133, 154 !htrace command, 156 lidt command, 88-89, 102 lioapic command, 91 !irp command, 1145–1147 lirgl command, 95 !locks command, 191 Inuma command, 437 lobject command, 144, 489, 552-553 lobtrace command, 156 !pcr command, 62-64, 95 !pic command, 91 !process command data displayed by, 345 identifying processes with, 144 job process associations, displaying, 447-449 process page directory physical addresses, 765 running processes, viewing all, 1144 Iglocks command, 176 !ready command, 391 !reg dumppool, 273 !reg findkcb, 278 !reg hivelist, 274 !reg kcb, 278 !reg openkeys, 278 !thread command, 376, 569 !timer command, 109 lvm command memory data listed by, 703 memory exhaustion, checking for, 1145 !wsle command, 830 .NET Framework components, 3 32-bit emulation on 64-bit Windows. See Wow64 3DES (Triple-DES), 990-991

64-bit Windows versions (x64) address space layouts, 745-746 address spaces, 15 CMPXCHG16B processor instruction issue, 749-750 execution prevention, 714 Itanium versions. See IA64 CPUs kernel mode code signing, 17 memory and processor support, table of, 44-45 physical memory limits for, 818-819 process size limitations, 699 singly linked lists issue, 749-751 technologies supported by, 38 UAC virtualization disabled for applications, 522 virtual addressing limitations, 749-751 x64 address translation, 773

## A

AAM (Admin Approval Mode), 528-533 AcceptEx function, 1008 access checks AccessCheck. See AccessCheck tool default security, 460 discretionary. See discretionary access checks events causing, 459-460 file object security, 460 integrity levels, 464-473 mandatory policies, 473 masks. See access masks mechanics of, 459-461 ObCheckObjectAccess function for, 459-460 ordering of ACEs, 497 referencing events causing, 460 SeAccessCheck function, 460 SIDs for. 461-464 tokens. See tokens user-mode checks, 461 access control access-denied errors, 909 ACEs. See ACEs (access control entries) ACLs. See ACLs (access control lists)

checks. See access checks desired access rights, 157, 1158 determining for objects, 492-501 discretionary. See discretionary access control effective permissions, 500 entries. See ACEs (access control entries) lists. See ACLs (access control lists) mandatory integrity control, 22 masks. See access masks object access checks. See access checks owner rights of objects, 495-497 privileged, 22 protected processes, 346-348 security descriptors for. See security descriptors stop codes from violations, 1122 tokens. See tokens types of, 22 user logon test for, 518 access faults, page. See page faults access masks algorithm for applying, 496-497 DACL algorithm, role in, 495 defined, 486-487 granted-access masks, 495 protected processes, table for, 347 access tokens. See tokens AccessCheck tool object access, displaying, 158 object integrity levels, viewing, 472-473 security descriptors, viewing, 488 account rights defined, 501 displaying, 501 functions for changing, 503 mechanism for, 502-503 table of user rights, 503 accounts HKLM\SAM subkey, 258 local service account, 288, 291 local system. See local system accounts network service account, 290-291 privileges of. See privileges, account rights of. See account rights service applications, for, 288-291 trusted facility management, 453

ACEs (access control entries) access masks, 496-497 ACLs, relation to, 1153 callback ACEs, 486-487 DACLs, types appearing in, 486-487 discretionary access checks using, 495 effective permissions, 500 GUI permissions editors issue, 498-499 inheritance flags, 487 inheritance mechanics, 490-492 order of, results from, 497-499 security descriptor interactions with, 485-488 SIDs for, 462 system audit types, 488, 1176 ACLs (access control lists) accumulation of ACE access rights, 487 assignment to new objects, 490-491 composition of, 486-487 defined, 1153 discretionary. See DACLs (discretionary access control lists) displaying for objects, 157–158 entries in. See ACEs (access control entries) inheritance mechanics, 490-492 section objects, of, 713 service accounts, isolation issues with, 294-300 system. See SACLs (system access control lists) ACPI (Advanced Configuration and Power Interface), 636-638 act as part of operating system privilege, 508, 510 activation stacks, thread, 381 Active Directory ACE types for, 487 ADSI service interfaces, 1067 APIs for accessing, 1066-1067 authentication against, 518 connection security rules management, 1052 defined, 454-455 Directory Services Restore mode, 1102 Distributed File System (DFS) service, 1069-1071 ID lookups, 1067 IPSec for policies, 1050 MAPI support, 1067 SAM (Security Accounts Manager) service, 1067 server name publishing, 1016

shadow copies, enabling, 688-689 Windows NT 4 networking APIs, 1067 Winsock support for, 1009, 1011 Active page state, 804 active partitions, 653-654 active processor masks, 434 add-device routines, 548, 607, 1153 address spaces 64-bit, 15, 745-751 ASLR for user address space, 757–761 AWE. See AWE (Address Windowing Extension) committing pages, 706-708 CreateProcess function, setup by, 355-357 granularity of allocations, 708 hypervisor managed, 238-239 kernel mode, 16 large address space aware images, 699, 739, 746 layouts of. See virtual address space layouts marshalling areas, 1167 pools. See pools, memory private, 712 processes marked for extra space, 14-15 reserving pages, 706-708 section objects for mapping. See section objects shareable memory, 758 sizes of, 14-15 system. See system address spaces user mode. 16 viewing with Vmmap utility, 758-759 virtual. See virtual address spaces Wow64, 211 x86 address space layouts, 737-740 address translation byte index fields, 768 caching of results, 768-769 defined, 761 IA64, 772 PAE, 769-771 page directory mechanics, 764-766 page table mechanics, 766-767 PTE mechanics, 762-763, 766-767 steps for, 764 translation look-aside buffers, 767–769 x64, 773 x86 mechanics overview, 762-764 Address Windowing Extension. See AWE (Address Windowing Extension)

Admin Approval Mode (AAM), 528-533 administrative rights, 473-474, 528-533 Advanced Configuration and Power Interface (ACPI), 636–638 Advanced Encryption Standard (AES), 990-991 Advanced Local Procedure Calls. See ALPCs (Advanced Local Procedure Calls) AES (Advanced Encryption Standard), 990–991 AFD (Ancillary Function Driver), 1012 affinity manager, LFH, 733 affinity masks defined, 1153 drawbacks of, 440 functions for, 395 image headers, setting in, 439 job processor affinity setting, 447 job wide, 439 NUMA functions, 438 SetProcessAffinityMask function, 438 SetThreadAffinityMask function, 438 setting for processes, 439 thread affinity masks, 438-439 uniprocessor flags, 439 aging, 1153 AIS (application information service), 529-531 alertable wait states, 1153–1154 AllocateUserPhysicalPages function, 720 allocation. See memory manager allocation granularity values, 708, 1153-1154 Allow logon rights, table of, 503 ALPCs (Advanced Local Procedure Calls) client-server connections, 205-206 components using, 202-203 defined, 202, 1153 LPCs, 203 message exchange methods, 204-205 port objects, 205-206, 1170 role in executive, 60 RPC use of, 202-204, 1017-1018 securing, 206 security component use of, 457 UMDF support, 203 viewing, 203-204 Winlogon to Lsass, 515 altitudes, 170, 280, 1154 AMD64, 38

ANSI string parameters, 23–24 APCs (asynchronous procedure calls) APC level IRQL, 97 defined, 1154 device driver use of, 113 disabling, 112 executive use of, 112 I/O completion with, 575-577 interrupts, 112-114 KTHREAD field for, 373 modes with, 112 objects, 112 queues, 112, 1154 thread control with, 112 types of, 112-113 user mode, 113 wait queue reordering by, 114 APICs (Advanced Programmable Interrupt Controllers) BCD option for maximum processor number, 1080 hypervisors with, 238 IRQ to IRQL mapping, 96 mechanics of, 89–91 APIs (application programming interfaces) AuthZ, 500-501 DeviceIoControlFile API, 214-215 HTTP Server API, 1019-1021 Hyper-V API library, 232 I/O subsystem API, 1162 job related, table of, 446 scheduling related, 395-396 translating DLL API functions to service calls, 54 Win32. See Win32 API Windows. See Windows API Windows Networking API, 1033-1036 application information service (AIS), 529-531 application layer, OSI, 1002 Application Verifier tool, 604 applications compatibility shims, 522-523 crashes following new installations of, 1124–1125 foreground, 1161 installing, UAC issues with. See UAC (User Account Control) legacy, well-known installers, 1111-1112 native applications, 1168 registries, reading during startup, 250 services. See service applications Software Restriction Policies controls for, 533-535 user, 36

architecture applications in separate mode, 34 assembly language components, 38-39 boot process abstraction, 1073 C language, 35 checked build version, 47-49 core components, file names of, 37-38 design goals of Windows NT, 33-34 device drivers, 68-69 diagram of, 35-36, 49 executive component of, 37 fast LPC, 55 HAL (hardware abstraction layer), 37-39 hardware isolation by kernel, 64-65 Hyper-V, 230-231, 235-236 kernel mode, 34-35, 37 layered design, 38 microkernel-based operating systems, 34-35 monolithic operating systems, 34 networking, overview of, 1001 Ntdll.dll, 57-58 object-oriented kernel code, 35 operating system model, 34-35 portability, 38-39 scalability of, 43 server versions compared to client versions, 43-47 subsystem DLLs, 36-37 system processes. See system processes user-mode components, 36 windowing and graphics system, 37 Windows Driver Model. See WDM (Windows Driver Model) drivers Windows subsystem. See Windows subsystem WMI, 318-319 ARIES (Algorithm for Recovery and Isolation Exploiting Semantics), 910 ASLR (Address Space Layout Randomization) disabling, 759 heap randomization, 760 image randomization by, 759-760 mechanics of, 759 purpose of, 757 stack randomization, 760 viewing processes for support status, 761 ASMP (asymmetric multiprocessing), 39, 1154

ASR (Automated System Recovery). See Complete PC Restore assemblies, 364-366 assembly language components of Windows, 38–39 asynchronous I/O cancellations, 588 defined, 1154 Driver Verifier completion simulation, 606 mechanics of, 563 requests to layered drivers, 578-587 asynchronous read-ahead with history, 876, 1154 asynchronous RPC, 1015–1016 Ataport.sys, 647 ATL (Active Template Library) DEP compatibility, 716 atomic execution, 197 atomic transactions, 918-919, 1154. See also NTFS recovery support Attachment Execution Service, 921 attribute lists, NTFS, 1154-1155 attributes, file attribute definition tables, 940-941 attribute streams, 942 resident attributes, 948-951 table of, 943-944 type codes, 944 unnamed data attribute, 942 attributes, object. See object attributes audio, 346-347, 430-434 auditing, security audit events, 511 defined, 1173-1174 local security policy, 511 Lsass support for, 511 privilege for, 505 privileges related to, 511 queuing of messages for, 512 TCSEC rating criteria for, 452 authentication AuthIP, 1051-1052 calls to, 514 credential providers, 79 data origin authentication, 1050 IPSec-supported methods, 1051 Kerberos. See Kerberos authentication levels of, 1017 LSASS. See LSASS (local security authentication server process) MSV1 0, 513, 517-518 packages (DLLs), 455, 513, 1155 RPC, for, 1017 user logons, packages for, 517

authority, P2P, 1040 AuthZ API, 500–501 Autochk, 1094 automatic working set trimming, 1155 auto-reset events, 195 Autoruns tool, 1011, 1100 AWE (Address Windowing Extension) defined, 1153 mechanics of, 719–721 purpose of, 15

# В

Background Intelligent Transfer Service (BITS), 1030 backups, 506, 692-693, 999 bad cluster files, 940-941, 1155 Bad page state, 804 bad-cluster remapping, 1155 balance set manager defined, 1155 mechanics of, 427-430 memory manager, as a component of, 700 system thread, as a, 76 working set expansion and trimming by, 831-832 bandwidth reservation for I/O, 603-604 base LSNs, 973 base priority determination, 393 BaseNamedObjects namespace, 167 basic disks defined, 652-653, 1155 enumeration of, 655 GPT partitioning, 654 MBR partitioning, 653-654 types of devices limited to, 653 volume manager with, 655 basic volumes, mounting, 667-668 .bat files, process creation for, 353 BCD (Boot Configuration Database) bad physical pages list, 1079 BCDEdit utility, 256 Bootmgr file read of, 1077 debugging options, 1079-1080, 1148-1149 default selection by Bootmgr, 1084 editing tool for, 1078 entry storage, 255 HKEY\_LOCAL\_MACHINE\BCD, 255-257 hypervisor options, 1081 multiple boot selection entries in, 1078 optional argument for Bootmgr, 1078

options for boot applications, table of, 1079–1080 preparation by Setup, 1077 Registry Editor for editing, 256-257 troubleshooting configuration issues, 1109-1110 watermarked desktop option, 1080 Winload options, 1080–1084 BFE (base filtering engine), 1047 binding, network, 1064-1065 bins, registry, 269-272 BIOS (basic I/O system) BitLocker boot process, 683 boot process files, table of, 1074-1075 MBR reads by, 653 setup process for, 1073-1077 x64 vs. x86 boots, 1073 BitLocker architecture of, 677-678 boot process, 683-684 cryptography algorithms of, 679 defined, 1155 Elephant diffuser algorithm, 681, 686 foreign volumes, 685 FVE (full volume encryption), 686 FVEK with, 679 Group Policy for, 687 key escrow services, 687 keys, 679-681 major protection capabilities of, 677 management of, 687 passwords for recovery, 684-685 PCRs (platform configuration registers), 681-683 programmatic access to, 687 purpose of, 677 recoveries, 684-685 sealing VMKs, 681–682 sector encryption keys, 686 system change recoveries, 685 TPM for, 677, 681-683, 687 unsealing VMKs, 684 VMKs, 679-681 bitmap files (\$BitMap), 940, 1155 BITS (Background Intelligent Transfer Service), 1030 B-level security, 453 BLFs (base log files), 913-914 blocks, hive, 269 blue screen of death causes of, 1119-1120 debugging causes. See crash dump analysis example, 1120 screen saver simulation of, 1152

stop code interpretation. See stop codes Bluetooth, 616, 1011 boot code, defined, 1155 boot loader Bootmar loads, 1084 image system addresses, 752 parameter block structure, 1088 boot process. See also EFI (Extensible Firmware Interface) architecture, abstraction of, 1073 automatic process startups, 1100 BCD file reads, 1077 BIOS role in. See BIOS (basic I/O system) BitLocker boot process, 683-684 boot disk based, recovery options, 1106 Boot Manager. See Bootmgr (Windows Boot Manager) boot start driver issues, 1106 boot status files, 1108 boot-selection menu presentation, 1078 Bootvid initialization, 1089 code, defined, 1155 Csrss, starting and initialization, 1095-1096 disk access during boots, 646 DPC stack allocation, 1090 driver enumeration and symbol loads, 1089 Driver Verifier initialization, 1089 EFI boot process, 1086–1087 executive Phase I initialization, 1089 HAL initiation steps, 1088-1089 hard disk setup for, 1073–1074 HKLM\SYSTEM subkey, 259 I/O manager initializations, 1091-1093 InitBootProcessor responsibilities, 1088-1090 KilnitializeKernel responsibilities, 1088-1099 last known good. See last known good control sets logging in safe mode, 1104–1105, 1114 MBRs, control transfer to, 1076. See also MBR (Master Boot Record) memory manager, initializations by, 1089, 1091 NTFS recoveries on, 981 Ntoskrnl phases, 1088–1093 object manager initializations, 1090 page file reads, 781 Phase 0 steps, 1088-1090

Phase 1 steps, 1090-1093 prefetching, 823-827 process manager initializations, 1090, 1093 ReadyBoot, 1099 registry fixes during, 279 registry initializations, 1095 registry, reading of, 250 safe mode, 1101 SCM with, 300, 304, 1097 screen crashes during, 1112-1114 security reference monitor initializations, 1090 Session Manager initialization, 1093-1096 system hive corruption, 1112 tracing with Process Monitor, 265-266 troubleshooting, 1106–1114 Wininit steps of, 1097 Winload role in, 1084–1086 Winlogon steps for, 1097-1098 x64 vs. x86, 1073 boot sectors creation of, 1076 defined, 1155 format dependence of, 1077 FSD use of, 896 system partition, relation to, 1076 troubleshooting corruption issues, 1109 boot volumes, 1155 Bootmgr (Windows Boot Manager) BCD optional arguments for, 1078 BIOS-interfacing functions, 1077 boot loader loads, 1084 boot-selection menu presentation, 1078 crashes, detecting on reboot, 1124 defined, 1074 hibernation resumes, 1078 paging enabling by, 1077 protected mode, switching to, 1077 reading in of file, 1077 real mode execution, 1077 screen clears by, 1078 storage read role, 646 Bootvid initialization, 1089 Bootvid.dll, 67 boundary descriptors, 164 BSD Sockets, 1006 buckets, 732-733 buffer overflow errors, file systems, 910 buffers, I/O buffer management types, 570-571 Direct I/O, 570

driver use of, 571 FILE FLAG NO BUFFERING flag, 875 IRP references for, 571 mechanics of, 570-571 Neither I/O, 571 overruns, 1140-1142 pool corruption, 1140-1142 bugcheck codes. See stop codes bus drivers defined, 69, 542-543, 1155 device enumeration role, 624-628 HAL acting as, 624-625 instance IDs, 630 IRQ mapping IRQLs, 96 Multipath Bus Driver, 649 Plug and Play support, 621 responsibilities of, 542-543 Root virtual bus driver, 624-625 Bypass Traverse Checking privilege, 505, 509

### С

C language, 35, 38-39 C2 security ratings, 451-452 cache manager !defwrites debugger command, 886 !filecache debugger command, 857 architecture of, 850 boots, initialization during, 1091 buffer management, 871 CcDbg debugging variables, 861-862 client/server example, 858 coherency of data, 850-852 copying method, 869 data structure overview, 859-860 defined, 849, 1155 determining if files are in the cache, 862-863 dirty page threshold, 885-886 disabling lazy writing, 883 DMA caching, 872 fast I/O, 873-875 fast teardown queues, 886-887 file I/O not handled by, 875 file mapping objects with, 850 file system drivers, 868, 904-905 file system interface overview, 868 flushing mapped files, 883-884 flushing of cache pages, 877 global look-aside lists, 887 hint support, 849 I/O operation interactions, 868 initialization for files not in cache, 868

intelligent read-ahead, 875-876, 878-883, 1163 key features of, 849 lazy writing, 877-883, 906, 1165 least recently used VACBs, 861 logical sequence numbers (LSNs), 853-854 mapped files, 566, 710 mapped page writer thread of, 881 mapping interfaces, 870-871 memory manager use by, 849-850 metadata, functions for finding locations of, 870 modified page lists, 858-859 NTFS cache flushing operations, 977 NTFS file system driver with, 935 per-file data structures, 862-868 per-processor look-aside lists, 887 physical memory size, 858-859 pinning interfaces, 870-871 post tick queues, 887 private cache map structures, 862-867 private cache maps, 1171 purpose of, 59 queue types used by, 886-887 read activity, examining, 869-870 read-ahead. See intelligent read-ahead recoverable file system support, 853-854 remote file system driver oplock protocol, 898-899 section objects, 850, 862 shared cache map structures, 862-867, 1174 size computation, 855-859 size system variables, table of, 856 standby lists, 858-859 stream-based caching, 852 system space to application buffer issue, 869 system threads of, 886-887 systemwide data structures, 860-862 VACBs. See VACBs (virtual address control blocks) viewing cache maps, 866-867 viewing file system activity of, 878-883 views, 854-855, 862-863 virtual address space model, 850 virtual block caching, 852 virtual memory management, 854-855 virtual size, 855–856 working set size, 856-857

cache manager, continued write throttling, 885-886 write-back caching, 877-883 write-behinds, 878-882 write-through caching, 883 cache-aware pushlocks, 193 caches, CPU-specific code variants, 64 caches, HTTP, 1020-1021 call managers, NDIS, 1057 callbacks bugcheck callbacks, 1120 callback ACEs, 486-487 driver, 170 Evtlo callback routines, 607 fast dispatch routines, 549 KMDF, 607, 614 reason callbacks for crash dumps, 1120 Wow64, 212 callouts, WFP, 1004, 1047 cancel I/O routines, 549, 587-592 case sensitivity of object names, 163 .cat files, 538-539 catalog files, assembly, 365 catalog files, device driver, 635-636 CBS (Component Based Servicing), subkey for, 257-258 CC (Common Criteria), 453 CDFS (CD-ROM file system), 890-891, 896 CD-ROM drives, 890-891, 896 cells, registry bins, 270-271 configuration management of, 272-276 data types of, 270 defined, 269-270 examining, 271 indexes, 271 maps, 272-276 organization of, 271 certificates, 533, 1051 change journal files, 941, 956-959, 1155-1156 change logging, NTFS, 927-928 charge notification, 834 checked build version, 47-49, 1156 checkpoint records, 1156 child partitions, hypervisor, 230, 232-234 chimney offloading, 1054 Chkdsk utility Autochk run during boots, 1094 bad sector fixes by, 986–988 NTFS preventing need for, 974 system file corruption, fixing, 1110 chunked transfer encoding, 1019 Ci.dll, 67

CIFS (Common Internet File System) protocol, 898 CIM (Common Information Model) CIMOM (CIM Object Manager), 319 class model of, 320-321 common model, 1156 core model, 1157 Event Log provider use of, 321-322 MOF with, 322 specification for, 319-320 class drivers, 543, 1156 classifier, P2P, 1040 CLFS (Common Log File System) **ARIES**, 910 base log files, 913-914 Clfs.sys, 67 common logs, 911 containers, 913-914 dedicated logs, 911-913 dump counts, 913-914 flush queues, 912-913 identifiers of containers, 914 layout of logs, 913-914 log blocks, 915 log space reservation, 911 LSNs (log sequence numbers), 914-915, 917 management policies, 918 marshalling, 910-911 multiplexed logs, 911-913 owner pages, 912, 915-916 pages, 915 physical vs. virtual clients, 911 purpose of, 910 regions, 915 sector signatures, 915 torn writes, 915 TxF log files, 970 types of logs, 911–913 virtual logs, 916 virtual LSNs, 916-917 client versions of Windows architecture compared to server versions, 43-47 list of, 43-44 optimization compared to servers, 46 physical memory limits for, 818-822 client/server model impersonation with, 480-483 LogonUser function with, 481–483 remote file system drivers for, 897-899 Client/Server Run-Time Subsystem. See Csrss.exe clock algorithm, 827-828, 1156 clock interrupt handler, 1156

clock interval timer frequencies, 406-407 clock, system, 97 Clockres, 407 clone shadow copies, 688 C-LOOK algorithm, 647 close object method, 148 clouds, P2P, 1040 CLR. See Common Language Runtime (CLR) clustered page faults, 779-780 clustering, memory manager, 1156 clusters, file bad clusters, 940-941, 985-988, 1155 defined, 889, 1156 dynamic bad-cluster remapping, 923 factors, defined, 1156 FAT size variations, 891-894 LCNs (logical cluster numbers), 938-940, 950-951 NTFS, 937-938 sectors, relationship to, 937-938 size of, setting, 937 sizes of, 895 VCNs (virtual cluster numbers), 938-940, 950-951 .cmd files, process creation for, 353 CMPXCHG16B processor instruction, 749-750 code corruption from drivers, 1143-1144 code integrity, 246-247, 1156 collided page faults, 779, 1156 COM (Component Object Model) distributed. See DCOM (Distributed Component Object Model) HKEY\_CLASSES\_ROOT class registries, 255 WMI COM API, 319 comctl32.dll, 365 command prompts safe mode with, 1101, 1104 troubleshooting with, 1106 commit charge notification, 834 commit charges, 782, 833-834 committed pages, 706-708, 710, 1156 common controls DLL, 365 Common Criteria (CC), 453 Common Internet File System (CIFS) protocol, 898 Common Language Runtime (CLR), 3 Common Log File System. See CLFS (Common Log File System) common logging file system driver (Clfs.sys), 67

common model, CIM, 1156 compatible IDs, 634 complete memory dumps, 1126-1128, 1156 Complete PC Restore, 1106, 1110 completion ports. See I/O completion ports Compound TCP (CTCP), 1044 compression support, NTFS file, directory, and volume basis, 951-952 nonsparse data compression, 954-956 sparse data compression, 952-954 sparse files, 956 types of compression, 927 concurrency values, 593-595 CoNDIS (connection-oriented NDIS), 1055, 1057-1060 condition variables, 195-196 confidentiality, IPSec for, 1050 configuration manager altitude, 280 ASCII vs. Unicode storage, 281 bins, 269-272 blocks, 269 cell indexes, 271 cells, 269-272 defined, 266, 1157 dirty sector arrays, 279 hive syncs, 279 hives, loading of, 266 kernel handle tables, 268 key control blocks, 276-278, 281 key object type, 276 lazy write operations, 279 log hives, 278-279 memory mapping of hives, 272-276 namespace integration, 276 new keys created by applications, 277 operation flow control, 277-278 performance optimizations by, 280-281 registry filtering, 280 registry initialization during boots, 1095 search methods of, 272 self-healing operations, 279 symbolic links, 268 Windows executive, as component of, 59 ConnectEx function, 1009 connecting an interrupt object, 105-106 connections, network, 1007-1008 consent elevations, 529 consistency check stop codes, 1122-1123

console windows, DLLs supporting, 54 consumers, ETW, 207 container objects, 1157 containers, log system, 913-914 context switching address space sharing within processes, 764-765 address translation after, 764 architecture dependence of, 64-65 defined, 1157 mechanics of, 418 minimizing, goal of, 592-593 multiprocessor threads, 435 quantum ends allowing for, 407 thread scheduling requiring, 392 control areas of section objects, 796-798 control objects, 62, 1157 control sets, 1113-1114 controllers, ETW, 207 cookies, stack, 717–718 copy-on-write page protection, 718-719 copy-on-write shadow copies, 688 core model, CIM, 1157 counters descriptions of, viewing, 25 disk performance, 665-666 performance. See performance counters CPs. See credential providers (CPs) CPU Stress tool CPU starvation boosts, watching, 428-430 priority boosts, viewing, 423-425 CPU utilization, 9, 382 CPUs dynamic processor addition, 238 GetLogicalProcessorInformation function, 395 ideal processors, 1162 Itanium. See IA64 CPUs memory cache entries, 815 memory protection built into, 712 mode-related performance counters, 17-19 multiple-core, 40. See also SMP (symmetric multiprocessing) portability between architectures, 38 privilege levels of, 16 rate limits on, 444-445 starvation, priority level boosts for, 427-430 unified kernel, 41 utilization. See CPU utilization virtual, 237-238 CR3 register, 764-765

crash analysis server, Microsoft, 121 crash dump analysis !analyze command, 1149 !irp command, 1145–1147, 1150 !locks command, 1150 !process command, 1144, 1149-1150 !stacks command, 1150 !thread command, 1149-1150 lvm command, 1145 advanced, using manual commands, 1144-1145 auxiliary computer dump captures, 1130, 1148-1149 basic analysis overview, 1134 booting into debugging mode, 1148-1149 bucket ID entries, 1134 causes of crashes, 1119 checksums, pre-write, 1130 code corruption from drivers, 1143-1144 complete memory dumps, 1126-1128 deadlock detection, 1147 dedicated dump files, 1131 default generation of crash dumps, 1125 defined, 1119 device driver secondary dumps, 1127 dps (dump pointer with symbols) command, 1146-1147 Drive Verifier as an aid to, 1139 driver information, viewing, 1138-1139 exceptions, kernel-mode, 1119 fail fast policy of Windows, 1119 generation of dumps, mechanics of, 1130-1131 hung systems, troubleshooting, 1147-1150 IRP analysis, 1146 Kd for, 1134 KeBugCheckEx function, 1120-1121 kernel memory dumps, 1126-1129 Im ky command, 1144 manually crashing hung systems, 1148 miniport drivers for dumps, 1130 missing dumps, 1150-1152 Notmyfault utility, 1134–1139 OCA (Online Crash Analysis), 1133-1134 parameter information with stop codes, 1120-1121 pool corruption, 1140-1142 recursive faults, 1151

crash dump analysis, continued reporting settings, 1131–1132 sending reports to Microsoft, 1132 small memory dumps, 1127–1128 stack traces of executing threads. 1138, 1149-1150 stack trashes, 1145-1147 Startup And Recovery settings, 1125 stop codes, 1120-1123 troubleshooting crashes, 1124-1125 WER for. See WER (Windows Error Reporting) WinDbg for, 1134, 1137 crash dumps analysis of. See crash dump analysis defined, 1157 system space for, 737 create global object privilege, 168 CreateEventEx for access checks, 159 CreateFile function asynchronous I/O flag for, 563 file system driver operations after calling, 902-906 mailslots with, 1024 named pipes with, 1024 read-ahead flags of, 876 write-through caching flag, 883 CreateProcess functions address space setup steps, 357 debugging notifications, 363 decision tree for image types, table of, 353 elevation check, 362 EPROCESS block setup, 354–355 executive objects vs. subsystem process creation, 349 executive process object creation stage, 354-359 executive process object finalization, 359 handle table initialization, 355 initial process address space creation, 355-356 initialization in new process context stage, 363-370 job binding, 359 LdrpInitializeProcess, 369 NtCreateUserProcess with, 349, 351-352, 360 opening of executable images, 351-354 parameter validation and conversion step, 350-351 parent process inheritance, 354-355

PEB setup, 357-358 performance options, applying, 355 prefetch checks, 363, 369 process creation overview, 348-349 PspAllocateProcess, 354-359 PspInsertProcess, 359 PspUserThreadStartup, 363–364 registry checks, 352, 367 section object creation, 351-352 single CPU flag, 358 stages, list of, 349 support images, 352 SxS setup, 361 table of, 344 thread execution start stage, 362 thread initialization stage, 359-360 thread seed initialization, 356 thread stack creation, 360 user vs. kernel mode, viewing, 367-368 validation checks, 361 viewing startup process, 366-370 virtualization check, 362 Windows subsystem operations stage, 360-362 CreateThread function, 117–118, 380-381 Creator Group ID group, 462 Creator Owner ID group, 462 creator process IDs, 5-6 credential manger, 508 credential providers (CPs) default and third-party, 514 defined, 455, 1157 logon role of, 79 user logon role, 516-517 critical code sections advantages of, 194 condition variables, 195-196 defined, 171, 1157 EnterCriticalSection function, 187-188 kernel critical sections, 172 keyed events, 187-189 limitations of, 195 mutexes in, 194-195 semaphores in, 194-195 shared mode, 194 spinlocks for, 173-174, 177 SRW locks as replacement for, 196 user mode, staying in, 194 critical object stop codes, 1123 critical sections. See critical code sections critical worker threads, 199 CryptoAPI, 992-998 cryptographic services, 930

Csr functions, 58, 361 Csrss.exe. See also Windows subsystem boot process initialization of, 1095-1096 critical nature of, 1096 DLLs loaded by, 54 integrity levels of threads created by, 494 process creation operations by, 361-362 process data structures of, 335-336 purpose of, 51–52 session manager launching of, 78 shutdowns, 1115-1118 CTCP TCP (Compound), 1044 Ctrl+Alt+Delete logon attention beginning user logon, 516-517 desktop chosen by, 515 SAS implementation with, 516 trusted path functionality of, 453 CurrentControlSet subkey, 308-309

#### D

DACLs (discretionary access control lists) ACE flags, 487 ACEs of, 486-488 assignment to new objects, 490-491 Create APIs with, 159 discretionary access checks using, 495 inheritance mechanics, 490-492 security descriptors, in, 485-487 tokens, of, 476 daemon processes. See services Data Collector Set Kernel Trace logs, 208-210 data execution prevention. See DEP (data execution prevention) data integrity, IPSec for, 1050 data origin authentication, 1050 data structures, process, 335-342 datagrams, 1008, 1013 data-link layer, OSI, 1003 DbgUi functions DbgPrintEx function, 48-49 native application support, 217-218 Ntdll support for, 58 responsibilities of, 216 DCE (distributed computing environment), 1014 DCOM (Distributed Component Object Model), 1015, 1031–1032 DDE (Dynamic Data Exchange) impersonation, 481

deadlocks, 194, 1147-1150, 1157 debug objects, 216 debug ports, 216 debug programs privilege, 346, 506, 509-510 debugger commands, kernel. See kernel debugger commands debugging BCD options for, 1079–1080 booting into debugging mode, 1148-1149 checked build version use, 47-49 commands, kernel. See kernel debugger commands copy-on-write with, 719 DbgPrintEx function, 48–49 DbgUi functions, 58 Debugging Tools. See Debugging **Tools for Windows** Driver Verifier, 604–606 HD content playback prohibition, 348 heap manager features for, 734-735 kernel data structures. See kernel debugging process creation checks, 363 tools for Windows. See Debugging Tools for Windows user mode. See user-mode debugging user-mode debugging framework of executive, 60 **Debugging Tools for Windows** attaching to user-mode processes, 27 capabilities for kernel debugging, 28 command-line version, 28 crash dump files, 28 debugger extension commands, 29 dt command, 29-30 help file for, 29-30 invasive attachment option, 27 LiveKd tool with, 30-31 local kernel debugging, 28 noninvasive attachment option, 27 pageheap, 735 remote connection kernel debugging, 28 source for latest versions, 27 stop codes, viewing, 1121. See also stop codes substructures, viewing, 30 decrementing, interlocked, 172-173 decryption, EFS, 998-999 default resource manager, TxR, 969-971

deferred deletion of objects, 160 deferred ready lists, 435 Deferred Ready thread execution state, 400, 1157 defragmentation API for, 931 fragmentation defined, 931 paging files, special tool for, 781 SuperFetch service use of, 826-827 tool for, 931-932 delayed worker threads, 199 delegation, privilege for, 506 deletion of objects, 148, 160 demand paging, 823, 1157 demand zero, 706-707 Deny logon rights, table of, 503 DEP (data execution prevention) ATL framework compatibility, 716 BCD options for, 714-716 bugcheck codes from, 713-714 changing computer settings for, 714 defined, 713-714 PAE mode requirement, 714 pointer encoding, 717-718 registry values for exclusions, 714 self-disabling applications, 716 SetProcessDEPPolicy function, 716 software DEP, 717-718 stack cookies, 717-718 viewing, 715-717 dependencies, loading, 222-227 Dependency Walker tool, 52, 66 dereference segment threads, 701 desired access rights, 157, 1158 desktops application, created by Winlogon, 515 association of windows with by CreateProcess, 351 crashes or hangs, troubleshooting, 1112-1114 Desktop object type, 137, 148-149 watermarked desktop BCD option, 1080 Winlogon desktop, 515 device driver functions, 58, 61, 547-550 device drivers add-device routines, 548 APCs with, 113 architecture, place in, 37, 68-69 autostarting by SCM, 303–307 blue screens, data displayed in, 1120-1121 boot phase designation, 624 break on symbol load boot option, 1089

bugcheck callbacks, 1120 bus. See bus drivers cancel I/O routines, 549, 587-592 catalog files, 635-636 checked build version use, 47-49 class drivers, 543 completion ports for. See I/O completion ports crash dumps, secondary, 1127 crashes following new installations of, 1124-1125 CRITICAL\_STRUCTURE\_ CORRUPTION crashes, work arounds, 245–246 defined, 68, 538, 1158 detecting illegitimate modifications, 247 development framework for. See WDF (Windows Driver Foundation) device identifiers, 630 device objects, 550-555 DeviceIoControlFile API, 214-215 dispatch routines, 548, 568 DPC routines, 549 driver objects, 550-555 driver signing policies, 634-636 Driver Verifier tool. See Driver Verifier enumeration, PnP, 624-628 error logging routines, 550 fast dispatch routines, 549 file objects, 555-562 file system. See file system drivers (FSDs) filter. See filter drivers forcing IRQL checking with Driver Verifier, 802 FSDs. See file system drivers (FSDs) function drivers. See function drivers functions, 58, 61, 547-550 Group values, 623-624 HAL, relationship to, 68 hardware device drivers, 68 I/O completion routines, 549 I/O requests to layered drivers, 578-587 I/O requests to single-layered drivers, 572-578 INF files, 538-539, 632-634 initialization routines, 548 installation of, PnP, 632-636 IRP processing, 540 ISRs. See ISRs (interrupt service routines) kernel access with, 69 kernel address space access dangers, 16 kernel-mode operation of, 68

device drivers, continued Kernel Patch Protection (KPP) against, 244-246 kernel streaming filter drivers, 68 kernel-mode, categories of, 542 KMDF. See KMDF (Kernel-Mode Driver Framework) layering of, 543-544 listing loaded, 71 load and unload privilege, 507, 510 load order of, 623-624, 626-627, 631-632 low resources simulation by Driver Verifier, 802 miniport drivers, 543 names of devices, displaying, 552-553, 1125 network redirectors and servers, 68 Non–Plug and Play. See Non–Plug and Play drivers opening devices, 555-562 PAE support for, 770, 819-820 paged pools for, 721 Plug and Play. See Plug and Play drivers pools used by, monitoring, 725-726 port drivers, 543 portability of, 68 printer drivers, 542 protected driver lists, 636 protocol drivers, 68 reason callbacks for crash dumps, 1120 registry key records of, 628 safe mode loading of, 1102–1103 services registry parameters, table of, 283-287 spinlocks with, 174-175 stacks, viewing, 579 start I/O routines, 548 Start values, 623–624 startup errors, 307–308 structures of, 547-550 system thread creation, 76 system threads, mapping to, 76-77 system worker threads for, 198-199 system-shutdown notification routines, 550 Tag values, 624 test-signing mode, 1080 types of, 68, 541-542 UMDF. See UMDF (User-Mode Driver Framework)

unkillable processes, debugging, 590-592 unload routines, 550 VDDs (virtual device drivers), 542 viewing lists of, 546-547 WDM. See WDM (Windows Driver Model) drivers Windows Driver Foundation. See WDF (Windows Driver Foundation) Windows Driver Model. See WDM (Windows Driver Model) drivers Wow64 I/O request issues, 214-215 device enumeration, 624-628 device IDs, 630, 1158 **Device Manager** devnodes, viewing, 631 memory, viewing reserved, 821 viewing devices, 626 device objects !devobj command, 671 creation by drivers, 550-551 defined, 550, 1158 enumeration of, 551 listing addresses of, 671 names of, viewing, 552 partition objects, 651-652 symbolic links for, 551 VPB data structures of, 670 device trees defined, 1158 devnodes of, 1158 PnP manager creation of, 625-628 devices device instance IDs. See DIIDs (device instance IDs) drivers for. See device drivers registry key records of, 628 device-specific modules (DSMs), 648-649 devnodes defined, 1158 device identifiers, 630 device objects of, 628-629 DIIDs (device instance IDs), 630 driver loading, 630-632 enumeration, use in, 625-627 FDOs (functional device objects), 629, 1161 FiDOs (filter device objects), 628-629, 1160-1161 IRP flow, 627, 629 PDOs (physical device objects), 628 unloaded drivers during boots, 632 viewing with !devnode command, 627-628

viewing with Device Manager, 631 DFS (Distributed File System) service, 1069-1071 Diagnostic Policy Service (DPS), 330-331 diagnostics, WDI for, 329-333 Differentiated Services Code Point (DSCP), 1062 digital rights management, 346-348 DIIDs (device instance IDs), 630, 1158 direct I/O, 570-571 directories, file Bypass Traverse Checking privilege, 505, 509 index buffers, 950 nonresident attributes of, 950 restore files and directories privilege, 507, 510 synchronization services privilege, 508 virtualization, UAC, 523-526 directories, object, 163 Directory object type, 137 Directory Services Restore mode, 1102 DirectX Win32k.sys wrappers, 54 dirty pages cache manager flushes to disk, 541-542 mapped page writer, 700 modified page writer, 700 threshold, 885-886, 1158 DisconnectEx function, 1009 disconnecting an interrupt object, 105-106 discretionary access checks, 492, 494-497 discretionary access control defined, 22, 1158 object protection, 458 TCSEC rating criteria for, 452 Disk (Disk.sys) driver, 647, 649-651 Disk Defragmenter, 931–932 disk groups, 1158 Disk Management MMC snap-in, 661-663, 665 disk storage drivers class drivers, 647 class/port/miniport architecture of, 647 C-LOOK algorithm, 647 Disk driver, 647 disk object representation, 650-651 DSMs (device-specific modules), 648-649 iSCSI drivers, 648 miniport drivers, 543, 647

MPIO (Multipath I/O) drivers, 648-649 port drivers, 647 request mechanics, 647 Scsiport.sys, 647 startup by Windows I/O manager, 647 symbolic links for disk objects, 650-651 Diskmon tool, 649 disks basic. See basic disks CD. See CD-ROM drives defined, 645 defragmenting. See defragmentation diagnostics for, 332 drivers for. See disk storage drivers dynamic. See dynamic disks IDs of, 652 integrity checking with Driver Verifier, 606 letters for. See drive letters monitoring disk activity, 649 names, backward compatibility for, 650-651 objects representing, 650-651 partitions of. See partitions, disk paths to, 648-649 ReadyDrive for H-HDD, 845-846 sectors of. See sectors seek times, improvement with prefetching, 823 setup for boot process, 1073-1074 virtual memory saved to. See paging virtual memory to disks volumes. See volumes dispatch code, 101, 1158 dispatch routines, device driver, 548 dispatcher databases defined, 1159 mechanics of, 404-405 multiprocessor thread scheduling considerations, 434-435 dispatcher headers debug active flag, 183 defined, 182-183, 1159 dt command, viewing with, 184 flags, table of, 185 KTHREAD field for, 372 Type field, 185 dispatcher objects defined, 62, 178-179, 1159 dispatcher headers, 182–185 fast mutexes built on, 189 key traits of, 178 manual reset events, 182 nonsignaled state, 179 signaled state, 179-180

wait blocks, 183-186 WaitForMultipleObjects function, 178-179 WaitForSingleObject function, 178-179 dispatchers defined, 1158-1159 headers, 1159 KMDF queue dispatch methods, 614 ready queues, 1159 dispatching dispatcher locks, 594 exception. See exception dispatching fast dispatch routines, 549 interrupt. See interrupt dispatching objects for. See dispatcher objects routines implementing. See dispatchers threads, 392 trap. See trap dispatching display device drivers, 1122, 1159. See also video Distributed File System (DFS) service, 1069-1071 distributed link-tracking service, 929-930 distributed transaction coordinator. See DTC (distributed transaction coordinator) DLLs (dynamic-link libraries) core subsystem, file names of, 37 defined, 4, 1159 HAL, 65 hotpatches to, 242-244 isolating application distributions of, 364 known, opening during boots, 1095 loading by image loader, 222-227 mapped files, viewing as, 711 memory-mapping of, updating issues from, 1096 randomization of image file addresses, 759-760 subsystem DLLs, 36-37, 1175 translating API functions to service calls, 54 user address space for, 757 DMA (direct memory access) caching with, 872 defined, 1158 Driver Verifier, checking with, 606 I/O buffering, 570-571 pool corruption from, 1140 DMDiskManager, 661 DNS (Domain Name System) client service account, 290-291

implementation of, 1039 NetBIOS names, 1027 PNRP advantages over, 1040 Winsock service provider for, 1011 domain controllers, 454–455 domains, 454-455, 473-474 DOS machine (VDM) processes, 54 DosDevices namespace, 167-168 doubly linked list ExInterlocked functions, 176-177 DPC stacks, 787 DPC/dispatch level IRQLs, 97, 100-101, 106-107, 171-172 DPCs (deferred procedure calls) boot process, stack allocation during, 1090 clock IRQL with, 109 CPU time of, 75 defined, 1157 device interrupts, mechanics of, 573-574 DPC/dispatch IRQL (interrupt request level), 97, 106-107 idle thread role for, 419 interrupt dispatching, 106–111 interrupt generation rules, table of, 108 kernel use of, 109 monitoring with Process Explorer, 110-111 multiple processor issues, 108 object representation of, 107, 1157 purpose of, 107 queues, 107 restrictions requiring scheduler thread changes, 100–101 routines for device drivers, 549 spinlocks with. See spinlocks threaded, 110 unresponsiveness from, 110 DPS (Diagnostic Policy Service), 330-331 DPWS (Device Profile for Web Services), 1033 drive letters assigned by mounting. See mounting devices checking on boot, 673 mapping by network providers, 1036 registry storage of, 667–668 driver objects, 550-555, 1159 **Driver Verifier** active items in free memory checks, 802-803 boot initializations by, 1089 deadlock detection, 1147, 1157 defined, 1159

Driver Verifier, continued enabling system code write protection, 1144 forcing IRQL checking, 802 I/O verification, 604–606 locked memory page tracking, 801 low resources simulation by, 802 MDL checks, 803 mechanics of verification, 799 memory management options, 799-803 overview of troubleshooting crashes with, 1139 Pool Tracking, 801 purpose of, 799 registry settings for, 799 special pool option, 1141-1142 Special Pool verification, 799-801 drivers. See also device drivers altitude filtering, 170 boot start driver issues, 1106 callbacks, 170 code corruption from, 1143–1144 detecting illegitimate modifications, 247 driver host processes, 616 Driver Verifier tool. See Driver Verifier file system. See file system drivers (FSDs) function. See function drivers image ranges of, 751–752 installation of, PnP, 632-636 IRP processing, 540 lightweight filter drivers (LWDs), 1057 NDIS, 1053-1054 pool corruption caused by, 1140-1142 protected driver lists, 636 drives, disk. See disks drives, logical, 653-654 DSCP (Differentiated Services Code Point), 1062 DSMs (device-specific modules), 648-649, 1158 dt nt!\_kinterrupt command, 102-106 dt nt!\_OBJECT\_HEADER command, 144 dt nt!\_OBJECT\_INITIALIZER command, 145 dt nt!\_OBJECT\_TYPE command, 145 DTC (distributed transaction coordinator), 240, 969-970 dump analysis. See crash dump analysis

Dumpbin utility, 738–739 DVDs, UDF (Universal Disk Format), 891 dynamic disks advantages over basic disks, 656 defined, 652-653, 1159 LDM partitioning for, 656–660 MBR or GPT partitioning for, 660 volume manager for, 661 dynamic-link libraries. See DLLs (dynamic-link libraries) dynamic processor additions HAL support for, 441 overview of, 441 thread synchronization for, 441-442 dynamic volumes, drive letters for, 667-668 dynamic worker threads, 199-200

# Ε

ECN (Explicit Congestion Notification), 1044 editions of Microsoft Windows, See versions of Microsoft Windows EFI (Extensible Firmware Interface) Boot Manager, 1087 boot process mechanics, 1086-1087 GPT structure of, 654 hardware detection, 1087 System partition for, 1087 x64 vs. x86 boots, 1073 EFS (Encrypting File System) algorithm choices with, 990-991 architecture of, 991 backups of encrypted files, 999 crashes during encryption, 997-998 CryptoAPI with, 992–998 DDF (Data Decryption Field), 994-1000 decrypted FEK caching, 998 decryption process, 998-999 disadvantages for system file protection, 677 DRF (Data Recovery Field), 994-1000 Encrypt Contents command of Properties dialog box, 990 FEKs (file encryption keys), 990-991 file data encryption mechanics, 995-996 first time file encryption, 993 key pair assignment, 990 key ring construction, 994-995 KSecDD functions for, 455

Lsasrv with, 992-999 Lsass management of, 992 NTFS file attribute supporting, 944 NTFS use of, 930 overview of, 990 private keys, 991 public keys, 991 read/write process by applications, 999 Recovery Agents, 994-1000 steps for encryption, outline of, 997-998 symmetric file data encryption, 991 user master keys, 991 viewing with EFSDump, 1000 elevations, UAC, 528-533 EM64T, 38 Embedded Standard, Windows, 104-106 EMS (Emergency Management Services), 1079, 1081 encryption EFS. See EFS (Encrypting File System) hashes, 1161 NTFS support for, 930 RPC, types available for, 1017 symmetric algorithms for, 1176 Enlistment objects, KTM, 241 enumeration of devices, 624-628 enumeration-based driver loading, 623 environment subsystems defined, 1159 DLLs loaded by Csrss.exe, 54 executive objects, relationship to, 136 role of, 51 server processes, 36 environment variables, setting during boots, 1095 **EPROCESS** blocks !process command, displaying with, 345 DeviceMap field, 164–167 protected process access bit, 347-348 setup by CreateProcess function, 354-355 structure of, 335-342 ERESOURCE. See executive resources errata manager, 60, 1092-1093 error logging routines, device driver, 550 errors access-denied errors, 909 blue screens, causing. See stop codes

difficulties for recovery, 240 KTM for recovery. See KTM (Kernel Transaction Manager) memory pages not found. See page faults startup errors, 307-308 troubleshooting. See crash dump analysis; debugging Windows hardware error architecture, 61 ETHREAD blocks creation by PspAllocateThread, 360 defined, 370 displaying, 374 fields of, 370-372 ETW (Event Tracing for Windows) application types with, 207 defined, 61 enabling of, 207 Etw functions, 58 kernel logger, enabling, 208-210 kernel trace classes for, 207–208 Event Log CIM basis for, 321-322 permissions for, 511 provider for, 320 Event Logger, 511 Event object type, 137 Event Tracing for Windows. See ETW (Event Tracing for Windows) events defined, 1159 gate primitives, 189 keyed events, 186-187 manual reset events, 182 priority level boosts after waits for, 421-422 synchronization based, 179 Everyone group, 462 Evtlo callback routines, 607 exception dispatching 64-bit application, 116 architecture-independent exceptions, 114 debug event for, 217 debug registry key values, 120 debuggers with, 116-117 defined, 1159 exception handling role of, 114 frame-based exception handlers, 115 interrupt numbers, 114-115 kernel traps, 115 mechanism of, 116-117 POSIX, 117 start-of-thread function, 117-118 structured exception handling, 114

unhandled exceptions, 117-120 vectored exception handling, 116 WER. See WER (Windows Error Reporting) Wow64, 212 exception handling basic concepts of, 114 mechanism of, 116-117 predefined interrupt numbers for. 114 RtlUserThreadStart setup for, 364 safe structured exception handling, 717-718 exceptions defined, 86, 1159 dispatching. See exception dispatching handling. See exception handling kernel-mode, 1119 stop codes from, 1122 structured exception handling, 114 table of, 114-115 unhandled exceptions, 117-120 Exchange Server shadow copies, 688-689 executable files accessed as data, then as executable, 795–796 load offset for address ranges, 759 processes from. See processes section objects for, 792 executive mutexes. See fast mutexes executive objects creation of, 136 defined, 135, 1160 environment subsystems, relationship to, 136 table of, 136–137 Windows subsystem use of, 136 executive process object creation, 354-359 executive resources boosts during executive resource waits, 422-423 defined, 190, 1160 key traits of, 178 listing, 191 mechanism of, 191 synchronization, 179 executive system services, 1176-1177. See also native system services executive, Windows ALPC, 60 APCs with, 112 boot process initialization of subsystems, 1088-1093

cache manager, 59 common run-time library functions of, 60 configuration manager, 59 defined, 37, 1160 device driver functions, 58 Driver Verifier, 61 errata manager, 60 Event Tracing for Windows, 61. See also ETW (Event Tracing for Windows) fast mutex acquisition functions, 189 function prefixes, table of, 72-73 hypervisor library, 60 I/O manager component of. See I/O manager Interlocked functions, 176-177 internal memory functions of, 58 lop functions of, 58 kernel debugger library, 60 kernel of. See kernel, Windows kernel transaction manager, 60 logical prefetcher, 60. See also logical prefetching major components of, 59-60 memory manager as part of, 59 Ntoskrnl.exe, place in, 58 object manager. See object manager PnP manager, 59. See also Plug and Play manager power manager component. See power manager process and thread manager, 59 SRM (security reference monitor), 59 subsystem DLL function calls to, 53 SuperFetch, 60. See also SuperFetch service support routines, 60 system services functions, 58 user-mode debugging framework, 60 WDK functions, 58 Windows diagnostic infrastructure, 61 Windows Driver Model Windows Management instrumentation routines, 59 Windows hardware error architecture, 61 exFAT, 894 ExInterlocked functions, 176-177 exit from system service operations, 364 **Explicit Congestion Notification** (ECN), 1044

explicit driver loading, 623 Explorer.exe, Userinit process for, 80 extended partitions, 653–654, 1160 Extensible Firmware Interface (EFI), 654

## F

facilities, displaying, 47 fail fast policy of Windows, 1119 failed control sets, 1113-1114 fast dispatch routines, 549 fast I/O defined, 1160 determination when used, 873 displaying file system driver object table for, 564-565 performance counters, table of, 874-875 purpose of, 873 steps for I/O with, 873-874 fast LPC, 55 fast mutexes, 178, 189-190 fast user switching, 20, 840 FAT file systems cluster sizes, table of, 892 exFAT, 894 FAT32, 894 file names, 945 format organization, 892 mechanics of, 891-894 recovery issues, 985-988 fault tolerance, 923. See also RAID level 5 faults, page. See page faults FCBs (file control blocks), 936 FCL. See Framework Class Library (FCL) FDOs (functional device objects), 1161 FEKs (file encryption keys), 990–991 fibers, 12 FiDOs (filter device objects), 1160-1161 file attributes. NTFS, 940-944, 948-951 file control blocks (FCBs), 936 file mapping objects, 12, 136, 1160. See also section objects file names, 255, 945-948 file objects !fileobj command, 560 attributes, table of, 555-556 cached file pointers, 862 defined, 555 extension fields, table of, 556 File object type, 136 handles to devices, viewing, 559-560 NTFS interactions with, 935-936

opening of files, 557 security of, 558 shared underlying resources, mechanics for, 560-561 symbolic links for, 556, 561-562 viewing data structures of, 557 viewing name mappings, 561-562 file records, NTFS, 938 file references, 1160 file system drivers (FSDs) boot sectors, use of, 896 cache manager lazy writer, 906 cache responsibilities, 868, 897 caching file metadata with mapping and pinning, 870-871 caching operations, 904–905 defined, 68, 542, 1160 dismount operations, 897 explicit file I/O operations, 902-906 file change notification support, 909 filter drivers. See file system filter drivers I/O manager interactions, 896 invocation path overview, 901-902 IRP handling, 903–906 kernel-mode drivers, differences with standard, 895–896 LANMan, 897-899 layering of, 543-544 local, 896-897 mailslots with, 1025 memory manager modified and mapped page writer, 906 memory manager page fault handler, 906-907 named pipes with, 1025 neither I/O for, 571 NTFS driver, 934–936 operations of, 896-897 oplock protocol, 898-899 Raw, 896 remote, 897-899 requests to layered drivers, 578-587 shrinking engine with, 932-933 volume device objects, 896 volume I/O operations, 674-675 volume mounting, 670-674 volume recognition, 672-673, 896 VPBs with, 896 WDK required to build, 895-896 WebDAV, 897 file system filter drivers defined, 68, 907, 1160 Filesystem Filter Manager, 907 Process Monitor as example of, 907-908

virus scanner use of, 907 file system runtime library, 61 file systems access-denied errors, 909 buffer management by cache manager, 871 buffer overflow errors, 910 caching for. See cache manager CDFS, 890-891 clusters. See clusters, file common logging. See CLFS (Common Log File System) common logging file system driver (Clfs.sys), 67 defragmentation, 931–932 drivers. See file system drivers (FSDs) exFAT, 894 FAT. See FAT file systems formats, 889-890, 1160 logical sequence numbers (LSNs), 853-854 metadata defined, 890 metadata update steps ensuring recovery, 853 NTFS. See NTFS (NT File System) overview of, 889-890 recovery from corruption of, 986-988 sectors of. See sectors stop code for fatal errors, 1123 troubleshooting, 908-910 UDF (Universal Disk Format), 891 viewing registered, 900-901 Wow64 file system redirection, 212-213 FileInfo driver, 839 files access-denied errors, 909 attributes, NTFS. See file attributes, NTFS CreateFile function, 557 creation of objects for, 136 file change notifications, 909 handles to open files, searching for, 155-156 NTFS. See NTFS (NT File System) object IDs for, 929-930 object security for, 460 objects, default, 146 reference numbers, NTFS, 942 restore files and directories privilege, 507, 510 symbolic links, 167 virtualization, UAC, 523-526 writing to, access checks on, 460 filter drivers defined, 543, 1161 file system. See file system filter drivers

FVE (full volume encryption), 686 lightweight filter drivers (LWDs), 1057 loading order, 631-632 Plug and Play support, 621 purpose of, 69–70 UMDF reflectors, 617 filter engine, WFP, 1047 filtered admin tokens, 483-484 fingerprint readers, 79 firmware environment modify privilege, 508 flags object header field, 139 flags, global, 200-202 flash memory, 844-846 floating point state, 101–102 foreground processes, 423-425, 1161 foreign volumes, 685 frame-based exception handlers, 115, 1161 frames, stack, 1175 Framework Class Library (FCL), 3 free builds of Windows, 1161 Free page state, 804 freeing virtual memory pages, 707 FRS (File Replication Service), Windows, 956 FSDs. See file system drivers (FSDs) Fsutil.exe default resource manager gueries, 971 NTFS volume information, 941 self-healing checks, 989 transaction queries, 968 FTP, WinInet API for, 1019 function drivers defined, 69, 543, 1161 FDOs (functional device objects), 1161 loading order, 631-632 functional device objects. See FDOs (functional device objects) functions cache copying, 869 fiber functions, 12 kernel support. See kernel support functions Ntdll.dll system support library, 57-58 prefixes, table of, 72-73 process-related, table of, 344-345 system services, 58 thread creation and manipulation, table of, 380 time in, determining, 97-100 Windows API, 4

#### G

games, MMCSS with, 430-434 gates, 178, 189–190, 192–193 Gate Waiting thread execution state, 401 GDI (Graphics Device Interface) batched operations, 55 direct access for, 55 functions for, 54-55 GDI/User objects, 135 service descriptor tables for, 130-133 Win32k.sys, contained in, 54 windowing and graphics system, 37 GDTs (global descriptor tables), 64 Get process functions, table of, 344-345 GetThreadContext function, 12 Gflags.exe tool enabling special pool with, 1141 image loader, viewing debug output from, 221 viewing and editing flags, 200-202 global clouds, P2P, 1040 global flags, 200-202 global replacement policies, 828 GPT partitioning, 654, 660 granted access rights. See also access control defined, 1161 granted-access masks, 495 mechanics of, 157 granularity of memory allocations, 708 graphics device drivers, 54 Graphics Device Interface. See GDI (Graphics Device Interface) guarded mutexes, 178, 189-190 GUI permissions editors, 498-499 GUID Partition Table. See GPT partitioning

## Η

HAL (hardware abstraction layer) architecture, role in, 65–67 BCD options for, 1081 bus driver, acting as, 624–625 checked build version, 49 defined, 37, 1161 determining version running, 66 device drivers, interaction with, 68 DLLs for, 37, 65 driver verifier option, 604 dynamic processor support, 441 Hal.dll, 1075 I/O system component, as a, 539

IRQ mapping IRQLs, 96 kernel dependencies, viewing, 66 lazy IRQL, 93 NSIS miniport driver functions for, 1004 portability role of, 38-39 purpose of, 65 system space for, 737, 752 undocumented interfaces, viewing, 72-73 handles !devhandles command, 155–156 !handle command, 154 Intrace command, 156 access masks of, 153 accessing objects without, 150 advantages of, 150 counters for, 159-161 creation of, 149 debugging mechanisms, 156 defined, 149, 1161 duplication of, 149 flags of, 153 granted access rights, 157 Handle count object header field, 139 handle information object subheader, 139-140 Handle tool, 151 Handle Tracing Database, 156 Handle Viewer, 133 inheritance of, 149, 153 kernel handle tables, 154-156 leaks, 156 names of objects with, 163 object, 1169 object manager rights to, 150 **Object Reference Tracing**, 156 object retention, role in, 159-161 okay to close object method, 148 open file handles, searching for, 155-156 per process maximum, 151-153 processes, lists for, 5, 13 protect from close flag, 153 session namespaces, viewing, 168-169 structure of, 153 subhandle tables, 152 tables for, 150-152, 1161 Testlimit tool for, 152–153 user mode process requirement for, 149 viewing open, 150-151 hard disks. See disks hard links, 923-924 hardware crashes following new installations of, 1124-1125 disk drives. See disks

hardware, continued hardware IDs, 634 HKEY\_LOCAL\_MACHINE\ HARDWARE subkey, 258 interrupt processing. See interrupt dispatching kernel support role, 64-65 memory. See physical memory processors. See CPUs stop codes for, 1123 Windows hardware error architecture, 61 hardware abstraction layer. See HAL (hardware abstraction layer) hardware device drivers, 68, 1161. See also device drivers Hardware Installation Wizard, 632 hashes, 1161 headers, object. See object headers heap manager affinity manager of LFH, 733 allocation management, 730-731 architecture of, 730 C runtime use of, 730 core functionality, 731 debugging features, 734-735 defined, 1161-1162 front end layer, 731 functions for, 730 granularity of allocations by, 729-730 LFHs (Low Fragmentation Heaps), 732-733 locking heaps, 732 pageheap, debugging with, 735 purpose of, 729-730 security features, 733-734 structure of, 731 synchronization of heaps, 732 heaps address ranges, viewing, 758 allocation management, 730-731 block header dumps, 734 buckets, 732-733 creation by processes, 730 default process heaps, 730 defined, 1161 destruction by processes, 730 functions for, 730 HeapWalk block enumeration function, 732 IDs, displaying, 759 image loader initialization of, 220, 222 kernel mode. See pools, memory LFHs (Low Fragmentation Heaps), 732-733 locking, 732 manager for. See heap manager

memory-mapped, issues with, 730-731 multiprocessor issues, 732 pageheap, debugging with, 735 randomization by ASLR, 760 security issues of, 733-734 synchronization, 732 system. See pools, memory H-HDDs, 844-845 hibernation, 840, 1078 hierarchy prioritization strategy for I/O, 599 high-IRQL synchronization ExInterlocked functions, 176–177 fast mutexes, 189-190 Interlocked functions, 172–173 kernel critical sections, 172 motivation for. 171-172 overview of, 171-172 queued spinlocks, 175-176 spinlocks. See spinlocks hives, registry !reg hivelist, 274 ASCII vs. Unicode storage, 281 base blocks, 269 bins, 269-272 blocks, 269 cell indexes. 271 cells, 269-272 defined, 1162 dirty sector arrays, 279 handles, viewing, 268 key cell type, 270 lazy write operations, 279 loading with Regedit, 267 log hives, 278-279 memory mapping, 272–276 memory usage, viewing, 274 paged pool usage, viewing with !reg dumppool, 273 root keys of, 266 security-descriptor cell type, 270 size limits of, 268 structure of, 266, 269-272 subkey cell type, 270 symbolic links, 268 syncs, 279 system hive corruption, 1112 table of registry and file paths, 267 value cell type, 270 value-list cell type, 270 version numbers, 269 volatile, 266 HKEY\_CLASSES\_ROOT (HKCR), 255 HKEY CURRENT CONFIGURATION (HKCC), 259 HKEY\_CURRENT\_USER (HKCU), 253 HKEY\_LOCAL\_MACHINE (HKLM) BCD subkey, 255-257

COMPONENTS subkey, 257-258 CurrentControlSet subkey, 308-309 defined, 23, 255 HARDWARE subkey, 258 hive file paths for, table of, 267 SAM subkey, 258 SECURITY subkey, 258 Services subkey, 282–287 SOFTWARE subkey, 258 SYSTEM subkey, 259, 268 HKEY\_PERFORMANCE\_DATA (HKPD), 259 HKEY\_USERS (HKU) \DEFAULT, 253 hive file paths for, table of, 267 purpose of, 253 user profiles, 254 hooks to keystrokes, 516 host-based virtualization, 228 hotfixes, pending file moves for, 1096 hotpatches, 242-244 HTTP (Hypertext Transport Protocol) 1.0. WinInet API for, 1019 cache functions, 1020-1021 HTTP Server API, 1019–1021 Http.sys, 1019-1020 RPC transport interface for, 1016 serving. See Web servers WebDAV miniport driver, 897 WinHTTP, 1019 hung systems, troubleshooting, 1147-1150 HungAppTimeout registry values, 1115-1116 hypercritical worker threads, 199 hyperspace, 737, 1162 hyperthreading defined, 40 ideal processor numbers with, 440 idling processors, thread preferences while, 443 pause assembly instructions, 174 viewing information for, 436 Hyper-V address spaces for, 238-239 AMD vs. Intel implementations, 232 API library for, 232 architecture of, 230-231 child partitions, 230, 232-234 emulated devices, 235 enlightened storage I/O, 236 enlightenments, 229, 233-234 GPA (quest physical address) space, 238-239 Guest Virtual Address Spaces, 232 - 233hardware device support, 234-237

hardware virtualization, 228 hypervisor architecture, 228 hypervisor component, 232 hypervisor stack, 230–231 I/O architecture, 235-236 integration components, 235-236 intercept mechanism, 239 memory, 238-239 partitions overview, 230 patch issues, 245 purpose of, 229 root partitions, 230-232 scheduler, 237 slowness of installations, 235 SPA (system physical address) space, 238-239 synthetic devices, 235-237 VDevs (virtual devices), 234–235 VID (VM infrastructure driver), 232 virtual machine (VM) service, 231 virtual processors, 237–238 virtualization overview, 228 VMBus, 236-237 VSCs (virtualization service clients), 233, 236-237 VSPs (virtualization service providers), 232, 236-237 Windows Server Core, 231 worker processes, 231-232, 234-235 hypervisors. See also Hyper-V BCD options for, 1081 defined, 1162 library, 60

# 

I/O completion ports advantages of, 592-593 completion status tests, 563 concurrency values, 593-595 creating, 595 defined, 1156 IoCompletion objects, 593 lock contention issues, 594 mechanics of, 593-597 notification modes, 597-598 queue basis of, 595-597 scalability from, 43 thread agnostic I/O, 587, 595 worker factory use of, 388 I/O completion routines, 1162 I/O manager advantages of, 540 boots, initializations during, 1091-1093 cancellations, I/O, 587-592 defined, 538

device driver dispatch routines, 548 device load order role, 626 device objects, 550-555 driver abstraction, 540 driver objects, 550-555 driver verifier option, 604 drivers, layering of, 543-544 error logging routines of device drivers, 550 fast I/O with, 565, 873-875 file object security, 460 file system driver interactions, 896 initialization routines, device driver, 548 IRPs, 539-540, 570-571 MDLs (memory descriptor lists), 570-571 neither I/O, 571 NTFS file system driver interactions with, 934-935 opening files, 557-561 packet-driven nature of, 539 requests to layered drivers, 578-587 requests to single-layered drivers, 572-578 shutdowns, 1117-1118 start I/O routines, 548 Start value for, 623-624 UMDF management, 617 volume mounting role, 670-671 Windows executive, as component of, 59 I/O priorities hierarchy prioritization strategy, 599 idle prioritization strategy, 599 purpose of, 598 storage port driver strategy, 600 system storage driver strategy, 600-601 table of, 598-599 viewing, 601-602 I/O processing asynchronous I/O, 563 bandwidth reservation, 603-604 buffered I/O, 570-571 caching files, 565-566 cancellations, I/O, 587-592 completion ports. See I/O completion ports direct I/O, 570-571 fast I/O, 564-565 I/O completion, 575–577 in-paging I/O, 778–779 interrupts, mechanics of, 573-574 IoCompletion objects, 593. See also I/O completion ports

IRPs in, 566-571 locked user buffers, 587 mapped file I/O, 565-566 neither I/O, 571 priorities, 598-603 requests to layered drivers, 578-587 requests to single-layered drivers, 572-578 scatter/gather I/O, 566 scheduled file I/O, 603-604 status blocks, 575 synchronization issues, 577-578 synchronous I/O, 563, 572-578 thread agnostic I/O, 587 thread termination cancellations, 589-592 types of I/O, 563-571 unkillable processes, debugging, 590-592 I/O subsystem API, 1162 I/O system. See also I/O processing components of, 537-539 defined, 1162 design goals of, 537-538 device drivers. See device drivers file abstraction, 540-541 file objects, 555-562 I/O completion routines, 549 INF files, 538-539 KMDF. See KMDF (Kernel-Mode Driver Framework) manager. See I/O manager miniport drivers, 543 packet-driven nature of, 539 Plug and Play. See Plug and Play manager port drivers, 543 power management with. See power manager typical processing, 540-541 UMDF. See UMDF (User-Mode Driver Framework) I/O, explicit file, 902-906 IA64 CPUs address translation, 772 page sizes for, 705 versions of Windows for, 44-45 virtual address space layouts, 746 Wow64 restrictions, 215 IDE, Ataport.sys, 647 ideal processors, 440-441, 1162 IDL (Interface Definition Language), 1016 idle prioritization strategy for I/O, 599 idle process, 75 idle summary masks, 434 idle system polling behavior, 909

idle threads, 418-419 IDTs (interrupt dispatch tables) defined, 1163 entry numbers, 89 indexes for, 88 interrupt objects, 101 one per processor rule, 89 viewing, 88-89 IEEE 1394 (FireWire), UMDF with, 616 IIS (Internet Information Server), 1019 IKE (Internet Key Exchange), 1051-1052 image files accessed as data, then as executable, 795-796 address ranges for, displaying, 758 DLLs. See DLLs (dynamic-link libraries) image bias computation, 759 large address space awareness, 699, 739, 746 loading. See image loader randomization of, 759-760 image global flags, 200–202 image loader behavior of, 220 bound import tables, 226 defined, 1162 dependencies of DLLs, loading, 222-227 flags, loader data table entry, 225 forwarder entries, 226 import parsing steps, 226-227 initialization steps of, 222 Ldr functions, 58 LDR DATA TABLE ENTRY structures, 223-225 linked DLLs, loading, 222, 226-227 loaded module database, 223–225 loader data table entries, 223-225 loader data table entry fields, table of, 223 loader snaps, 221 mapped files, 710 Ntdll.dll, residence in, 220 PEB\_LDR\_DATA, 223-225 post-process initialization steps, 227-228 purpose of, 220 relocation, 226 tasks of, 220 viewing debug output from, 221 impersonation advantages of, 480-481 client/server model with, 480-483 defined, 458, 1162 disadvantages of, 481

mechanisms available for, 481 modifiers for settings, 482 named pipes, for, 1022 privilege for, 506 RPC, for, 1017 servers, limitations on use of, 482-483 spoofing issues, 482-483 SQOS levels, 482 system global data location okay for, 522 Winsock functions for, 1009 indexing NTFS files, 923, 960-961 INF files, 538-539, 632-634, 1064-1065 init once. See run once initialization initialization routines, device driver, 548, 607, 1162-1163 Initialized thread execution state, 401 in-page I/O operations, 778–779, 1163 input/output. See I/O system instack queued spinlocks, 176 InstallShield, 64-bit Windows issues, 215 instance IDs, PnP, 630 instancing namespaces, 1163 integrity levels access of processes based on, 492 AccessCheck tool, displaying with, 158 default policies, 492 defined, 1163 explicit object integrity levels, 471-472 implicit object integrity levels, 471 launching programs in Low, 480 mandatory integrity checks, 492 object, viewing, 472-473 objects, of, 471-473 PMIE example, 466-470 process propagation of, 466 purpose of, 459 SIDs for, 464-465 spoofing prevention, 482-483 UIPI with, 493-494 viewing for processes, 465-466 integrity of data, IPSec for, 1050 intelligent read-ahead defined, 1163 mechanics of, 875-876 preventing, 876 private cache maps, 1171 viewing with Process Monitor, 878-883 Interactive Services Detection service, 299-300 intercepts, hypervisor management of, 239

Interface Definition Language (IDL), 1016 Interlocked functions, 172-173 Internet APIs. See also Web access APIs FTP, 1019 HTTP APIs. See HTTP (Hypertext Transport Protocol) Internet Explorer memory address ranges, viewing for, 758 Protected Mode integrity levels, 466-470 Internet Key Exchange (IKE), 1051-1052 interrupt controllers APICs, 89-91 IA64 systems, 90 IRQ queries, 88 IRQ to IDT mapping, 89 MP Specification, 89–90 PICs, 89-91 purpose of, 88 routing algorithms, 89-90 slaves, 89-90 state storage by KPCR, 62-64 x64 systems, 89-90 x86 systems, 89-90 interrupt dispatching APC interrupts, 112–114 APICs, 89-91 connecting an interrupt object, 105-106 disconnecting an interrupt object, 105-106 dispatch code, 101 dispatchers defined, 1163 DPC interrupts, 106–111 dt nt! kinterrupt command, 102-106 floating point state, 101–102 hardware interrupt overview, 88-89 I/O device generated of interrupts, 87 interrupt objects, 101-106 IRQ queries, 88 IRQLs. See IRQLs (interrupt request levels) IRQs. See IRQs (interrupt requests) ISRs, handing control to, 87 KilnterruptDispatch, 101 KilnterruptTemplate, 101 masked interrupts, 93-94 message-based interrupts, 106 overview of trap dispatching, 85-87 PICs, 89-91 Plug and Play manager with, 105

real-time processing issues, 104-106 service routines. See ISRs (interrupt service routines) software generated interrupts, 87 software interrupt overview, 106 tables. See IDTs (interrupt dispatch tables) trap handler installation, 87 x64 systems, 89-90 x86 systems, 89-90 interrupt objects, 101-106, 1163 interrupt request levels. See IRQLs (interrupt request levels) interrupt service routines. See ISRs (interrupt service routines) interrupts APC interrupts, 112-114 controllers. See interrupt controllers defined, 86, 1163 device-based, mechanics of, 573-574 disabling by kernel, 87 dispatching. See interrupt dispatching dt nt!\_kinterrupt command, 102-106 idle thread role for, 419 IoConnectInterruptEx API, 106 KINTERRUPT objects, 102, 174–175 masked, 93-94, 172 message-based interrupts, 106 request levels. See IRQLs (interrupt request levels) requests. See IRQs (interrupt requests) routing algorithms, 89-90 service routines. See ISRs (interrupt service routines) viewing objects associated with, 102-106 intrinsic functions, 172-173 IoCompletion objects, 137, 593 IoConnectInterruptEx API, 106 IoQueueWork functions, 198 IP filtering, 1049–1050 IPIs (interprocessor interrupts), 96, 1163 IPSec (Internet Protocol Security), 1050-1052, 1054 IPv4, 1044-1045 IPv6 HTTP Server API support for, 1019 Next Generation TCP/IP Stack for, 1044-1045 Peer Name Resolution Protocol (PNRP), 1039-1041

SMB (Server Message Block) protocol with, 1025 Winsock support for, 1007 WSK (Winsock Kernel) support for, 1004 IrDA, Winsock Helper library for, 1011 IRPs (I/O request packets) !irp debugger command, 570 associated, 584-585 buffer management, 570-571 cancel I/O routines, 549 components of, 568 crash dump analysis of, 1146, 1150 defined, 1162 device driver dispatch routines, 548 device trees, flow through, 627 examining, 581-582 file system driver handling of, 903-906 function codes, 568 headers of, 568 I/O completion, 575 I/O manager creation of, 539-540 IRP stack locations, 579 KMDF model with, 612-614 lists of, 569 mechanics of, 566-567 monitoring with Driver Verifier, 606 stack locations, 568-570 start I/O routines, 548 thread termination cancellations, 589-592 uncompleted, 581-582 IRQLs (interrupt request levels) !irgl command, 95 APC level, 97 clock level, 97, 109 correctable machine check levels, 97 crashes due to, 101 defined, 92, 1163-1164 device levels, 97 DPC/dispatch level, 97, 100-101, 106-107, 171-172 fast mutex raising of, 189 forcing IRQL checking with Driver Verifier, 802 high level, 96 high, crashing systems with, 1135-1137 high, synchronization. See high-IRQL synchronization interprocessor interrupt level, 96 interrupt objects, 101–106 IPIs, 96

kernel-mode thread effects, 94 lazy IRQL, 93, 1165 levels, list of predefined, 96-97 levels, purposes of specific, 96 low, synchronization. See low-IROL synchronization mapping IRQs to, 96 masked interrupts, 93-94, 172 multiprocessor system issues, 434-435 numbers for, 92 page fault stop codes, 1121 passive level, 97 PCR, values saved to, 95 power fail level, 96 processor IRQL settings, 93 profile level, 97 servicing order, 92-93 synchronization dependence on, 171-172 system worker threads for lowering, 198 thread scheduling, raising for, 405 threads, of, 399 user-mode code level, 96 IRQs (interrupt requests) defined, 1163 mapping IRQLs to, 96 mapping to IDTs, 89 queries for, 88 real-time processing issues, 104-106 verifying with Device Manager, 103-104 iSCSI drivers, 648 isolation of services, 294-300 isolation of transactions by TxR, 966-968 ISRs (interrupt service routines) connecting an interrupt object, 105-106 control, transfers to, 87 defined, 1164 device driver use of, 548-549 device interrupts, mechanics of, 573-574 interrupt objects, 101-106 Plug and Play manager with, 105 purpose of, 87 Itanium processors. See IA64 CPUs

#### J

jobs !job command, 447 binding during process creation, 359 default working sets, 447 defined, 13 job objects defined, 445, 1164 jobs, continued maximum active processes limit. 446 object type for, 136 per-process user-mode CPU time limits, 446 process priority class, 447 processor affinity setting, 447 scheduling class, 446 security limits, 447 user-interface limits, 447 user-mode CPU time limits, 446 viewing names and processes of, 447-449 virtual memory limits, 447 Windows API functions for, table of, 446 Joliet disk format, 890-891 journaling, 1164 junctions, 926

# Κ

Kd.exe, 28, 1134 Ke spinlock functions, 174–175 KeAcquireStackQueuedSpinLock, 176 KeBugCheckEx function, 87, 1120-1121 KelnitThread, 360 Kenrate tool, 97-100 Kerberos authentication domains, user logons to, 517 IPSec support for, 1051 mechanics of logons, 518 purpose of, 513 kernel debugger commands lanalyze command, 1149 lapic command, 91 !dbgprint command, 49 !defwrites command, 886 !devhandles command, 155–156 !devnode command, 627 !devstack command, 579 !drvobi command, 671 lexqueue command, 200 Igflag command, 202 !handle command, 133, 154 !heap, 734 !htrace, 156 !idt command, 88-89, 102 lioapic command, 91 lirp command, 1145-1147 !irgl command, 95 ljob command, 447 !locks command, 191 Imemusage command, 807 !miniports, 1055 Inuma command, 437

lobject command, 144, 489, 552-553 lobtrace, 156 !pcr command, 62-64, 95 !pic command, 91 !popolicy command, 642 !process command, 144, 345, 447-449, 765, 1144 Iglocks command, 176 !ready command, 391 !reg dumppool, 273 !reg findkcb, 278 !reg hivelist, 274 !reg kcb, 278 !reg openkeys, 278 !teb command, 378 !thread command, 184, 376, 569 !timer command, 109 !token command, 478 !vm command, 703, 1145 !wdfkd.wdfldr, 608 !wsle, 830 defined, 29 lm kv, 547 kernel debugging ! commands. See kernel debugger commands attaching Debugging Tools to user-mode processes, 27 booting into debugging mode, 1148-1149 crash dump files, 28 crashes, viewing with host debuggers, 1151 debug events, table of, 216-217 debugger extension commands, 29 defined, 26 dt command, 29-30 handle tables, viewing, 154 help file for, 29–30 KPCR, displaying, 62-64 LiveKd tool for, 30-31 local, 28 remote connection method, 28 security descriptors, viewing, 488-490 substructures, viewing, 30 symbol files, 26-27 tools for, 26 Windows executive library, 60 kernel dispatcher objects. See dispatcher objects kernel event tracing, 207-210 kernel handle tables, 1164 kernel logger. See KT Kernel Logger Kernel Memory counters, 702 kernel memory dumps, 1126-1129, 1164

kernel mode access dangers, 16 address space of, 16 architecture, role in system, 34-35 cache copying functions, 869 code signing (KMCS), 17 components of Windows, 37 defined, 16, 1164 device drivers. See kernel-mode device drivers executive, Windows, 37 HAL (hardware abstraction layer), 37 handle tables for, 154-156 heaps. See pools, memory KMDF. See KMDF (Kernel-Mode Driver Framework) monitoring in Task Manager, 18 Ntdll.dll system support library, calls from, 57-58 performance counters for, 17–19 switching with user mode, 17 system service dispatching, 127-129 system threads. See system threads time in, determining, 97-100 windowing and graphics system, 37 Kernel-Mode Driver Framework (KMDF). See KMDF (Kernel Mode Driver Framework) kernel objects, 135, 1164-1165 Kernel Patch Protection (KPP), 244-246 Kernel Profiler tool, 97–100 kernel profiling, 97 kernel queue worker factory support, 388 Kernel Security Device Driver. See KSecDD (Kernel Security Device Driver) kernel stacks, 786-787, 816 kernel streaming filter drivers, 68, 1165 kernel support functions, 4 kernel transaction manager. See KTM (Kernel Transaction Manager) kernel trap handlers. See trap dispatching kernel variables, 342-343, 379 kernel, Windows boot process initialization of subsystems, 1088-1093 compatibility between Windows versions, 45 context switching, 64-65 control objects, 62

debuggers in. See kernel debuaaina defined, 37, 1164 dispatcher objects. See dispatcher obiects executive objects, relationship to, 61 handle tables for, 154-156 hardware support role, 64–65 kernel-mode components of Windows, 37 KPCR. See KPCR (kernel processor control region) KPRCB. See KPRCB (kernel processor control block) microkernel-based operating systems, 34-35 mode for processes. See kernel mode MS-DOS support, 64 Ntoskrnl.exe binaries links, 67 objects, 61–62 processor control region, 62–64 protected process support, 347 structure of, 61 transaction manager. See KTM (Kernel Transaction Manager) unified for multiple CPUs, 41 user-written code for, using device drivers, 69 variables. See kernel variables Kernel32.dll CreateThread function, 380-381 mailslots implementation by, 1024-1026 named pipes implementation by, 1024-1026 process initializing operations, 360-362 kernel-mode device drivers bus drivers, 542-543 C programming language for, 550 categories of, 542 class drivers, 543 defined, 1165 file objects, 555-562 file system. See file system drivers (FSDs) filter drivers, 543 function drivers, 543 I/O requests to single-layered drivers, 572-578 layering of, 543-544 listing, 546 Im kv command, listing with, 1144 miniport drivers, 543 Non-Plug and Play drivers, 542, 550 Plug and Play drivers, 542 port drivers, 543

structures of, 547-550 WDM. See WDM (Windows Driver Model) drivers kernel-mode graphics drivers, 1165 kernel-mode system threads. See system threads KeServiceDescriptorTable, 130–133 KeSynchronizeExecution, 578 key objects, 137, 276, 1165 keyed events, 186-189, 1165 keys, encryption, 991 keys, registry cell indexes, 271 control blocks, 1165 defined, 251, 1165 **HKEY CLASSES ROOT, 255** HKEY\_CURRENT\_CONFIGURATION (HKCC), 259 HKEY\_CURRENT\_USER, 253 HKEY LOCAL MACHINE. See HKEY\_LOCAL\_MACHINE (HKLM) HKEY\_PERFORMANCE\_DATA (HKPD), 259 HKEY\_USERS (HKU), 253-254 key cell type, 270 key control blocks, 276-278, 281 key object type, 276-277 naming convention, 251 new, created by applications, 277 object namespace form of key names, 276 root keys. See root keys, registry subkeys, 251 symbolic links, 268 value types, 251-252 KINTERRUPT, 102, 174–175 KiThreadStartup, 363 KiWaitTest function, 179 KMCS (kernel-mode code signing), 17, 246-247 KMDF (Kernel-Mode Driver Framework) add-device routines, 607 attributes, table of, 612 callback routines for events, 607-608, 614 data model for, 608-612 defined, 70 dispatch methods for queues, 614 displaying drivers, 608 events, 607-608 Evtlo callback routines, 607 handler tasks, 614 handlers for IRPs, 612–613 hierarchy of, 609–611 I/O model, 612-614 initialization routines, 607 IRPs with, 612-614 object contexts, 611-612

object management, 608-609 object types, table of, 609-610 power management states, 614 queues for, 613-614 structure of drivers for, 607 suitability of, 607 WDM, relation to, 607, 612 KOBJECTS enumeration, 185 KPCR (kernel processor control region), 62-64 KPP (Kernel Patch Protection), 244-246 KPRCB (kernel processor control block) cache mapping and pinning fields, 871 cache MDL activity fields, 872 cache read activity fields, 869-870 fast I/O fields, 874-875 flush operation fields, 883 lazy write fields, 877 mechanism of, 62-64 thread-scheduling fields, 405 **KPROCESS** blocks creation of, 356 KelnitializeProcess, 356 page directories addresses, 764 structure of, 338-340 KSecDD (Kernel Security Device Driver), 455 KT Kernel Logger, 207-210 **KTHREAD** blocks defined, 372 displaying, 375 fields, table of, 372-373 initialization during process creation, 360 system service pointer field, 372 KTM (Kernel Transaction Manager) APIs for, 260 CommitTransaction function, 261 CreateTransaction function, 260 deferred deletion of objects, 160 defined, 60, 1165 DTC, enabling of, 240 Enlistment objects, 241 Ktmutil.exe tool for viewing, 241 logging operations, 260–261 NTFS use of, 240 purpose of, 240 resource manager (RM), 261–262 Resource Manager (RM) objects, 241 Tm object types, 137 Transaction Manager (TM) objects, 241 Transaction objects, 241 TxF with, 240, 973 TxR with, 240

#### L

languages, single worldwide binary for. 24 LANMan, 897-899 large address space aware images, 699, 739, 746 large pages, 705-706 last known good control sets BCD option for booting, 1082 defined, 1165 HKLM\SYSTEM subkey, 259 mechanics of, 1101 SCM management of, 308–309 screen crashes during boots, for correction of, 1113 last processor numbers, 440 latency, striped volumes for reducing, 663-664 layered design of Windows, 38 lazy evaluation, 719, 787 lazy IRQL, 93, 1165 lazy writing, 877-883, 906, 1165 LCNs (logical cluster numbers) data runs with, 950-951 defined, 1166 physical addresses, conversion to, 938 VCN-to-LCN mapping, 939–940 LDAP (Lightweight Directory Access Protocol), 1011, 1067 LDM (Logical Disk Manager) partitioning advantages of, 656 database for, 656-657 GPT or MBR with, 660 LDMDump, 658 viewing databases, 658 volume manager for, 661 Ldr. See image loader LdrpInitializeProcess, 369 LDTs (local descriptor tables), 64 legacy drivers, 1166 LFHs (Low Fragmentation Heaps), 732-733 LFS (log file service), 976-978, 981 licensing, determining features enabled by, 46-47 lightweight filter drivers (LWDs), 1057 line-based interrupts, 106 Link-Layer Topology Discovery (LLTD), 1043 link-local clouds, P2P, 1040 Link-Local Multicast Name Resolution (LLMNR), 1039 links, hard, 923-924 lists, ExInterlocked functions for, 176-177 LiveKd tool, 30-31, 1129

LKG. See last known good control sets LLMNR (Link-Local Multicast Name Resolution), 1039 LLTD (Link-Layer Topology Discoverv), 1043 Im kv command, 1144 load and unload device drivers privilege, 510 load balancing, network, 1068-1069 loaded module database, 223-225 loader data table entries, 223-225 loader snaps, 221 loader, image. See image loader local FDSs, 896-897, 1166 Local group, SID for, 462 local kernel debugging, 28, 1166 local procedure calls advanced. See ALPCs (Advanced Local Procedure Calls) fast. See fast LPC LPCs replaced by ALPCs, 203 local replacement policies, 828 local RPC, 1017-1018 local security authentication server process. See LSASS (local security authentication server process) Local Security Authority Server (Lsasrv), 992-998 Local Security Authority subsystem. See Lsass (Local Security Authority subsystem) local security policy, 511 Local Security Policy Editor, 501, 511, 533-535 local service account, 288, 291 local system accounts characteristics of, 289 defined, 288, 1166 group memberships of, 289 privileges of, 289–290 service applications running in, 288-290 Windows subsystem services in, 297 locally unique identifiers. See LUIDs (locally unique identifiers) LocalService default service groupings, 314 location awareness. See NLA (Network Location Awareness) locking pages in physical memory, 707-708 log hives, 278–279, 1166 log sequence numbers (LSNs), 914-915 log start LSNs, 914 logging base log files, 913-914

boot logging in safe mode, 1114 cache manager recovery support, 853-854 change logging, 927-928 CLFS. See CLFS (Common Log File System) common logging file system driver (Clfs.sys), 67 containers, 913-914 dedicated logs, 911-913 defined, 910, 1166 Event Log logging. See Event Log; **Event Logger** event tracing for, 207-210 journaling, 1164 kernel logger, enabling, 208–210 log record structures, 910 LSNs (log sequence numbers), 914-915, 917 multiplexed logs, 911-913 NTFS log file writes, 940 security event log management privilege, 511 torn writes, 915 transaction logs. See CLFS (Common Log File System) TxF logging, 973 Logical Disk Manager (LDM) partitioning, 656-660 logical drives, 653-654 logical network identity and interfaces, 1043 logical prefetching DLL loading by, 369 mechanics of, 823-827 prefetcher kernel component, 1166 process initialization, during, 363 logical processors, 435 logical sequence numbers (LSNs), 853 logoffs, tracing with Process Monitor, 265-266 logons. See also Winlogon access check step, 518 account rights retrieval for, 502-503 authentication calls, 514 authentication of. See authentication components of, 513 credential providers for, 514 Ctrl+Alt+Delete logon attention, 453, 515-516 interface, displaying, 514. See also LogonUI listing active sessions, 519-520 logon process, 1167. See also Winlogon manager for. See Winlogon

overview of, 513-515 registry, reading of, 250 SCM, notification of success to, 308-309 secure logon facility rating, 452 single sign-ons, 515 tokens, created for, 473, 518 tracing with Process Monitor, 265-266 trusted path functionality, 453 user interface for. See LogonUI user logon steps, 516-518 user profiles, loading, 520 LogonUI credential provider use of, 79 defined, 455 network secondary authentication capabilities, 515 purpose of, 514 user logon steps, 516–518 LogonUser function, 481-483 look-aside lists, 728-729, 1167 low-IRQL synchronization condition variables, 195–196 dispatcher headers, 182–185 event setting mechanism, 179 executive resources, 190–191 guarded mutexes, 189–190 kernel dispatcher objects. See dispatcher objects keyed events, 186-187 KiWaitTest function, 179 mechanisms for, lists of, 178 purpose of, 177–178 pushlocks, 192-193 SRW locks, 196 wait blocks, 183–186 low-memory conditions keyed events, 187-188 simulating to test drivers, 802 trimming working sets to free up, 829 LPCs (local procedure calls) advanced. See ALPCs (Advanced Local Procedure Calls) fast. See fast LPC KSecDD functions for, 455 LRU (least recently used) algorithm, 827-828 LSA (Local Security Authority) account right retrieval, 502–503 audit record messages to, 512 policy database, 1166 server process, 1166 Lsasrv (Local Security Authority Server), 992-999 LSASS (local security authentication server process) access token generation, 80 defined, 80

logging on services, 305 mechanics of, 80 SCM calls to, 301-302 services contained by, 313 Lsass (Local Security Authority subsystem) act as part of operating system privilege, 508, 510 audit responsibilities, 511 defined, 454, 1166 EFS management, 992 initialization, 457 KSecDD functions for, 455 local security policy, 511 policy database, 454 SAM service, 454 token creation by, 473 user logon steps, 516-518 Winlogon authentication calls to, 514 LSNs (log sequence numbers) base LSNs, 973 defined, 1167 mechanics of, 914-915 restart LSNs, 914, 973-974 translating virtual of physical, 917 LSNs (logical sequence numbers), 853-854 LUIDs (locally unique identifiers), 476-477, 520 LWDs (lightweight filter drivers), 1057

### Μ

magic packages, 1054 mailslots defined, 1021 file system drivers for, 1025 implementation of, 1024-1026 operation of, 1023 UNC names for, 1021 Managed Object Format (MOF) language, 319-323 management applications, 318-319 mandatory integrity checks, 492 mandatory integrity control, 22 mandatory labels, 471 mandatory policies, object, 473 mandatory policies, token, 476 manifests, assembly, 364–365 manual-reset events, 195 MAPI support, 1067 mapped files ACLs for, 713 address ranges, viewing, 758 defined, 710 I/O of, 565-566, 1167 image loader with, 710 MapView functions, 710

prototype PTEs, 776–777 viewing with Process Explorer, 711 mapped page writer, 700, 812-813 MapUserPhysicalPages functions, 720 MapView functions, 710 marshalling areas, 1167 masks, access, 496-497 masks, active processor, 434 masks, affinity. See affinity masks masks, IRQL, 93-94, 1167 Master Boot Record. See MBR (Master Boot Record) master file tables, NTFS, 938-941 MBR (Master Boot Record) bootable partition searches by, 1076 GPT disks, on, 654 partition tables, 1170 partitioning based on, 653-654, 660 transfer of control to, 1076 troubleshooting corruption issues, 1109 MBR partitioning, 653-654, 660 MCMs (miniport call managers), 1057-1058 MDLs (memory descriptor lists) Direct I/O memory descriptions, 570-571 DMA caching use of, 872 Driver Verifier checks of, 803 dummy pages, 780 support routines, 762 Media Foundation API, 346–348 MemInfo tool paging list dumps with, 806 PFN entries, 817 physical memory layout, 821 standby paging list sizes, 810–812 MemLimit utility, 755 memory lvm command, 703 64-bit address spaces, 15 address spaces for. See address spaces amounts supported, 818-819 bad physical pages list, BCD, 1079 commit charge notification, 834 committed. See committed pages diagnostics tool, 332 execution prevention. See DEP (data execution prevention) file mapping objects, 12 flash, ReadyBoost for, 844-845 Hyper-V management of, 238-239 look-aside lists, 728-729 low, simulating to test drivers, 802 low, trimming to increase. See working set manager

memory, continued manager. See memory manager mapped files. See mapped files mapping virtual to physical. See address translation mapping with PAE. See PAE (Physical Address Extension) Memory bar histogram, 702 nonpaged, 570-571 notification events, 833-835 paging. See paging virtual memory to disks paging defined, 1170 physical. See physical memory Physical Memory counters, 702 pools. See pools, memory priority numbers, 809-812 private address spaces for processes, 712, 758 proactive management of. See SuperFetch service process page file quotas, 707 process virtual address spaces, 12 protecting, 711-713 quotas for types of processes, 756 RAM. See physical memory registry hives, mapping of, 272-276 shared memory sections, 12 SuperFetch. See SuperFetch service versions of Windows, amount supported by, 44-45 virtual implementation for processes. See virtual memory system Write Copies/sec counter, 719 zeroing, 701, 808 Memory and Process performance counters. See performance counters Memory Diagnostic Tool, Windows, 1106 memory dumps analysis. See crash dump analysis kernel. See kernel memory dumps memory manager boot initializations by, 1089, 1091 cache manager use of, 849-850 cache size issues, 855-859 cluster prefetches, 779-780 clustering, 1156 commitment, 1156 component overview, 700-701 copy-on-write page protection, 718-719 core services overview, 699-700 defined, 1167 demand paging, 787, 823 dereference segment threads, 701

DLL loading, 760 driver verifier option, 604 exception handler of, 700 execution prevention. See DEP (data execution prevention) executive, as component of, 59, 700 flushing of cache pages, 877 granularity of allocations, 708 Http.sys with, 1020-1021 internal synchronization of, 701 kernel-mode system thread components, 700-701 logical prefetching, 823-827 look-aside lists, 728-729 mapped file I/O, 1167 mapped page writer, 700 mapping virtual to physical memory, 699 Mm functions of, 704 modified and mapped page writer, 812-813, 906 modified page writer, 700 multiprocessor system capabilities, 701 notification events, 833-835 NUMA support, 791–792 page directories, 764-766 page fault handler, 906-907 page fault handling. See page faults page file management. See page files page priority handling, 809–812 page table creation, 762, 787-788 page units, 705-706 paging function of, 699 permissions for sections, 713 placement policies, 827-828 pools. See pools, memory primary tasks of, 699 process handle permissions, 704 process/stack swapper component, 700 prototype PTEs, 776–777 PTEs, setting bits in, 767 pushlocks in, 193 quotas, 756 replacement policies, 827-828 section objects. See section objects services overview, 704 shared memory sections, 709-711 stop codes generated by, 1122 system thread use, 76 transparency of, 14 virtual address spaces. See virtual address space layouts Windows API functions exposing services of, 704

working set manager, 700 zero page threads, 701 zeroing memory, 807-809 memory-mapped executable issues, 1096 memory-mapped file functions, 704 Memtest.exe, 1075 Message Queuing API, 1032 message-based interrupts, 106 metadata base log file structure, 913-914 defined, 890, 1167 extensions metadata directory, NTFS, 941 logging by NTFS recovery support system, 976-980 NTFS metadata, 938, 947-948 update steps ensuring recovery, 853 methods, object. See object methods MFTs (master file tables), NTFS defined, 1167 mechanics of, 938-941 mirrors, 1167 TxF data stored in, 971 viewing information about, 941 microkernel-based operating systems, 34-35 Microsoft Developer Network (MSDN), 1168 Microsoft Interface Definition Language (MIDL) compiler, 1016 Microsoft Systems Center 2007, 121 Microsoft Transaction Server (MTS), 1032 MIDL (Microsoft Interface Definition Language) compiler, 1016 Milnitialize functions, 751 MiModifiedPageWriter, 812-813, 906 minidumps, 1127-1128 miniport drivers defined, 543, 1167 Flags field, 1056 LANMan Redirector, 897 listing loaded, 1055 MCMs (miniport call managers), 1057-1058 NDIS, 1004, 1053 partitioning information, 651–652 place in disk driver architecture, 647 Remote NDIS, 1060-1062 WebDAV, 897 Windows-supplied, 648 mirror sets, 1167 mirrored volumes, 664-666, 675, 1167

MiSystemVaType array, 753 MiSystemVaTypeCountLimit array, 755 mklink utility, 923-926 Mm functions, 704, 708 MMCSS (MultiMedia Class Scheduler Service), 420, 430-434 modes kernel. See kernel mode performance counters for, 17-19 purpose of, 16 switching between by applications, 17 user. See user mode viewing in Task Manager, 18 modified and mapped page writer, 700, 812-813, 906, 1167-1168 Modified no-write page state, 804 Modified page state, 804 modified page writer, 700, 812-813, 906 Mount Manager, 667-674 mount points, 669-670, 1168 mounting devices defined, 1168 dismount operations, 897 Plug and Play with, 668 registry storage of data for, 667-668 removable media, 674 reparse points, 669 types of devices mounted, 667-668 volume mounting, 670-671, 939 VPBs (volume parameter blocks), 670-673 MoveFileEx API, 1096 MP Specification, 89–90 MPIO (Multipath I/O) drivers, 648-649 MPR (Multiple Provider Router), 303, 1034-1036 MS DTC (Microsoft Distributed Transaction Coordinator), 1032 Msconfig utility, 1100 MSDN (Microsoft Developer Network), 1168 MS-DOS file names, 945-947 granularity of memory allocations, 708 kernel support for, 64 support images for process creation, 352-353 symbolic link creation by Smss, 1094 Msinfo32, 71, 546 MSV1 0, 513, 517-518 MTS (Microsoft Transaction Server), 1032

multimedia playback priority boosts, 420 multipartition volumes, 645, 661-667, 1168 Multipath I/O (MPIO), 648-649 multipathing, 1168 multiple core system thread scheduling, 435 Multiple Provider Router. See MPR (Multiple Provider Router) multiple redirector support, 1033-1038 multiple sessions, Terminal Services for, 19-20 Multiple UNC Provider. See MUP (Multiple UNC Provider) multiprocessor systems. See also SMP (symmetric multiprocessing) boot initialization of extra processors, 1091 fast mutexes, advantages of, 189 heap scaling issues, 732 idle threads, 418-419 IPIs (interprocessor interrupts), 96 memory manager capabilities for, 701 number of supported processors, 40 scalability, 43 thread scheduling. See multiprocessor thread scheduling unified kernel, 41 versions of Windows, amount supported by, 44-45 multiprocessor thread scheduling active processor masks, 434 affinity masks, 438-440 compared to uniprocessor systems, 434 dispatcher database considerations, 434-435 dynamic processor issues, 441-442 ideal processor numbers, 440-441 idle processors, scheduling while there are, 443 idle summary masks, 434 IRQL issues, 434-435 last processor numbers, 440 logical processors, 435 no idle processors, choosing when, 443-444 NUMA systems, 436-438 per-CPU deferred ready state thread list, 435 specific CPUs, selecting threads for, 444

multitasking. See also SMP (symmetric multiprocessing) defined, 39 preemption scheduling scenario, 414 voluntary switch scenario, 413 multithreading atomic execution problem, 197 ideal processor numbers with, 440 multiprocessor support for, 43 MUP (Multiple UNC Provider) defined, 1034 MPR use of, 1036 operation of, 1037-1038 mutants. See mutexes mutexes critical sections, inside, 194-195 defined, 1168 executive mutexes. See fast mutexes fast mutexes, 189-190 guarded mutexes, 189-190 Mutex object type, 137 OS/2 history of, 137 purpose of, 182 mutual exclusion, 170-171, 1168. See also synchronization

# Ν

name resolution defined, 1039 DNS. See DNS (Domain Name System) LLMNR (Link-Local Multicast Name Resolution), 1039 Peer Name Resolution Protocol (PNRP), 1039-1041 WINS, 1039 Winsock name-resolution functions, 1009 name retention, 159, 1168 named pipes defined, 1021 driver for, protected prefix for, 1094 file system drivers for, 1025 format for names, 1021 functions for, 1021-1022, 1024 impersonation for, 481, 1022 implementation of, 1024–1026 mode options, 1021-1022 operation of, 1021–1022 PipeList tool, 1025-1026 reading and writing functions, 1022 RPC with, 1016-1018 servers, 1021 transactions with, 1022 UNC names for, 1021 viewing, 1025-1026

names of objects base object names, listing, 165 case sensitivity of, 163 directories, 163 global visibility of, 162 handles, relation to, 163 kernel objects, 163-164 management of, 162-166 network visibility of, 164 private namespaces, 164 session namespaces, 167–169 single-instancing with named objects, 166 squatting attacks, 164 namespaces BaseNamedObjects, 167 DosDevices, 167-168 global, 167 instancing, 167, 1163 Key object type, 137 local, 167 private namespaces, 164–167 registry, 276 session namespaces, 167–169 virtualization, UAC, 521-528 volume, 667 Winsock, adding service providers to, 1009 WMI, 324-325 NAP health certificates, 1051 NAT (network address translation), 1049-1050 National Computer Security Center (NCSC), 451 native applications, 1168 native system services, 4, 51, 130-133 Nbtstat command, 1028 NCSC (National Computer Security Center), 451 NDIS (Network Driver Interface Specification) activity awareness of drivers, 1054 call managers, 1057–1058 components of, 1053-1055 connection-oriented (CoNDIS), 1055, 1057-1060 drivers, 1053-1054 header-data split capability, 1054 interfaces for drivers, 1055 intermediate drivers, 1057 IPSec with, 1054 library (Ndis.sys), 1004, 1053-1054 lightweight filter drivers (LWDs), 1057 listing loaded miniports, 1055 load balancing drivers, 1068-1069 MCMs (miniport call managers), 1057-1058 miniport drivers, 1004, 1053, 1056

Network Monitor, 1059–1060 protocol drivers, 1003-1004, 1053-1054 purpose of, 1053 receive scaling ability, 1054 Remote, 1060-1062 run-time configuration capability of, 1054 TCP/IP offloading, 1054 wake-on-LAN, 1054 neither I/O, 571 NetBIOS (network basic I/O system) API implementation, 1029 disadvantages of, 1027 LAN adapter (LANA) numbers, 1027-1028 name system, 1027 Next Generation TCP/IP Stack with, 1045 operation of, 1028 routing scheme for, 1028 sessions, 1028 TCP/IP, over, 1029 viewing names with Nbtstat, 1028 WINS name resolution for, 1039 Winsock Helper library for, 1011 Netlogon, 455, 518 Netsh.exe, 1010, 1052 network adapters header-data split capability, 1054 logical network interfaces for, 1043 NDIS miniport drivers, 1004 wake-on-LAN, 1054 Network and Sharing Center, 1034 network drives, SCM notification role, 303 network file system, 872, 1168 Network Load Balancing, 1068–1069 Network Location Awareness (NLA), 1011, 1042-1043 network logon service, 1168 Network Map functionality, 1043 Network Monitor, 1059–1060 network protocol drivers. See protocol drivers network provider interfaces, 1035 network redirectors and servers, 68, 852, 885-886, 1168 network service account, 288, 290-291 networking adapters. See network adapters APIs for. See networking APIs architecture for, overview of, 1001 binding, 1064-1065 BITS (Background Intelligent Transfer Service), 1030 components for, list of, 1003-1005 datagrams, 1008, 1013

diagnostics for, 332 file system drivers, network, 1168 filtering for. See WFP (Windows Filtering Platform) goal for, 1001 Helper libraries for protocols with Winsock, 1011 IP filtering, 1049-1050 IPSec (Internet Protocol Security), 1050-1052 layers, OSI, 1002-1003 LLTD (Link-Layer Topology Discovery), 1043 location awareness. See NLA (Network Location Awareness) mailslots for. See mailslots Message Queuing API, 1032 MUP for. See MUP (Multiple UNC Provider) named pipes for. See named pipes NAT, 1049-1050 NetBIOS API. See NetBIOS (Network Basic I/O System) network layer, OSI, 1002 Network Monitor, 1059-1060 NetworkService default service groupings, 314 OSI Reference Model, 1001–1003 Peer-to-Peer Infrastructure APIs, 1031 protocol drivers. See protocol drivers QoS (Quality of Service), 1062-1064 redirectors. See network redirectors and servers remote access, 1066 remote procedure call API. See RPC (remote procedure call) request-reply model, 1001 restriction rules, table of, 297 software types in stacks, 1001 stacks for. See stacks, network TCP/IP protocol. See TCP/IP TDI clients. See TDI (Transport Driver Interface) clients topology discovery. See LLTD (Link-Layer Topology Discovery) transport service providers, adding, 1009 UPnP (Universal Plug and Play), 1032-1033 Web access. See Web access APIs well-known addresses for Winsock, 1009 Winsock API for. See Winsock WNet API, 1033-1036 networking APIs kernel. See WSK (Winsock Kernel) list of, 1006

mailslots. See mailslots named pipes. See named pipes NetBIOS. See NetBIOS (network basic I/O system) purpose of, 1003 RPC. See RPC (remote procedure call) sockets. See Winsock Web access. See Web access APIs Next Generation TCP/IP Stack, 1012-1013, 1044-1045, 1053-1054 NLA (Network Location Awareness), 1011.1042-1043 NLS for internationalization, 222 NMR (Network Module Registrar), 1012-1013 no execute page protection, 713-718. See also DEP (data execution prevention) Nobody group, 462 nodes, NUMA, 436-438 nonpaged memory, 570-571 nonpaged pools corruption of, 1140-1142 defined, 721, 1168 initial sizes of, 722 location of, 721 monitoring usage of, 724-728 notification events, 834 number of, 721-722 quotas for, 756 reservation of addresses for, 751 sizes of, 722-724 system, 737 system space addresses for, 752 Non-Plug and Play drivers defined, 542 device object creation, 550–551 legacy drivers, 620-621 Process Monitor device driver mechanics, 262 Start values, 623-624 nonsignaled state, 179 nonuniform memory access architecture. See NUMA (Non Uniform Memory Architecture) No-Read-Up object policy, 473, 492 notification events, 195, 833-835 Notmyfault tool Buffer Overflow bug, creating, 1141-1142 code corruption from drivers, 1143-1144 driver information commands, 1138-1139 Hang option, 1149–1150 High IRQL Fault option, 1135-1137 launching, 1134

pool leak detections, 727-728 Stack Crash option, 1145–1147 stack traces of executing threads, 1138 stop codes shown by, 1137 unkillable processes, debugging, 590-592 verbose analysis with, 1137-1139 NtCreateFile system service, 902 NtCreateUserProcess, 349, 351-352, 360 Ntddk.h ASSERT macro, 48 Ntdll.dll defined, 37, 1168 functions in, 57-58 heap manager functions, 730 hotpatching, 242 image loader, 220 NtCreateFile function, 557 purpose of, 57 system services functions, 58 undocumented interfaces, viewing, 72-73 user-mode debugging role, 217-218 NTFS (NT File System) \$DATA attribute, 943-944 advanced feature list, 920 advanced feature overview, 895 atomic transactions, 918-919 attribute lists, 1154-1155 attributes, file, 940-944, 948-951 bad clusters, 940-941, 985-988 base file records, 938 bitmap file of allocation state, 940, 1155 boot file, 940 cache manager recoverable file system support, 853-854 cache manager with file system driver, 935 change journal files, 941, 956-959 change logging, 927-928 clusters for, 895, 937-938 compression support, 927, 951-956 data attribute, 943 default resource manager directory, 941 defined, 895 defragmentation support, 931-932 design goals of, 918-920 dynamic bad-cluster remapping, 923 dynamic partitioning, 932-933 encryption support. See EFS (Encrypting File System) extensions metadata directory, 941

FCBs (file control blocks), 936 file names, 945-948 file objects and handles, 935-936 file records, 938, 942-944 file reference numbers, 942 file system driver of, 934-936 Filename attribute, 943 hard links, 923-924 I/O manager interactions with file system driver, 934-935 indexing facility of, 923, 943, 960-961 KTM update support for, 240 LCNs (logical cluster numbers), 938-940, 950-951 local file system driver for, 896-897 log file writes, 940 metadata files, 938 MFTs (master file tables), 938-941, 971 mirror, MTF, 939 mount points with, 669-670 mounting volumes, 939 MS-DOS file names, 945-947 nonresident attributes, 948-951 Ntfs.sys, 896 object IDs, 929-930, 941, 944, 961 OLE linking, 929-930 per-user volume quotas, 928 physical disk address calculations, 938 POSIX support, 931 quota files, 941, 962-963 recovery support. See NTFS recovery support redundancy support, 919-920 reparse points. See reparse points resident attributes, 948–951 rollback operations, 918-919 root directory records, 940 SCBs (stream control blocks), 936 sector relationship to clusters, 938 security descriptor attribute. See security descriptors security file, 940 security model of, 919 self-healing feature, 895, 989 shortcuts, shell, tracking support for, 929-930 shrinking engine, 932–933 spanned volumes, 662-663 sparse data compression, 952-954 sparse files, 927, 956 stop code for fatal errors, 1123 stream-based caching, 852 streams, 920-922 symbolic links, 924-926 tunneling file metadata, 947-948 TxF. See TxF (Transactional NTFS)

NTFS (NT File System), continued Unicode-based names, 922-923 uppercase file, 940-941 VCNs (virtual cluster numbers), 938-940, 950-951 viewing volume information with Fsutil.exe, 941 volume file, 940-941 volumes, 937 NTFS recovery support analysis passes, 981-982 atomic transaction basis of, 918-919 bad-cluster recoveries, 985-988 batching, 975 cache flushing operations, 975, 977 checkpoint records, 978-980 committed transactions, 978-979, 984 dirty page tables, 981-985 errors, file system, 984-985 file system corruption, recovery from, 986-988 guaranteed consistent states, 984 importance of, 895 journaling, 975 lazy writes, 975 LFS (log file service), 976-978 LFS calls for recovery, 981 limits without TxF, 974 log file resets, 980 log file size issues, 980 log record types, 978–980 mechanics of recoveries, 981-985 metadata logging by, 976-980 overhead from, 975 overview of, 974 recoverable file system design, 975 redo entries, 978-979 redo passes, 982-983 reliability strategies of, 975 rollbacks, 978-979 scenarios, table of, 988 self-healing feature, 989 transaction tables, 981-985 TxF for. See TxF (Transactional NTFS) types of transactions tracked, 979 undo entries, 978-979 undo passes, 983-984 update records, 978-981 write-through operations, 975 NtGlobalFlag variable, 200–202 Ntkrnlmp.exe, 1169 Ntkrnlpa.exe, 37, 770 Ntoskrnl.exe binaries linked to, 67 boot phase mechanics, 1088-1093

defined, 37, 1075, 1169 executive functions in, 58 executive of, 1160 HAL dependencies, 66-67 heap manager functions, 730 memory manager, 700 undocumented interfaces, viewing, 72–73 version, checking which is running, 41–42 NtReadFile function, 1143 NUMA (Non Uniform Memory Architecture) defined, 40 functions for application node choice, 791 ideal nodes selection, 791-792 ideal processor numbers with, 440 mechanics of, 791-792 memory manager support for, 791-792 node graph construction, 791 page pool dependence on, 721-722 thread synchronization mechanisms, 436-438

# 0

object attributes defined, 21, 1169 flags, table of, 140-142 ObjectAttributes parameter, 21 type-specific, 143–147 Object Browser, WMI, 325-326 object directories, 1169 object headers, 138-140, 144, 162 object IDs, NTFS application use of, 961 attribute for, 944 defined, 929-930 storage of, 941 object manager access checks, 459-461 attribute flags, table of, 140-142 boot initializations, 1090 C2 security compliance, 134 close object method, 148 default object type, 146-147 defined, 21, 60, 1169 delete object method, 148 executive. See executive objects filtering, 170 flags, table of, 140-142 generic services, 142-143 goals of, 134-135 granted access rights, 157 handles, object, 149-157. See also handles header fields, 138-140

headers, accessing, 142 methods, object, 147–149 names management, 162–166 namespaces, 133 naming scheme, 134 network I/O calls, 1036 object retention, 159–161 object security. *See* object security object-tracking debug flag, 143 okay to close object method, 149 open object method, 148 Openfiles /query command handle display, 133–134 parse object method, 148–149

parse object method, 148–149 purpose of, 133 pushlocks in, 193 resource accounting, 161–162 resource management role, 134 retention of objects goal, 135 section object management, 793 security descriptor management, 488

security object method, 149 security role of, 458 services, non-generic, 142 session namespaces, 167-169 session object isolation goal, 135 subheaders, 139-140 subheaders, accessing, 142 symbolic links, 167 synchronization, 146-147, 179 tools for viewing, 133 type creation issues, 147 type initializer fields, 146 type objects, 143-147 types with, 142 WinObj tool, 133 object methods close object method, 148 defined, 21, 147, 1169 delete object method, 148 extensibility, 147 object manager with, 147-149 okay to close object method, 149 open object method, 148 parse object method, 148-149 security object method, 149 type creation issues, 147 **Object Reference Tracing**, 156 object retention, 159-161 object security access checks for. See access checks access determination mechanics. 492-501 access masks, 496-497 ACLs, assignment to new objects, 490-491 ACLs, displaying for objects, 157-158

AuthZ API, 500–501 denial of service attacks, 164 desired access rights, 157 Ex versions of API vs. open API, 159 granted access rights, 157 integrity levels, 471-473 mandatory policies, 473 object manager role in, 458 overview of, 458-459 reuse protection, 452 security descriptors for. See security descriptors security reference monitor, 157 squatting attacks, 164 tokens, 473-480 UIPI for user processes, 493–494 object types advantages of, 142 defined, 21, 1169 type data structures, viewing, 145 type object header field, 139 Object Viewer, 794 object-oriented kernel code, 35 objects accessing without handles, 150 attributes. See object attributes bodies of, 142 control objects, 62, 1157 creator information subheader, 139-140 data structures, compared to, 21 default object type, 146–147 deferred deletion of, 160 defined, 21, 1169 deletion of, 160 executive, 135 filtering, 170 Flags type initializer field, 146 flags, table of, 140–142 GDI/User objects, 135 global object create privilege, 506 handle information subheader, 139 - 140handles for, 1169. See also handles headers. See object headers integrity levels of, 471-473 kernel, 61-62. See also kernel objects labels, modification privilege, 507 manager. See object manager mandatory labels, 471 methods. See object methods name information subheader, 139-140 names management, 162–166 ObjectAttributes parameter, 21 ObpCreateHandle function, 459 okay to close object method, 148-149

opening by name, 459 owner rights of, 495-497 permanent, 159 pointers to. See pointers, object quota charges, 162 quota information subheader. 139 - 140reference counts, 160 retention of, 159-161 reuse protection, 1169 security. See object security security descriptors of. See security descriptors signaled state effects by type, 180 structure overview, 138 subheaders, 139–140 tasks performed by, 21 temporary, 159–161 type data structures, viewing, 145 type objects, 143-147 types. See object types ObpCreateHandle function, 459 ObRegisterCallback API, 170 OCA (Online Crash Analysis), 1133-1134 OCI (open cryptographic interface), 1017 okay to close object method, 148-149 OLE (object linking and embedding), 929-930 one-time initialization. See run once initialization Online Crash Analysis (OCA), 1133-1134 open cryptographic interface (OCI), 1017 open object method, 148 **Open Systems Interconnection (OSI)** reference model, 1001-1003 OpenEvent for access checks, 159 Openfiles /query command handle display, 133-134 operating system model, 34-35 oplock protocol, 898-899 Orange Book, 451 **OSI Reference Model** correlation with Windows APIs, 1004-1005 defined, 1001-1002 layers in, 1002-1003 protocol stacks, 1003 OTS (over-the-shoulder) elevation, 528-533 output. See I/O system over-the-shoulder (OTS) elevation, 528-533 owner rights of objects, 495-497, 508, 510

#### Ρ

P2P IDs, 1040 packet filtering, IPSec for, 1050 PAE (Physical Address Extension) address translation example, 770-771 BCD options for, 1082–1083 defined, 37, 1170 DEP requirements, 714 device driver issues, 819-820 internal system file names, table of, 41 kernel differences when present, 41 mechanics of, 769-771 Ntkrnlpa.exe, 770 Ntoskrnl.exe, checking version of, 41-42 page directory pointer tables, 769-771 page tables for, 763 purpose of, 769 page directories address translation mechanics, 764-766 CPU register for, 764-765 defined, 764, 1169 indexes, 763 locating for the current process, 764 locating PDEs (page directory entries), 764 structure of, 765 viewing address of for running processes, 765 virtual addresses of, viewing, 765 widths for, 763 x64, 773 page directory pointer tables, PAE, 769-771 page faults clustered, 779-780 collided page faults, 779 defined, 774, 1169 demand paging triggered by, 823 demand zero faults, 775, 807-809 in-page I/O operations from, 778-779 invalid PTE basis of, 774 invalid PTE types, 775-776 page file access faults, 775 prototype PTEs, 776–777 PTE unknown faults, 776 reasons for, table of, 774-775 replacement policies, 827-828 signaling page table creation with, 787-788 transition faults, 775

page files. See also paging virtual memory to disks adding new, 782 clearing at shutdown, 781 commit limit, viewing, 783 committed memory, relation to, 710 criteria for sizing, 782-783 default sizes, table of, 781 defragmenting, 781 locking with AWE, 721 maximum sizes of, 781 performance counter meaning, 780-781 performance counters for, 782 potential page file usage, viewing, 783 Process Explorer data on, 784 purpose of, 780-781 quotas for, 756, 781, 1169 registry tracking of, 781 Session Manager reads during boots, 781 system running on virtual memory errors, 783 viewing system page files, 782 viewing usage with Task Manager, 783 page frame numbers. See PFNs (page frame numbers) page tables creation by memory manager, 762 defined, 1169 entries. See PTEs (page table entries) indexes for locating PTEs, 763, 766 kernel-mode-only marking of, 736 lazy evaluation for construction of. 787-788 locating PTEs in indexes, 764 locating with page directory indexes, 763 maximum number of, 765 mechanics of translations, 766-767 number required to cover address space, 766 page directories of. See page directories private address space maps, 765-766 structure of, 763 x64, 773 paged pools corruption of, 1140–1142 defined, 721, 1169-1170 limiting size of, 755 location of, 721 monitoring usage of, 724-728

notification events, 834 number of, 721-722 quotas for, 756 sizes of, 722-724 system paged pool, 737 system space addresses for, 752 Pagedefrag tool, 781 page-file-backed sections, 710, 1169 pageheap feature, 735 pages bad, notification of, 834 committing, 706-708 copy-on-write page protection, 718-719 creation for initial process address space, 355-356 defined, 705 disk writes of, 707. See also paging virtual memory to disks execution prevention. See DEP (data execution prevention) invalid, references to. See page faults large page advantages, 705–706 large page security issue, 706 locked memory page tracking, 801 locking in physical memory, 707-708 memory manager modified and mapped page writer, 906 memory protection options, 712-713 owner pages, CLFS, 915–916 page fault handler, 906–907 page-related structure allocation, 753 pool corruption of, 1140-1142 prefetched, 779-780 priority numbers, 809-812 private, 706-707 reserving, 706-708 shared, 776–777 sizes of, 705-706 states, table of, 804 synchronization objects in bug, 802 tables of. See page tables paging. See paging virtual memory to disks paging files. See page files paging virtual memory to disks !vm command, 703, 1145 address translation, 705-706 Bootmgr enabling of, 1077 cache management for, 701 defined, 14, 1170 dereference segment threads, 701 files on disk. See page files

free page requests, 700 freeing virtual memory pages, 707 in-page I/O operations, 778-779 Kernel Memory counters, 702 mapped page writer, 700 memory manager role in, 699–700 modified page writer, 700 purpose of, 14 System Page File counter, 702 writing pages to, 707 zero page threads, 701 parse object method, 148-149 partition manager multipartition volume management, 661–667 PnP coordination, 655 responsibilities of, 651-652 SAN policy, 670-671 partition tables, 1170 partitions, disk active partitions, 653-654 boot sectors of, 653-654, 1073-1077 defined, 645, 1170 dynamic partitioning, 932-933 EFI (Extensible Firmware Interface), 654 EFI System partitions, 1087 extended, 653-654 GPT partitioning, 654 hard versus soft, 660 hidden, 652 IDs of, 652 LDM partitioning. See LDM (Logical Disk Manager) partitioning manager for. See partition manager MBR partitioning, 653-654 mirror sets. 1167 partition tables, 653 primary partitions, 653 spanned volumes, 662-663 stored key conversion to volume drive letters, 1095 striped volumes, 663-664 volume equivalence for basic disks, 655 volume possession mechanics, 652 Windows installations, partitioning during, 660 partitions, hypervisor child partitions, 230, 232-234 overview of, 230 root partitions, 230-232 passwords credential providers, 79 user logon request mechanics, 516-517

patches, 242-246 PatchGuard, 244-246 pause assembly instructions, spinlocks with, 174 PCA (Program Compatibility Assistant), 333 PCR (processor control region) defined, 1171 IRQL values saved to, 95 viewing contents of, 95 PCRs (platform configuration registers), 681-683 PDEs (page directory entries) defined, 1169 locating, 764 PAE address translation example, 770-771 PAE width for, 769-771 PFNs in, 764 structure of, 765 PDOs (physical device objects), 628, 1160-1161, 1170 PEB (process environment block) address space for, 335 CreateProcess setup of, 357–358 dumping, 342 initial value fields, table of, 357-358 purpose of, 340-341 structure of, 341 Windows replacements for initial value fields, table of, 358 Peer Name Resolution Protocol (PNRP), 1039-1041 Peer-to-Peer Infrastructure APIs defined, 1170 mechanics of, 1031 per processor flags, 175–176 performance counters. See performance counters diagnostics, 332 I/O caching. See cache manager quantums, controlling, 408-410 performance counters cache mapping and pinning, 871 cache MDL activity, 872 cache read activity fields, 869-870 Data Maps/sec, 884 fast I/O, 874-875 flush operation fields, 883 HKEY\_PERFORMANCE\_DATA (HKPD), 259 Kernel Memory counters, 702 lazy write counters, 877, 884 Memory: Free System Page Table Entries, 744 Memory: Write Copies/sec counter, 719

memory-related, table of, 702-703 mode-related, 17-19 page file, table of, 782 Performance Data Helper (PDH) functions, 259 Physical Memory counters, 702 pool size counters, 724 Process: Page File Bytes counter, 780-781 process related, table of, 343-344 Read Aheads/sec, 875-876 System Page File counter, 702 thread related, table of, 379-380 working set size counters, 830 Performance Monitor counter descriptions, viewing, 25 CPU starvation boosts, watching, 428-430 disk monitoring with, 665-666 mode related counters, 17-19 priority boosts, viewing, 423-425 starting as Reliability and Performance Monitor, 25 system threads, finding running, 76 thread execution states, viewing, 402-404 working set size counters, 830 performance options, applying to, 355 permanent objects, 159 permissions. See access control PFNs (page frame numbers) Imemusage command, 807 Active state, 804 Bad state, 804 collided page faults processing, 779 Color field, 815 database structure of, 804 defined, 1169 field in PTEs, 766 fields of, variance of, 814-817 flags, 815-816 Free state, 804 I/Os in progress, 816 kernel stack field, 816 list link field, 816 lists of pages by state, 805 Modified no-write state, 804 Modified state, 804 Original PTE contents field, 815 page list mechanics, 807-809 page location step, 764 page priority handling, 809-812, 815 page states, table of, 804 PDEs, inside of, 764 PFN of PTE field, 815

physical memory limits, as reason for limiting, 818-819 PTE address field, 814 PTE changes from, 809 purpose of, 803 reference count field, 814 Rom state, 804 share count field, 816 Standby state, 804, 809-812 synchronized access to database of, 701 system space addresses for, 752 Transition state, 804 Valid state, 804 viewing the database, 806-807 viewing the entries in, 817 working set index field, 816 zero page threads, 808 zero pages, 804, 807-808 PGM (Pragmatic General Multicast) Winsock Helper library, 1011 physical device objects. See PDOs (physical device objects) physical disks. See disks physical layer, OSI, 1003 physical memory !filecache debugger command, 857 lvm command, 703 32-bit client limits to useful, 820-821 amounts supported, 818-822 availability, viewing with Task Manager, 821 AWE functions, 719-721 cache size in, 858-859 committed virtual pages for, 706-708 copy-on-write page protection, 718-719 DMA caching, 872 free, notification events, 834 freed memory checks, 802-803 granularity of allocations, 708 layout, viewing, 821 limitations, 818-819 locking pages in, 707-708 low, trimming to increase. See working set manager mapping virtual memory system to. See address translation Memory bar histogram, 702 nonpaged pools, 721 optimization software, 846-847 paging defined, 1170 PFN databases of. See PFNs (page frame numbers) Physical Memory counters, 702 priority numbers, 809-812 replacement policies, 827-828

physical memory, continued reserved, viewing, 821-822 shared memory sections, 709-711 SuperFetch. See SuperFetch service system variables describing, 818 system working sets in, 856-857 versions of Windows, amount supported by, 44-45 virtual address space in. See working sets working sets of. See working sets PICs (Programmable Interrupt Controllers), 89-91 PIDs (product IDs), 1158 PipeList tool, 1025–1026 placement policies, 827-828 Plug and Play drivers. See Plug and Play drivers manager. See Plug and Play manager PnP-X (Plug and Play Extensions), 1032-1033 UPnP (Universal Plug and Play), 1032-1033 Plug and Play drivers boot initialization, 1090 defined, 542 device objects, 550-551 load order, 631-632 loading responsibility, 619 manager, support for, 621-622 signing policies, 634-636 UMDF reflectors for, 617 Plug and Play manager capabilities provided by, 619-620 commands to drivers, 621-622 compatible IDs, 634 defined, 538, 1170 device identifiers, 630 device trees, 625-628 devnodes of trees. See devnodes digital signing policy, 247 DIIDs (device instance IDs), 630 docking station removal privilege, 508 driver loading responsibility, 619 driver signing policies, 634-636 driver support for, 621-622 enumeration of devices, 624-628 filter driver support for, 621 hardware IDs, 634 Hardware Installation Wizard calls, 632 inf files, 632-634 installation of drivers, 632-636 instance IDs, 630 interrupt chaining, 105 levels of support for non-PnP devices, 620-621

load order of drivers, 626-627 Mount Manager registration with, 668 network device support, 620 notifications, 621 protected driver lists, 636 purpose of, 619 query-remove commands, 621 query-stop commands, 622 remove commands, 621 resource arbitration, 619, 621 Root virtual bus driver, 624-625 start device commands, 621 Start values, 623-624 state transitions, 622 stop commands, 622 surprise-remove commands, 622 volume manager, coordination with, 655 Windows executive, as component of, 59 PMIE (Protected Mode Internet Explorer), 466-470 PnP. See Plug and Play PnP (Plug and Play) manager. See Plug and Play manager PnP-X (Plug and Play Extensions), 1032-1033 PNRP (Peer Name Resolution Protocol), 1039-1041 pointers, object Pointer count object header field, 139 pointer encoding, 717-718 retention, role in, 160 policies log management, 918 Isass database, 454 Software Restriction Policies. 533-535 pools, memory !poolused command, 726 !vm command, 1145 allocation routines for, 721 corruption of, 1140–1142 defined, 4 device drivers, viewing usage by, 725-726 Driver Verifier special pool option, 1141-1142 Driver Verifier tracking of, 726 executive allocation routines for, 60 Gflags, enabling special, 1141 hives usage of, viewing with !reg dumppool, 273 Kernel Memory counters, 702 leaks, detecting, 727-728 location of, 721 look-aside lists, 728-729

monitoring usage of, 724-728 nonpaged pools, 721 NUMA node dependence, 721-722 number of, 721–722 paged pools, 721 pool tags, 157, 725-726 Pool Tracking for drivers, 801 Poolmon tool, 724-726 sizes of, 722-724 Special Pool verification, 799-801 pools, thread. See worker factories port drivers C-LOOK algorithm, 647 defined, 1170 LANMan Redirector, 897 MPIO-aware, 649 place in disk driver architecture, 647 Scsiport.sys, 647 undocumented interfaces of, 543 Windows-supplied, 647 port objects, 1170 portability, 38-39, 68 POSIX configuring, 57 DLL for, 52 enhanced version availability, 50-51 exception dispatching, 117 name space support for, 945 NTFS support for, 931 SUA. See SUA (Subsystem for Unix-based Applications) subsystem functions, 56-57 support images for process creation, 352 user-mode processes for, 36 Windows subsystem, calls to, 53 power manager !popolicy command, 642 ACPI compliance, 636–638 commands, sending of, 639-640 control of device power by drivers and applications, 643-644 defined, 1170 device power states, 638 driver power operation, 639-643 hardware latency characteristic of states, 636 option configuration, 641-642 PnP manager queries to devices, 639 policies, displaying, 642 power consumption characteristic of states, 636 query commands, 640 sleeping states of, 637-638 software resumption characteristic of states, 636

stop codes for crashes, 1121 system power capabilities, viewing, 641 system state definitions, table of, 637 system to device state mappings, 639-640 time out values, 643 transition decisions, 638-639 viewing device status, 640 Windows executive, as component of, 59 PPP support, 1057 PPs (Protection Profiles), 453 PRCB (processor control block) IRQL values saved to, 95 multiprocessor thread scheduling. 434-435 queued spinlock pointers in, 175 readv queues, 404 preemptive multitasking, 413-414 prefetching. See logical prefetching prefixes, function name, table of, 72-73 presentation layer, OSI, 1002 Previous Versions, 693-695, 698 primary partitions, 653 principal names, RPC, 1017 printer drivers 64-bit, from 32-bit processes, 215 defined, 1170-1171 port drivers with, 542 priority classes job processes, setting for, 447 organization of threads by, 393 specifying, 350-351, 396 viewing, 397 priority levels, thread balance set manager use of, 427-430 booster function, 395 boosts during executive resource waits, 422-423 boosts to, list of cases for, 419 CPU starvation, boosts for, 427-430 determination of, 393-395 foreground process boosts after waits, 423-425 functions for getting/setting, 395 GUI thread wake-up boosts, 425-427 I/O completion boosts to, 420-423 MMCSS boosts, 430-434 multimedia playback boost, 420 preemption scheduling scenario, 414 privilege for increasing, 506

guantum end scenario, 415-417 ready queues for, 404 real-time priorities, 399 tools for viewing, 396-398 voluntary switch scenario, 413 waits for events and semaphores. boosts after, 421-422 private address space page tables, 765-766 private cache maps, 1171 private committed pages, 706-707 private memory allocations, 712, 758 private namespaces, 164-167 private pages, 706-707 privilege levels of CPUs, 16 privileged access control, 22 privileges, account APIs for checking, 503 assignment tools, 501 component enforcement of, 503 defined, 501 displaying, 501 enabling of, 503-504 security auditing, 511 super privileges, 509-510 table of, 505-508 procedure calls. See local procedure calls process and thread manager. See process manager process blocks. See EPROCESS blocks Process Explorer access rights, displaying for objects, 158 ASLR support status of processes, 761 color coding of processes, 11 CPU utilization, viewing, 9 DEP settings, viewing, 716–717 device drivers, listing, 546 **Difference Highlight Duration** option, 11 DPCs, display of time used by, 75 DPCs, monitoring, 110-111 evading single-instancing, 166 full paths for images, 11 handles, viewing open, 150-151 hive handles, viewing, 268 I/O priorities, 602–603 information available from, 8-9 integrity levels, viewing, 465-466 interrupts, 75 job objects, viewing, 447-449 layout of, 10 mapped files, viewing, 711 mapping system threads, 77

page file data, 784 page priority, viewing, 810 priority, viewing, 397 privileges, viewing, 503-504 processes requesting memory resource notification, 835 section objects, viewing, 794 security descriptors, viewing, 488 service processes, 82, 315 session namespaces, 168-169 SIDs, viewing, 463-464 System Idle Process, 418 thread start addresses, viewing, 117-119 threads, viewing, 381-386 tree view, 11 viewing process details with, 10 - 11worker factories, viewing, 388-390 process IDs, 5, 1171 process manager boot initializations, 1090, 1093 CPU rate limit enforcement, 445 defined, 1171 quotas for address spaces, 756 thread creation, 380-381 Windows executive, as component of, 59 **Process Monitor** access-denied errors, 909 application settings, locating, 263 basic vs. advanced modes, 908 BUFFER OVERFLOW trace results, 264-265 cache file system activity, viewing, 878-883 device driver mechanics, 262 file system filter drivers, as example of, 907-908 file system traces, 909–910 friendly names for I/O, 908 I/O priorities, viewing, 601-602 idle system polling behavior, 909 integrity levels, PMIE, 466-470 logon traces, 265-266 prefetcher activity, viewing, 826 privileges required for, 908 registry monitoring overview, 262 registry troubleshooting techniques, 264-265 registry, viewing idle system activity, 262 repetitive polling of registry, viewing, 262 traces with, 264-265 troubleshooting file systems, 908-910 unprivileged user sessions, tracing, 265

Process Monitor, continued viewing process startup process, 366-370 viewing system processes tree, 74 Process object type, 136 Process: Page File Bytes counter, 780-781 process page file quotas, 707 process VADs, 788-789 process working sets, 822, 1171 process/stack swapper, 700 processes access tokens of, 5, 13 address space limitations on, 14 - 15ASLR support status of, 761 components of, 5 CPU utilization, viewing, 9 creating. See CreateProcess functions data structures of, 335-342 debug ports of, 216 defined, 1171 elevation of, 528-533 EPROCESS blocks, 335-342, 345 executable programs of, 5 Explorer. See Process Explorer functions related to, table of, 344-345 handles for objects. See handles handles of, 5, 13. See also handles idle, swapping out of memory, 832 IDs of. See process IDs image loader initialization of, 222 integrity levels of, 465-466 jobs, relationship to, 13, 445 kernel global variables for, table of, 342-343 KPROCESS blocks, 338–340 object basis of, 21 page directories of, 764–766 page file quotas, 707 page priority, 809-810 parent process IDs, viewing, 5-6 PEB (process environment block), 335-342 performance counters for, table of, 343-344 priority of, 394-395 private address spaces of, 712, 736 Process Explorer for viewing, 8-9 programs, distinguished from, 5 protected processes, 346-348, 384-386 quantum reset values, 407 security structure for, 512 server processes, 1174

shared memory sections, 12, 709-711 signaled states for synchronization, 179-180 start-of-thread function, 117–118 system. See system processes system addresses for, 752 Task Manager, viewing information with, 6-8 thread scheduling indifference to, 392-393 threads as components of, 5 threads of. See threads unkillable I/O, debugging, 590-592 virtual address descriptors, 13 virtual address spaces of, 5, 12 virtual size limits, 699 Processor: % Privileged Time counter, 17–19 Processor: % User Time counter, 17 - 19processor affinity, 1171 processor masks, active. See active processor masks processors. See CPUs profile system performance privilege, 508 Program Compatibility Assistant (PCA), 333 programs application programs. See applications defined, 1171 processes, distinguished from, 5 protected driver lists, 636 protected mode, 1077, 1171 protected processes access masks for, table of, 347 defined, 1171 mechanics of, 346-348 purpose of, 346 threads of, viewing, 384-386 protecting memory, 711–713 Protection Profiles (PPs), 453 protocol device classes, 616 protocol drivers defined, 68, 1171 NDIS for device independence. See NDIS (Network Driver Interface Specification) purpose of, 1044 TDI. See TDI (Transport Driver Interface) transports protocol stacks, 1003. See also stacks, network prototype PTEs, 776-777, 794, 1171 providers ETW, 207 network provider interfaces, 1035

ordering of, 1035 WNET, 1034–1035 PsCreateSystemThread function, 76 Psexec tool Blue Screen tool, running, 1152 launching programs at Low integrity level, 480 PsExec, viewing security descriptors with, 456 PsGetSid, 463 Pshed.dll, 67 PspAllocateProcess, 354-359 PspAllocateThread, 359-360 PspCreateThread, 359-360, 381 PspCreateThreadNotifyRoutine variable, 379 PspInsertProcess, 359 PspInsertThread, 359-360 PspUserThreadStartup, 363–364 Psxss startup, 1096 PTEs (page table entries) Accessed bits, 767 byte index fields, 768 byte indexes, 763-764 defined, 762, 1169 Dirty bits, 767, 775 fields of, 766 flags in, 766 invalid. See page faults invalid types of, 775–776 limitations of, 744 locating in page table indexes, 764, 766 locating with page table indexes, 763 mechanics of translations, 766-767 PAE address translation example, 770-771 PAE width for, 769-771 page location step, 764 performance counter for, 744 PFN field, 766 PFNs, pointers from, 809 prefetched pages in, 779 prototype PTEs, 776–777 status and protection bits, table of, 767 structure of, 763 system, 737, 1176 system space, 744-745 system space addresses for, 752 tracking and viewing, 745 transition, 1178 translation look-aside buffers, 767-769 widths, 763 Write bits, 767 pushlocks, 178, 192-193

# Q

QoS (Quality of Service), 1043, 1062-1064, 1171 Quality Windows Audio/Video Experience (qWAVE), 1063-1064 quantums, thread accounting for, 407-408 boosting, 410 clock intervals for, 406-408 controlling, 408-410 defined, 392, 1171 end processing, triggering of, 407 initial value set by CreateProcess, 356 job scheduling class, 446 jobs, values for, 409 partial quantum decay, 407 process reset values, 407 Programs vs. Background Services settings, 409-410 quantum end scenario, 415-417 quantum targets, 406-407 registry values for, 410-412 reset values, 407 Short vs. Long settings, 410-412 targets, 1171 units, 1171 Variable vs. Fixed settings, 410-412 windows in foreground, effect of, 410 query name object method, 148 queued spinlocks, 175-176, 1172 queues defined, 1172 dispatcher ready threads, 404 I/O completion ports based on, 595-597 WDFQUEUE for KMDF, 613-614 work items, 1181 quotas charges, 162, 1172 management system, 444-445 NTFS tracking of, 962-963 per user for disk space, 928 system address space, 756 gWAVE (Quality Windows Audio/ Video Experience), 1063–1064

# R

race conditions, use after free bugs, 1140 RAID level 0, 663–664 RAID level 1, 664–666 RAID level 5, 666–667, 1172 RAM. *See* physical memory RAM optimization software, 846–847

ramdisks, BCD options for, 1083 Raw FSD, 896 read I/O operations. See I/O processing read-ahead, intelligent. See intelligent read-ahead read-committed isolation, 966 **ReadFile function** file system driver operations after calling, 902-906 mailslots with, 1024-1025 named pipes with, 1024-1025 synchronous I/O, 563 ReadFileEx, 113, 577 ReadProcessMemory function, 706-707 ready queues, dispatcher, 404, 435 ready summary bit masks, 1172 Ready thread execution state, 400 ReadyBoost, 844-845, 1099 ReadyBoot, 1099 ReadyDrive, 845-846 real mode, 1077, 1172 real-time priorities, 399 real-time processing, 104-106, 399 receive scaling, 1054 Receive Window Auto Tuning, 1044 recovery cache manager recoverable file system support, 853-854 CLFS support for. See CLFS (Common Log File System) FAT file systems, 985–988 NTFS bad-cluster recoveries, 985-988 NTFS design goal for, 918–919 NTFS support for. See NTFS recovery support recoverability defined, 1172 TxF implementation of, 973–974 recursive faults, 1151 redirectors, 897-899, 1033-1038, 1065 redundancy, NTFS support for, 919-920 reference counts, 160, 1172 referencing objects, access checks for, 460 Reg.exe, 249-250 Regedit, 249-250, 267, 1112-1114 Regini.exe, 249-250 registries altitude, 280 application settings, locating, 263 application startups reading of, 250 ASCII vs. Unicode storage, 281 bins, 269-272 boot loader reading of, 250 cell indexes, 271

cells. See cells, registry configuration management subsystem. See configuration manager drive letter storage in, 667-668 editing, overview of tools for, 249-250 enumeration of devices in, 628, 630 filtering, 280 hives of. See hives, registry HKEY\_CLASSES\_ROOT, 255 HKEY\_CURRENT\_CONFIGURATION (HKCC), 259 HKEY\_CURRENT\_USER, 253 HKEY\_LOCAL\_MACHINE (HKLM), 255-259 HKEY\_PERFORMANCE\_DATA (HKPD), 259 HKEY USERS, 253-254 initialization during boots, 1094-1095 kernel reading of, 250 kev control blocks, 276-278, 281 key object type, 137, 276 keys. See keys, registry KTM support for updates to, 240 logon process reading of, 250 memory mapping of, 272-276 memory usage, viewing, 274 modification scenarios, common, 250 monitoring overview, 262 namespaces of, 276 object namespace form of key names, 276 operation flow control, 277-278 overview of, 23 paged pool usage, viewing with !reg dumppool, 273 performance optimizations of, 280-281 polling vs. notification of changes in, 250 quantums, settings for, 410-412 readings of, principal times for, 250 REG\_ value types, table of, 251-252 REG\_LINK type, 251–252 Regedit.exe. See Regedit RegNotifyChangeKey function, 262 repetitive polling, viewing, 262 resource manager (RM), 261–262 root keys. See root keys, registry security descriptors, 280-281 security-descriptor cell type, 270 Services subkey values, table of, 282-287

registries, continued session manager configuration information, 78 structure of, 252 subkeys, 251. See also keys, reaistry System.sav, 279 transaction operations on. See TxR (Transactional Registry) troubleshooting techniques, Process Monitor, 264-265 value types, 251–252 virtualization of, 526-528 Wow64 structure for, 213-214 Registry Editor, 256-257 **Reliability and Performance** Monitor. See Performance Monitor remote access, 1066 remote connections. Terminal Services for, 19-20 remote FSDs (file system drivers), 897-899 Remote NDIS, 1060-1062 Remote Registry Service, 291 reparse data, 1172 reparse points defined, 1172 junctions, 926 mount points with, 669 NTFS reparse point attribute, 944, 965 NTFS reparse point files, 941 symbolic links, 925-926 reparse tags, 1172 replacement policies, 827-828 replay protection, IPSec for, 1050 request packets. See IRPs (I/O request packets) reserving pages, 706–708 resident attribute, 1172 resource accounting, 161–162 resource arbitration, Plug and Play manager, 619, 621, 1172 Resource Manager (RM) group for, 462 objects, KTM, 241 TxF use of, 969-971 Resource Monitor, 25-26 resources exhaustion prevention, 332 file objects, 555-562 low, simulation by Driver Verifier, 802 mutual exclusion rule, 170-171 TxF resource managers, 969–971 restart LSNs, 914, 973-974 restore files and directories privilege, 510 restricted tokens, 483, 1172-1173

resuming after hibernation, 1078 rings, 1173 RM. See Resource Manager (RM) Rom page state, 804 root keys, registry defined, 251 hive root keys, relation to, 266 HKEY\_CLASSES\_ROOT, 255 HKEY\_CURRENT\_CONFIGURATION (HKCC), 259 HKEY\_CURRENT\_USER, 253 HKEY\_LOCAL\_MACHINE (HKLM), 255-259 HKEY\_PERFORMANCE\_DATA (HKPD), 259 HKEY USERS, 253–254 tables of, 252 root partitions, hypervisor, 230-232 Root virtual bus driver, 624-625 rotate VADs, 790 routines, kernel support. See kernel support functions Routing and Remote Access service, 1066 RPC (remote procedure call) advantages for programmers, 1014-1015 ALPC support for, 202-204 asynchronous version of, 1015-1016 availability of networking provided by, 1016 defined, 1014 IDL (Interface Definition Language), 1016 impersonation for, 481, 1017 implementation, 1017-1018 kernel-mode support for, 1018 local execution, appearance of, 1014 local RPC, 1017-1018 marshalling for remote execution, 1015 MIDL compiler for, 1016 named pipes with, 1017-1018 notification mechanism of, 1015-1016 operation mechanics, 1014–1016 principal names, 1017 procedural model of, 1014 purpose of, 1014 run-time DLL for, 1017-1018 security issues, 1017 server name publishing, 1016 stub procedures libraries, 1015 subsystem, 1018 transport provider interface of, 1016 unmarshalling procedures, 1015 Winsock with, 1017-1018

Rtl functions Ntdll as container of, 58 RtlUserThreadStart, 364 Run As Administrator command, 531 run as functionality, 528–533 run once initialization, 197–198 run time library. *See* Rtl functions Running thread execution state, 400

### S

SACLs (system access control lists) ACE types in, 488 assignment to new objects, 491 defined, 1176 security descriptors, in, 485-487 system audit ACEs, 1176 safe mode boot logging in, 1104-1105 defined, 1173 Directory Services Restore mode, 1102 driver loading in, 1102-1103 F8 command for, 1101 options of, 1101–1102 purpose of, 1101 services loaded in, 1104 user program awareness of, 1104 Userinit in, 1104 safe structured exception handling, 717-718 SAM (Security Accounts Manager) service APIs, 1067 database for, 1173 defined, 454, 1173 viewing descriptors for, 456 SANs (storage area networks) iSCSI drivers, 648 policy for volumes, 670–671 SAS (secure attention sequence) beginning user logon, 516-517 B-level security provided by, 453 defined, 1173 logon process role of, 79 mechanics of, 516 notifications to Winlogon, 515 scalability architectural support for, 43 dispatcher databases for, 404 worker factory, 387 scatter/gather I/O, 566, 1173 ScAutoStartServices, 303–304 SCBs (stream control blocks), 936 ScGenerateServiceDB, 300–301 SChannel (Secure Channel), 1017 scheduled file I/O, 603-604 scheduling threads. See thread scheduling

SCM (service control manager) application registration by, 282-283 auto started services, 303-307 auto starts completed event, 307 binding dependencies, specifying for, 1064-1065 boot steps for, 1097 command processing for applications, 287-288 database generation, 300-301 delayed auto starts, 306-307 dependencies, 304 device driver loading, 302, 306 failed service starts, 306 failures of services, 310-311 groups, organization of, 300-301 ImagePath values, 305 last known good boots, 308-309 logaing on services, 305 looping through services stage, 306 LSASS calls, 301-302 network drive notifications, 303 preshutdown notifications, 312-313 privilege creation by, 291-292 recovery options, 310-311 RPC pipes of, 302 SCP dialog function, 300 SCP interaction with, 317 service processes, launching, 306 service startup process, 287, 303-307 service tags, 316 services database, 301 shared services processes, 313-316 shutdown mechanism, 311-313 shutdown preparations, 302 startup errors, 307-308 startup of, 300-302 SvcCtrlMain, 300-301 synchronization event of, 300 system architecture role, 80-82 time out value, 311 SCPs (service control programs) defined, 317 policy layering, 317 SCM dialog function for, 300 Services MMC snap-in as example, 317 screen crashes during boots, 1112-1114 SCSI, 647-648 SDK. See Windows Software Development Kit (SDK) Search service change journals, 956 secondary resource manager, TxR, 969-971

section objects access rights, 710 ACLs for, 713 Based attribute, 793 committed virtual pages, 706-708 control areas, 794, 796-798 copy-on-write page protection, 718-719 creation of, 351-352, 710 data structures for mapped sections, 794 defined, 1173 execution prevention. See DEP (data execution prevention) executive use of, 792 mapped file I/O, 565-566, 792 mapped files, 710-711, 792 Maximum size attribute, 793 object manager allocation control of, 793 page file backed sections, 1169 Page protection attribute, 793 Paging file/Mapped file attribute, 793 pointer structure, 794 pointers, 1173 prototype PTEs, 776-777, 794 Section object type, 136 segment structures, 794 sharing memory with, 709-711 structure of, 793 subsection structures, 794 subsections, 1175 viewing, 794 viewing mapped files, 711 views of partial sections, 710, 1179 sectors bad-cluster recoveries, 985-988 boot sectors, use of, 896 clusters, relationship to, 937-938 defined, 645, 889, 1173 secure attention sequence (SAS), 79, 453 Secure Channel (SChannel), 1017 secure logon facilities, 1173 Secure Sockets Layer. See SSL (Secure Sockets Layer) security access. See access control auditing. See auditing, security authentication for. See authentication AuthZ API, 500-501 B-level security, 453 C2 security ratings, 451–452 Common Criteria, 453 components, system, 454-457 contexts. See security contexts descriptors. See security descriptors

directory services. See Active Directory heap management, 733-734 HKLM\SECURITY subkey, 258 impersonating threads. See impersonation integrity mechanism. See integrity levels IPSec (Internet Protocol Security), 1050-1052, 1054 KSecDD, 455 locking paging files, 721 Lsass. See Lsass (Local Security Authority subsystem) LSASS. See LSASS (local security authentication server process) object access checks. See access checks object method, 148-149 object protection. See object security object reuse protection, 452 overview of, 22-23 protected process issues. See protected processes rating standards for, 451-453 reference monitor. See SRM (security reference monitor) routine, default object method for, 147 RPC issues, 1017 security-descriptor cell type, 270 STs (Security Targets), 453 **Trusted Computer System** Evaluation Criteria, 451–453 trusted facility management, 453 trusted path functionality, 453 Windows subsystem, 22-23 security contexts access tokens of processes, 5 defined, 473 threads, of, 12 threads, when differing from their processes. See impersonation tokens for identifying. See tokens security descriptors access determination with, 492-501 ACEs with, 485-488 attributes, list of, 485 DACL assignments to objects, 490-491 defined, 484-485, 1174 flags, table of, 485-486 NTFS attribute for, 943, 963-965 NTFS security file database of, 940 NTFS use of, 919 null DACL access rights, 487 object header fields, 139, 489 object manager with, 488

security descriptors, continued privilege for accessing, 507 viewing, 488-490 security quality of service (SQOS) levels, 482 security reference monitor. See SRM (security reference monitor) segment structure prototype PTEs, 776-777 self-healing file systems, 989 semaphores critical sections, inside, 194-195 defined, 1174 priority level boosts after waits for, 421-422 Semaphore object type, 137 Server service, 897 server versions of Windows architecture compared to client versions, 43-47 list of, 43-44 optimization compared to clients, 46 physical memory limits for, 818-819 servers communications ports, ALPC, 205 connection ports, ALPC, 205 name publishing, 1016 remote file system drivers for, 897-899 Server Message Block (SMB) protocol, 898, 1025 server processes, defined, 1174 Web. See Web servers service applications accounts for, 288 alternative accounts, configuring, 291 auto starting of, 303-307 control handlers for, 287 CreateService function, 282-283 defined, 282 dependencies, 304 error control registry values, 284 installation and registration of, 282-283 isolation issues, 294-300 least privilege, running with, 291-294 local service account with, 291 local system account with, 288-290 multiple services per process, 286-287 network service account with, 290-291 registry key creation, 282-283 SCM command processing, 287-288

SCMs, relation to, 282 SCPs, control by, 282 security contexts for, 288 security descriptors, 286 Session 0 Isolation, 297–300 settings, table of, 283-287 SID registry values, 286 SIDs for, 295-300 Start registry values, 284 StartService function, 282 StartServiceCtrlDispatcher, 287 startup process, 303-307 status messages of, 287 Type registry values, 284, 286-287 user accounts, running under, 297 user interaction, configuring for, 298-299 Windows Services MMC snap-in, 291 service control manager. See SCM (service control manager) service descriptor tables, 130-133 service packs, pending file moves for, 1096 service processes, 36 services applications. See service applications components implemented as, 81 components of, 282 CurrentControlSet subkey, 308-309 defined, 4, 281, 1180 dialog box display prohibition, 297 failures and recoveries, 310-311 generic object manager, 142-143 groupings, table of, 314 ImagePath values, 305 Interactive Services Detection, 299-300 isolation issues, 294-300 listing, 81-82 mapping, 81 names of, 81 native system. See native system services privileges, viewing, 293-294 Process Explorer, viewing in, 82 recoveries, 310-311 Sc.exe tool, 293-294 SCM. See SCM (service control manager) SCPs. See SCPs (service control programs) server processes, 1174 service control manager (SCM), 80-82 Service Host (SvcHost), 313 Services registry key, 308-309

Services.exe, 81 shared processes, 313-316 shutdown mechanics, 1115-1118 shutdown mechanism, 311-313 SIDs for, 295-300 startup errors, 307-308 startup process, 303-307 types of, 4 user mode processes, 36 viewing services running inside processes, 315-316 Services MMC snap-in, 291, 310-311 Services.exe. See SCM (service control manager) Session 0 Isolation, 297-300 session layer, OSI, 1002 Session Manager. See Smss.exe (Session Manager) session namespaces, 167-169 session spaces defined, 736, 1174 global space addresses, 752 memory utilization, viewing, 743 system addresses for, 752 x86 layout of, 740-743 session working sets, 823 sessions defined, 1174 multiple, 19-20 number of, 20 process membership in, displaying, 742 version differences for, 20 viewing MM\_SESSION\_SPACE, 742 Setup, Windows BCD preparation, 1077 boot sector creation by, 1076-1077 boot sector format dependence, 1077 EFI firmware setup, 1086 system partition formatting, 1076-1077 Sfc.exe (System File Checker), 1111-1112 shadow copies. See VSS (Volume Shadow Copy Service) shared assemblies, 364-365 shared cache maps, 862-867, 1174 shared memory sections. See also section objects defined, 709, 1174 prototype PTEs, 776–777 thread vs. process addressable space, 12 shatter attacks, 494 shims, WFP, 1047 shortcuts, shell, 929-930 shrinking engine, 1174

shrinking partitions, 932-933 shutdowns mechanics of, 1115-1118 privileges to, 507-508 services shutdown mechanism, 311-313 system-shutdown notification routines, device driver, 550 side-by-side assemblies. See SxS (Side-by-Side Assembly)/Fusion SideShow, UMDF with, 616 SIDs (Security IDs) access checks, for, 461-462 assignment of, 461–462 built-in, 462 defined, 461, 1174 enabled vs. disabled, 496 format of, 461 group, in tokens, 475-476 integrity levels with, 464-465 Owner Rights SID, 495-496 relative identifiers (RIDs), 461 restricted tokens, in, 483 security descriptors, in, 485-487 services, for, 295-300 user logons, generation for, 516-517 user, file tagging with, 928 viewing, 463-464 well-known Winlogon session SIDs, 462 Sigcheck utility, 533 signaled state, 179-180, 1174 signed drivers, 634-636 simple volumes, 645, 1174 single sign-ons, 515, 1175 single-instancing with named objects, 166 singly linked lists, 176–177, 749–751 slim reader writer locks. See SRW (slim reader writer) locks SIPolicy tool, 46-47 small memory dumps, 1127-1128, 1175 smartcard credential providers, 79 SMB (Server Message Block) protocol CIFS version of, 898 named pipe and mailslot reliance on, 1025 WNet provider for, 1034-1035 SMP (symmetric multiprocessing) ASMP compared to, 39 defined, 39, 1176 identical processor check during boot, 1093 mutual exclusion rule, 171 scalability support, 43 threading synchronization. See multiprocessor thread scheduling

Smss.exe (Session Manager) concurrency level, setting, 1094 configuration manager call during boot, 1094 crashes on Csrss and Winlogon termination, 79 critical process setting, 1094 Csrss, starting, 1095-1096 defined, 1075 known DLLs, opening, 1095 MS-DOS device symbolic link creation, 1094 page files, reads during boots, 781 processes launched by, 78 protected prefix creation by, 1094 purpose of, 78-79 registry information for, 78 Smpinit duties, 1094 special characteristics of, 1094 start of process during boots, 1093-1096 subsystems, initializing lists to run during boots, 1095 Terminal Services sessions, 79 user session creation, 78–79 Wininit/Winlogon launches, 1096 snapshots. See VSS (Volume Shadow Copy Service) sockets. See Winsock soft links. See symbolic links software DEP (data execution prevention), 717-718 Software Development Kit. See Windows Software Development Kit (SDK) software interrupts. See interrupt dispatching Software Restriction Policies, 533-535 spanned volumes, 662-663, 1175 sparse data compression, 952-954 sparse files, 927, 956, 1175 spinlocks availability to executive, 174-175 defined, 173, 1175 device drivers requiring, 174-175 disadvantages of, 177 ExInterlocked functions, 176-177 global gueued, 175 hardware support for, 173 instack queued spinlocks, 176 IRQLs of, 174 Ke functions with, 174-175 KeAcquireStackQueuedSpinLock, 176 lock operation, 173 mechanism of, 173-175 pause assembly instructions, 174 queued, 175-176 splash-screen crashes or hangs. troubleshooting, 1112-1114

SQL Server shadow copies, enabling, 688-689 SQOS (security quality of service) levels, 482, 1174 squatting attacks, 164 SRM (security reference monitor) access checks, 459-461 auditing role, 511 boot initializations, 1090 calls to, 157 defined, 1174 discretionary access checks, 497 impersonation with. See impersonation inputs to model, 461 integrity levels with, 464 mechanics of, 457 privilege to act as part of the operating system, 508, 510 responsibilities of, 454 SeAccessCheck function, 460 SID inputs to, 461-464 tokens with. See tokens Windows executive, as component of, 59 SRW (slim reader writer) locks, 196 SSL (Secure Sockets Layer) HTTP Server API support for, 1019-1021 IPSec certificate support, 1051 SSP implementation of, 1017 WinHTTP support for, 1019 SSPIs (Security Support Provider Interfaces) built-in, list of, 1017 impersonation for, 481 RPC with, 1017 SSTP (Secure Socket Transmission Protocol), 1066 stack cookies, 717-718 stack crashing, 124-125, 1145-1147 stacks, memory address ranges for, 758 DPC stacks, 787 frames of, 1175 kernel stacks, 786-787 process/stack swapper, 700 randomization by ASLR, 760 threads, reservations for, 707 two stacks per thread model, 784 user stacks, 785 viewing for threads, 382-383 stacks, network layers of software types supporting, 1001 Next Generation TCP/IP Stack, 1012-1013, 1044-1045 OSI Reference Model, 1001–1003 protocol stacks, 1003 stacks, storage. See storage stacks Standby page state, 804, 809-812

#### 1222 Standby thread execution state

Standby thread execution state, 400 standby, SuperFetch service scenario for, 840 start I/O routines, 548 start-of-thread function, 117-118 Startup And Recovery settings, 1125 startups automatic program executions during, 1100 boots. See boot process last known good. See last known good control sets startup repair tool, 332 Startup Repair tool, 1106–1108 troubleshooting with WinRE, 1106-1108 stop codes access violation-based, 1122 blue screens, displayed in, 1120-1121 consistency check based, 1122-1123 critical object termination, 1123 defined, 1175 DEP-based, 713-714 display-based, 1122 exception-based, 1122, 1145 file system, 1123 hardware error based, 1123 IRQL issues, 1121 KeBugCheckEx function, as inputs to, 1120-1121 kernel pool manager generated, 1122 memory management based, 1122 Notmyfault, shown by, 1137 page fault, 1121 parameter information with, 1120-1121 power management, 1121 reference information for, 1121 trap-based, 1122 USB error based, 1123 storage basic disk based. See basic disks BitLocker for security. See BitLocker class drivers. See storage class drivers defragmentation, 931–932 disks for. See disks drivers for. See disk storage drivers dynamic. See dynamic disks importance of, 645 latency, striped volumes for reducing, 663-664 per user volume quotas, 928 port drivers, 647

self-healing, 989 stacks. See storage stacks symbolic links for disk objects, 650-651 terminology, 645 Winload support for, 646 storage class drivers Disk driver, 647 disk object representation, 650-651 place in disk driver architecture, 647 storage stacks driver architecture of, 646 MPIO, 649 system storage driver strategy, 600-601 Storport.sys, 647 streams caching based on, 852 defined, 1175 multiple data streams feature of NTFS, 920-922 SCBs (stream control blocks), 936 string parameters, 23-24 Strings utility, viewing prefetch files with, 825 striped volumes, 663-664, 674, 1175 structured exception handling, 114, 1175 STs (Security Targets), 453 SUA (Subsystem for Unix-based Applications) advantages over POSIX, 56 as enhancement to POSIX, 50-51 boot startup of, 1096 configuring, 57 defined, 1175 launching, 57 subheaders, object conditions required for presence of, 140 defined, 139 Subheader offsets field of headers, 139 table of, 139-140 subkeys, registry, 251 subsections, 1175 subsystem DLLs, 1175 Subsystem for Unix-based Applications. See SUA (Subsystem for Unix-based Applications) subsystems binding of executable images to, 51 DLLs, applications calls to, 53 DLLs, purpose of, 36-37, 52 environment, role of, 51 I/O subsystem API, 1162

initializing lists to run during boots, 1095 Ntdll.dll system support library, 57-58 POSIX, 56-57 RPC, 1018 specifying binding in Visual C++, 51 Unix-based applications, for. See SUA (Subsystem for Unix-based Applications) viewing type for images, 52 Windows. See Windows subsystem super privileges, 509-510 super users, 509 SuperFetch service advantages of, 842 agents, 837 application launch agent, 842 architecture of, 837 defined, 1175-1176 FileInfo driver with, 839 logical prefetches, role in, 823-827 memory manager, use of, 837 overview of, 836 page access tracking, 839 page prioritization, 840-841 ReadyDrive with, 846 rebalancer, 837, 841-842 robustness component, 843-844 Scenario manager, 837, 840 Trace Collector and Processor, 836-837 Tracer mechanism, 836, 838-839 support images, 352 SvcCtrlMain, 300-301 swapper, working set, 832 SxS (Side-by-Side Assembly)/Fusion allocation by image loader, 222 mechanism of, 364 setup during process creation, 361 shared assembly capability, 365 symbol files for kernel debugging, 26-27 symbolic links creating, 924-926 default evaluation policy, 925 defined, 1176 device objects, of, 551 disk objects, 650-651 explicit I/O operations, use in, 903 file object, 556, 561-562 keys for, registry, 268 mechanics of, 924-925 MS-DOS device, creation by Smss, 1094 network provider creation of, 1036

NTFS feature for, 924–926 object manager implementation of, 167 privilege for creating, 506, 925 reparse point basis of, 925–926 symmetric encryption algorithms, 1176 symmetric multiprocessing. See SMP (symmetric multiprocessing) synchronization condition variables, 195-196 critical code sections for, 194-195 deadlocks, 194 defined, 146, 1176 dispatcher headers, 182–185 DPC/dispatch level, dependence on, 171-172 events, condition variables to replace, 195 executive resources, 190-191 executive, visibility to programmers, 178–179 ExInterlocked functions, 176–177 gates, 189 guarded mutexes, 189-190 heaps, of, 732 high-IRQL. See high-IRQL synchronization Interlocked functions, 172-173 IRQL checking with Driver Verifier, 802 kernel dispatcher objects. See dispatcher objects kernel mechanisms, table of, 178 keyed events, 186-187 KiWaitTest function, 179 KTHREAD data for. See KTHREAD blocks mutexes. See mutexes mutual exclusion, 170-171 nonsignaled state, 179 object support for, 146-147 overview of, 170-172 pushlocks, 192-193 queued spinlocks, 175-176 run once initialization, 197–198 signaled state, 179-180, 1174 spinlocks. See spinlocks user-mode code primitives for, list of, 178 user-visible objects, 178-179 wait blocks, 183-186 synchronous I/O cancellations, 588 defined, 563, 1176 requests to single-layered drivers, 572-578 Sysinternals tools, 32 system address spaces cache pages in, 869

code, 736 components of, 736-737 crash dump information space, 737 defined, 736 dynamic management of, 751–755 HAL space, 737 hyperspace, 737 initialization functions, 751 kernel virtual allocator mechanism, 751-752 limiting range size by type, 754–755 mapped views, 736 MemLimit utility, 755 nonpaged pools, 737 paged pools, 737 page-related structure allocation, 753 PTEs, 737, 744-745 quotas, 756 reclaiming memory, 752-754 requests and releases, dynamic, 751 types of addresses, determining, 753 types of addresses, table of, 752 types of addresses, viewing usage, 754 working set list, 737 x86 system address space layouts, 740 system architecture. See architecture system audit ACEs, 488, 1176 system cache. See also cache manager defined, 737, 1176 prefetched pages, 779-780 system space addresses for, 752 working set, 737 System Calls/Sec counter, 133 system code write protection, 1143-1144, 1176 System File Checker, 1111–1112 system files, 41, 1110-1111 system functions accessing internal, 69 DPCs for execution of, 107 KeBugCheckEx function, 87 services, 58 Windows. See Windows subsystem system global flags, 200-202 system global location namespace virtualization, 521-528 system hive corruption, 1112 system idle process, 75, 418 System Information viewer, 900-901 system memory pools. See pools, memory

System Page File counter, 702 system partitions boot process role of, 1076 defined, 1176 formatting by Windows Setup, 1076-1077 System process mapping system threads, 76-77 purpose of, 75 threads. See system threads system processes DPCs (deferred procedure calls), 75 idle process, 75 interrupts, 75 list of common, 74 LSASS. See LSASS (local security authentication server process) service control manager, 80-82 session manager. See Smss.exe (Session Manager) System process, 75-77 System process threads. See system threads tree of, 74 Userinit, 80 Winlogon. See Winlogon system PTEs (page table entries), 737, 1176 System Restore purpose of, 1106 rolling back option, 1114 shadow copies for, 694 system service dispatching 32-bit, 125-127 64-bit, 127 defined, 125 dispatch tables, 127, 129, 1176 drivers with, 128-129 epc for IA64, 127 handler registration, 126 iretd instruction, 125 kernel mode, 127-129 KeServiceDescriptorTable, 130-133 KiSystemService, 126, 128-129 mapping call numbers to functions, 130-133 monitoring activity of, 133 previous mode values, 128 processor detection, 127 service descriptor tables, 130-133 syscall for 32-bit AMD processors, 126 syscall for x64, 127 sysenter instruction, 125, 127 sysexit instruction, 125 trampolines, 129 Zw calls, 128-129 system services, 58, 1176-1177

system support processes, 36, 1177 system threads balance set manager, 76 components calling, 76 defined, 1177 device driver creation of, 76 mapping to device drivers, 76-77 mechanics of, 75-76 memory for, 75 PsCreateSystemThread function, 76 tracing to calling routines, 76-77 system timers, 109 system variables physical memory, for, 818 system working set, 833 system volumes, 660, 1076 system worker threads cache manager use of, 886-887 defined, 198, 1177 device drivers with, 198-199 dynamic worker threads, 199-200 lazy writes with, 877 listing, 200 mechanics of, 198-199 number created, 199 requesting, 198 types of, 199 system working sets. See also working sets components included in, 856 defined, 823, 1177 examining, 833 list data structures of, 737 size computations, 833 system cache working set misnomer, 737 types of pages in, 832 viewing, 856-857 system-shutdown notification routines, 550 systemwide cookies, 363 systemwide data structures, protection of, 711

#### Τ

take ownership privilege, 510 Task Manager Applications tab, 7–8 kernel mode, monitoring, 18 Memory Usage bar, 783 page file usage, viewing, 783 physical memory availability, 821 process information, viewing with, 6–8 process priority, viewing, 397 System Idle Process, 418 virtualization status, changing, 525

virtualization status, viewing, 522 TCBs (thread control blocks). See KTHREAD blocks TCP/IP binding to, 1065 Compound TCP (CTCP), 1044 ECN (Explicit Congestion Notification), 1044 filtering. See WFP (Windows Filtering Platform) high loss throughput improvements for, 1045 logging activity with kernel logger, 208–210 name resolution protocols for, 1039 NDIS offloading of, 1054 NetBIOS over, 1029 Next Generation TCP/IP Stack, 1012-1013, 1044-1045, 1053-1054 preferred Windows protocol, reasons for, 1044 QoS implementation, 1062–1063 Receive Window Auto Tuning, 1044 RPC transport interface for, 1016 UMDF with, 616 viewing device objects of, 1045 Winsock Helper library for, 1011 TCSEC (Trusted Computer System Evaluation Criteria), 451–453 TDI (Transport Driver Interface) clients defined, 1003 replacement API for. See WSK (Winsock Kernel) TDI (Transport Driver Interface) transports defined, 1003-1004 NDIS functions for, 1004 TDI interface availability in WSK, 1012 TDX, 1045 TEBs (thread environment blocks) !teb command, 378 allocation by PspAllocateThread, 360 CreateThread setup of, 381 granularity of memory allocations, 708 KTHREAD pointer to, 373 storage of, 377 viewing, 378 temporary objects, 159–161 Terminal Server registry hives memory issues, 268 **Terminal Services** API for, 20 interactive window stations, 167

purpose of, 19-20 session manager session creation for, 79 session namespaces, 167-168 version differences for, 20 Terminated thread execution state, 401 termination of threads, 417 TestLimit tool handle creation limits, 152-153 memory leak data, 740 reserving address space with, 746 thread agnostic I/O file object attribute data for, 556 I/O completion ports for, 587, 595. See also I/O completion ports locking user buffers mechanism, 587 mechanisms for, 587 user-initiated cancellation, 588 thread IDs. 12, 759 Thread object type, 136 thread pools. See worker factories thread scheduling !ready command, 391 API functions for, 395-396 balance set manager, 427-430 base priority determination, 393-395 code locations for, 392 context switching, 392 CPU rate limits, 444-445 current priority determination, 394 dispatcher databases, 404-405 dispatchers, 392 execution states for, 400-404 increase scheduling priority privilege, 399 IRQLs with, 399, 405 KPRCB thread-scheduling fields, 405 KTHREAD field for data, 373 multiprocessor. See multiprocessor thread scheduling overview of, 391 preemption scheduling scenario, 414 priority levels, 393-395 priority-driven nature of, 391 process indifference of, 392–393 quantum end scenario, 415-417 quantums. See quantums, thread real-time priorities, 399 SetThreadIdealProcessor function, 395 sleep functions, 396 SwitchToThread function, 396 termination of threads, 417

tools for viewing priorities, 396-398 viewing ready threads, 391 voluntary switch scenario, 413 wait functions, 396 Thread: % Privileged Time counter, 17 - 19Thread: % User Time counter, 17–19 threaded DPCs, 110 threads access rights denied for protected processes, table of, 384–386 access tokens of, 13 activation stacks, 381 alertable wait states, 1153-1154 APC control of, 112 completion ports for. See I/O completion ports components of, 12 context switching, 418 contexts of, 12, 1177 CPU register contents, 12 CreateProcess creation of, 359-360 creation steps, 380-381 creation, DLLs supporting, 54 critical worker threads, 199 data structures of, 370-378 Deferred Ready state, 1157 defined, 1177 delayed worker threads, 199 dispatcher databases, 404–405 dispatching, 392. See also thread scheduling dynamic worker threads, 199–200 environment blocks. See TEBs (thread environment blocks) ETHREAD blocks, 360, 370-378 examining activity of, 381–386 execution states for, 400-404 fibers compared to, 12 functions for creating and manipulating, table of, 380 hypercritical worker threads, 199 I/O processing cancellations, 589-592 idle threads, 418-419 IDs of. See thread IDs impersonation by. See impersonation KelnitThread, 360 kernel variables for, 379 killing in Process Explorer, 396–398 KiThreadStartup, 363 KTHREAD data. See KTHREAD blocks message states, viewing in Task Manager, 7-8 modes, switching between, 17 multiprocessor support for multiple, 43

multiprocessor, scheduling. See multiprocessor thread scheduling mutual exclusion principle, 170-171 NtCreateThreadEx, 381 number per client requests, importance of, 592-593 page priority, 809-810 performance counters for, 379-380 pools of. See worker factories priority levels, 393-395 processes, as components of, 5 processes, use of resources of, 12 protected process threads, 384-386 PspAllocateThread, 359-360 PspCreateThread, 359–360, 381 PspInsertThread, 359–360 quantums. See quantums, thread reserving memory for user-mode stacks, 707 scheduling. See thread scheduling security contexts pf, 12 security structure for, 512 seed initialization during process creation, 356 shared memory sections, 12 signaled state, 179-180 spinlock acquisition, 174 stack crashing, 124-125 stack creation, 360 stack randomization, 760 stacks of, 12 stacks, viewing, 382-383 start addresses, viewing, 117-119, 382-383 storage area of, 12 system. See system threads system worker. See system worker threads TEBs. See TEBs (thread environment blocks) termination of, 417 timers, 1177 TLS (thread-local storage), 12 TpWorkerFactory object type, 137 trap frames, 86-87 viewing information for, 376-377 wait queue reordering by APCs, 114 waiting, swapping memory of, 832 Windows subsystem structures for, 371 thunk context setup, 364 time change privileges, 508 system, 109

Timer object type, 137 timers, thread, 1177 TLBs (translation look-aside buffers), 767-769, 1178 Tlist.exe tool process tree, viewing with, 5-6 thread information, 377 TLS (thread-local storage), 12 Tm object types, 137 tokens !token debugger command, 478 create a token object privilege, 506, 510 DACLs of, 476 defined, 473, 1153 discretionary access checks using, 496-497 dt nt!\_TOKEN debugger command, 477 expiration time field, 477 fields of, 476-477 filtered admin tokens, 474, 483-484 flags of, 476 group SIDs in, 475-476 information contained in, 474 inheritance of, 474 LogonUser function creation of, 474 LSASS generation of, 80 LUIDs of, 476-477 mandatory integrity policies, 475-476 mandatory policies of, 476 primary compared to impersonation, 476. See also impersonation privilege arrays, 476, 483 processes, of, 5, 13 restricted, 483 SIDs, restrictions with, 483 threads, of, 13 Token object type, 137 user logons, created for, 473, 518 viewing, 477-479 tools used in book, list of, 24-25 topology discovery. See LLTD (Link-Layer Topology Discovery) torn writes, 915 TPM (Trusted Platform Module) defined, 677-678 Services, 687 TBS, 681-683 TpWorkerFactory object type, 137 tracing consumers, ETW, 207 controllers, ETW, 207 ETW (Event Tracing for Windows), 207-210

tracing, continued kernel events, 207-210 kernel trace classes for, 207-208 NtTraceControl system call, 207 providers, ETW, 207 Transactional Registry. See TxR (Transactional Registry) transactions atomic transactions, 918-919 boots, manager initializations during, 1091-1093 CLFS support for. See CLFS (Common Log File System) defined, 1177 Fsutil.exe transaction queries, 968 isolation of, 966-968 KTM for. See KTM (Kernel Transaction Manager) Ktmutil.exe tool for viewing, 241 listing current, 968 named pipes, for, 1022 nontransacted writers and readers, 966-967 rollback operations, 918-919, 967 tables, transaction, 1177 TM (Transaction Manager) objects, 241 Tm object types, 137 Transact-demo.exe tool, 967-968 transacted writers and readers. 966 TxF. See TxF (Transactional NTFS) TxR. See TxR (Transactional Registry) transfer jobs, 1030 Transition page state, 804 transition PTE, 1178 Transition thread execution state, 401 translating virtual to physical addresses. See address translation translation look-aside buffers, 767-769 TransmitFile function, 1008–1009 TransmitPackets function, 1009 Transport Driver Interface clients. See TDI (Transport Driver Interface) clients transport drivers, NDIS intermediate drivers, 1057 transport layer, OSI, 1002, 1004-1005 transport protocol drivers. See protocol drivers transport provider interface, RPC, 1016 transport service providers adding to Winsock, 1009 Mswsock.dll, 1011

NMR with WSK for, 1012 TDI. See TDI (Transport Driver Interface) transports transports. See TDI (Transport Driver Interface) transports trap dispatching activators of, 85-86 exceptions. See exception dispatching handlers. See trap handlers interrupts. See interrupt dispatching KeBugCheckEx function, 87 machine state capture, 86-87 page fault dispatching, 774 system service traps. See system service dispatching trap frames, 86-87, 1178 trap handlers control transfer mechanism, 87 defined, 85, 1178 interrupt handler installation, 87 KeBugCheckEx function, 87 traps, 85, 1178 triage dumps, 1127 trimming, working set, 1155 triple faults, 1151 Triple-DES (3DES), 990-991 troubleshooting file systems, 908-910 **Trusted Computer System** Evaluation Criteria (TCSEC), 451-453 trusted facility management, 453, 1178 trusted path functionality, 453, 1178 Trusted Platform Module. See TPM (Trusted Platform Module) TSCs (time stamp counters), 759-760 TxF (Transactional NTFS) \$TXT DATA attribute, 971–973 APIs for, 968-969 architecture of, 965 CLRs (compensating log records), 973 defined, 1177 directories for, 941 Fsutil.exe transaction queries, 968 isolation of transactions, 966-967 KTM with, 240, 973 listing current transactions, 968 log files, 970 logging implementation, 973 LSN storage by, 972 LSNs, base and restart, 973 MFT, permanent data stores for TxF, 971-973 recovery implementation of, 973-974 redo passes, 973-974

redo records, 973 resource managers of, 969-971 rollback criteria, 967 TOPS files, 970-971, 973-974 Transact-demo.exe tool, 967–968 transaction tables, 974 TxIDs, 972 undo passes, 974 undo records, 973 undo-next LSNs, 973 USN records, 972-973 TxR (Transactional Registry) APIs for, 260 CommitTransaction function, 261 CreateTransaction function, 260-261 defined, 1177-1178 internal log files, 261 isolation levels, 261 KTM with, 240 logging operations, 260-261 resource manager (RM), 261–262 subkeys, deletions of, 260 type initializer fields, 146 type objects defined, 143, 1178 initializer fields, table of, 146 uniform formats of objects with, 142 viewing, 144-145

## U

UAC (User Account Control) application-compatibility shims, 522-523 compatibility flags, using to run applications, 533 compatible manifests with, 522 defined, 1178 digital signatures, effects of, 529-530 domain-based elevation, 529 elevation dialog boxes, 529-530 elevations, 528-533 file virtualization, 523-526 File Virtualization Filter Driver, 524 filtered admin tokens with, 483-484 HKEY\_CLASSES\_ROOT, 255 integrity levels of objects, impact of, 471-472 issues and solutions of, 520-521 LSASS access token generation, 80 namespace virtualization, 521–528 purpose of, 520-521 registry virtualization, 526-528 requesting administrative rights, 531-533 super privileges with, 509

trustinfo elements in manifests, 532 UIPI bypasses, 532 viewing virtualization status, 522 virtualization status, changing, 525 UDF (Universal Disk Format), 891 UDP, RPC transport interface for, 1016 UI Access flag, 494 UIPI (User Interface Privilege Isolation) integrity levels for messaging, 493-494 UAC bypasses, 532 UMDF (User-Mode Driver Framework) architecture of, 616-619 defined, 70, 542 driver host processes, 616 driver manager, 618 host processes, 618 I/O manager with, 617 kernel-mode drivers for, 618 KMDF compared to, 616 protocol device classes, 616 reflectors, 617 stacks of drivers, 616-617 UNC (Universal Naming Convention) defined, 1021 MUP. See MUP (Multiple UNC Provider) undocumented interfaces, 72-73 Unicode defined, 1178 NTFS names based on, 922-923 Windows internal use of, 23-24 uniprocessor flag, 439 Universal Disk Format (UDF), 891 Universal Naming Convention. See UNC (Universal Naming Convention) Universal Plug and Play (UPnP), 1032-1033 UNIX. See POSIX; SUA (Subsystem for Unix-based Applications) unkillable processes, debugging, 590-592 unload routines, 550 unresponsive systems, 1147-1150 update records, 1178 updates (hotpatches), 242-244 UPnP (Universal Plug and Play), 1032-1033 USB PIDs (product IDs), 630 Remote NDIS for, 1060-1062 stop code for, 1123 UMDF with, 616, 618-619

user-mode drivers, 70 VIDs (vendor IDs), 630 use after free bugs, 1140 User Account Control. See UAC (User Account Control) user address spaces ASLR for, 757-761 DLL image files in, 757 dynamic management of, 757 heap randomization, 760 image randomization, 759-760 layout of, 757-758 quotas for, 756 stack randomization, 760 types for allocations, 758 viewing with Vmmap utility, 758-759 user applications, types of, 36 user data, system global storage issue, 521-522 **USER** functions purpose of, 54 windowing and graphics system, 37 User Interface Privilege Isolation. See UIPI (User Interface Privilege Isolation) user mode address space of, 16 APCs, 113 attaching Debugging Tools to processes, 27 AuthZ API security, 500-501 components of system architecture, 36 critical sections, staying in, 194 debugging framework of executive, 60 defined, 16, 1178 DLL function calls remaining in, 53 environment subsystem server processes, 36 image loader initialization of processes, 222 performance counters for, 17–19 services processes, 36 switching with kernel mode, 17 system support processes, 36 Windows subsystem use of, 56 user names user logon request mechanics, 516-517 Winlogon processing of, 79-80 user process address space BCD option, 1081 user profiles HKEY\_USERS, 253-254 storage locations for, 254

User Profiles management dialog box, 254 USER service, service descriptor tables for, 130-133 user stacks, 785 Userinit LSASS invoking of, 80 purpose of, 80 safe mode awareness, 1104 user-mode debugging boot initialization, 1090 consumers, 217 create events, 217 DbgUi APIs, 216-218 debug events, table of, 216-217 debug object, 216 debug ports, 216 defined, 1178 handles management, 219 kernel support for, 216–217 Kernel32.dll support for, 219 load dll events, 217 mechanics of debugger requests, 217 modules supporting, 216 native support for, 217-219 Ntdll.dll, 217-218 producers, 217 viewing debugger objects, 218-219 Windows subsystem support for, 219 User-Mode Driver Framework (UMDF), 70 user-mode drivers, 70 users, super, 509 Usndump.exe change journal dumps, 947-959

#### V

VACBs (virtual address control blocks) array structures, 860-862 defined, 1178-1179 index arrays, 863-865, 1178 priority mapping levels, 860 views, cache, 854-855 VADs (virtual address descriptors) address translation role, 765 defined, 13, 1179 demand paging, 787 process VADs, 788-789 prototype PTEs with, 776-777 purpose of, 787-788 rotate VADs, 790 structure of, 788 viewing, 789 Valid page state, 804

VCNs (virtual cluster numbers) arrangement of, 938 defined, 1179 mappings to LCNs, 939-940, 950-951 VDDs (virtual device drivers), 542, 1179 VDM (virtual DOS machine) processes, 54, 353-354 VDS (Virtual Disk Service), 675-677 vectored exception handling, 116 versions of Microsoft Windows checked build version, 47-49 client See client versions of Windows determining edition booted, 45-46 key differences between, 44 list of, 43-44 optimization differences between, 46 physical memory limits for, 818-822 server. See server versions of Windows table of, 1 video drivers, GDI direct access to, 55 GDI. See GDI (Graphics Device Interface) mapped memory for, 821-822 MMCSS with, 430-434 rotate VADs for drivers, 790 VGA mode to default resolution change during boots, 1096 VIDs (vendor IDs), 1158 views, section object, 710, 1179 views, VACB, 854-855, 862-863 virtual address control blocks (VACBs). See VACBs (virtual address control blocks) virtual address descriptors. See VADs (virtual address descriptors) virtual address space layouts 64-bit, 745-746 64-bit addressing limitations, 749-751 escaping 2GB process limits in x86, 738-739 high addresses, forcing allocation of, 739-740 IA64, 746 large address space awareness, 738-739 process address space overview, 736 session spaces, 736 shareable memory, 758

system space components, 736-737 types of data mapped into, 736 user address space layouts, 757-758 x86 address space layouts, 737-740 x86 session space layouts, 740-743 x86 system address space, 740 virtual address spaces ASLR for user address space, 757-761 AWE functions with, 719-721 committing pages, 706–708 components of addresses for translations, 763 defined, 1179 dynamic system management of, 751-755 freeing virtual memory pages, 707 layouts of. See virtual address space layouts limiting range size by type, 754-755 mapping to physical pages. See address translation nonpaged pool space. See nonpaged pools paged pool space. See paged pools pages, defined, 705. See also pages; paging virtual memory to disks placement policies, 827-828 pools. See pools, memory priority numbers, 809–812 process size limits, 699 auotas, 756 reclaiming memory, 752-754 reserving pages, 706–708 section objects for mapping. See section objects sizes of pages, 705-706 types of addresses, determining, 753 types of addresses, viewing usage, 754 viewing with Vmmap utility, 758-759 working sets of. See working sets virtual address translation. See address translation virtual block caching, 852, 1179 Virtual Disk Service. See VDS (Virtual Disk Service) virtual DOS machine (VDM) processes, 54 virtual memory system

!vm command, 1145 64-bit address spaces, 15 address space of. See virtual address spaces AWE extensions of, 15 cache manager with, 854-855 job limits for, 447 kernel mode address space, 16 mapping, 14 memory protection, 712 paging to disks, 14. See also paging virtual memory to disks purpose of, 14 RAM optimization software effect on, 846-847 size of address spaces, 14-15 virtual memory, disk storage of. See page files; paging virtual memory to disks virtual pages. See paging virtual memory to disks; virtual memory system VirtualAlloc functions, 706-708, 720 virtualization, 362, 1179. See also Hyper-V virtualization, UAC, 521-528 VirtualLock function, 707–708 virus scanner use of file system filter drivers, 907 Vista, Windows. See client versions of Windows VMBus, 236-237 VMKs (volume master keys) purpose of, 679-681 sealing, 681-682 unsealing, 684 Vmmap utility, 758-759 volume files, 1179 volume manager application direct requests, 674 bad-cluster recoveries, 985–988 basic disk management, 655 DMDiskManager, 661 driver nature of, 655 drivers, layering with file system drivers, 544 dynamic disk, 661 I/O operations, 674-675 mirrored volumes, 664-667 mount operations, 655, 668 multipartition volume management, 661-667 names of device objects, 650-651 object creation, 655 partition possession mechanics, 652 PnP manager, coordination with, 655 spanned volumes, 662-663

striped volumes, 663–664 VolMar, 661-662 VolMgrX, 661-662 volume master keys. See VMKs (volume master keys) volume sets, 662, 1179-1180. See also spanned volumes Volume Shadow Copy Service. See VSS (Volume Shadow Copy Service) volumes basic disks, equivalence to partitions, 655 boot volume creation, 660 boot volumes defined, 1155 cache manager recoverable file system support, 853-854 compression, testing for, 951–952 defined, 1179 dismount operations, 897 FAT, 892-894 foreign volumes, BitLocker, 685 I/O operations of, 674-675 MFTs (master file tables), 938-941 mirrored volumes, 664-667 mount points for, 669–670 namespace mechanism, 667 NTFS, 937 privilege for task performance, 507 quotas, per-user, 928 RAID level 0, 663-664 RAID level 1, 664-666 RAID level 5, 666-667 shrinking, 933 simple compared to multipartition, 645 snapshots, scheduling for, 697-698 spanned volumes, 662-663 striped volumes, 663–664 system volumes, 660 types of multipartition volumes, 662 VPBs (volume parameter blocks), 670-673 VPBs (volume parameter blocks) file system driver interactions with. 896 mount mechanics with, 670–673 VPNs (Virtual Private Networks), 1066 VSS (Volume Shadow Copy Service) architecture of, 688-689 backups, using for, 692–693 clone shadow copies, 688 copy-on-write shadow copies, 688 defined, 688 device objects of, 692-693 differential copies, 688

operation of, 689–690 Previous Versions feature use of, 693–695, 698 scheduling snapshots for volumes, 697–698 shadow copies defined, 1174 Shadow Copy Provider, 690–692 steps for copy creation, 689–690 System Restore use of, 694 transportable copies, 690 types of copy mechanisms, 688 Volsnap (Volume Shadow Copy Driver), 690–692 Vssadmin utility for viewing copies, 696–697

W

wait blocks defined, 183, 1180 KTHREAD fields for, 373 relationship to threads and dispatcher objects, 183 viewing, 184, 186 wait hints, 1180 wait queues, 114, 413 wait state alertable wait states, 1153-1154 boosts during executive resource waits, 422-423 priority level boosts after events and semaphore waits, 421-422 voluntary switching from, 413 Waiting thread execution state, 401 WaitForMultipleObjects function, 178-179 WaitForSingleObject function, 178-179 wake-on-LAN, 1054 watermarked desktop option, 1080 WBEM (Web-Based Enterprise Management) basis for WMI, 318 CIM specification, 319-320 WbetTest tool, 323 WDF (Windows Driver Foundation) defined, 1180 KMDF compared to UMDF, 70 purpose of, 70 Wdfkd.dll, 608 WDI (Windows Diagnostic Infrastructure), 61, 329-333, 1180 WDK (Windows Driver Kit) ASSERT macro, 48 documentation, 31 downloading, 31 file system drivers, required to build, 895-896

header files, 31-32 Windows executive functions, 58 WDM (Windows Driver Model) drivers bus drivers, 69, 542-543 categories of, 542-543 defined, 69, 1180 filter drivers, 69-70 function drivers, 69 interactions of, 543 types of drivers, 69 WMI routines. See WMI (Windows Management Instrumentation) Web access APIs HTTP Server API, 1019–1021 purpose of, 1018 WinHTTP, 1019 Winlnet, 1019 Web servers cache functions, 1020-1021 configuration functions for, 1021 HTTP Server API, 1019–1021 Http.sys, 1019-1020 port range reservations, 1019 request queues, 1019-1020 URL groups, 1019-1020 well-known addresses for Winsock, 1009 WinHTTP API for, 1019 Winsock extensions for, 1008-1009 Web services, DPWS, 1033 WebDAV, 897 well-known addresses for Winsock, 1009 well-known installers, 1111-1112 WER (Windows Error Reporting) ALPC error ports, 124 analysis at Microsoft, 1133-1134 configuration options, 122–124 configuring, 120 crashed unhandled exception filters, 122 debugger option, 121 defined, 120 error report options, 121 Microsoft Systems Center 2007 with, 121 OCA (Online Crash Analysis), 1133-1134 purpose of, 1131 sending of reports to Microsoft, 1133 settings screen for, 1131 silent process deaths, 122–125 solutions suggested to users, 1133-1134 unhandled exceptions triggering mechanism, 121 user input requests, 1133

WER (Windows Error Reporting), continued Wercon.exe, launching, 120 WerFault dump operations, 1132 WerFault execution during logons, 1133 WerFault pre-dump operations, 1130-1131 WerFault.exe, 121 WFP (Windows File Protection) callout drivers, 1180 differences with WRP, 1111 WFP (Windows Filtering Platform) BFE (base filtering engine), 1047, 1049-1050 callout drivers, 1004, 1047 components of, 1047 defined, 1004, 1180 filter engine, 1047 IPSec callout driver, 1052 NAT support, 1049 shims, 1047 Windows Firewall support, 1049-1050 WHQL (Windows Hardware Quality Labs), 538-539, 635 Win16, process creation for, 353-354 Win32 API. See also Windows API defined, 2 history of, 3-4 Win32k.sys. See also Windows subsystem components contained in, 54 defined, 37 GDI components, 54-55 kernel load during boots, 1096 system mapped views for, 736 threads, structures for, 371 WinDbg crash dump analysis with, 1134, 1137 kernel debugging with, 28 loader databases, viewing, 223-225 viewing user-mode debugger objects, 218-219 window stations defined, 1180 opening by SCM, 305 service access to, 297-299 Winlogon, creation of, 515 windows priority level boosts for, 425-427 guantums, effect of windows in foreground on, 410 windows and graphics system, 37 Windows 3.1, 353-354 Windows API categories of callable functions, 2

defined, 2, 1180 documentation in SDK, 2 functions, 4 Heap interfaces, 730 history of, 3–4 memory manager functions, 704 memory protection options, 712-713 Windows Boot Loader. See Winload (Windows Boot Loader) Windows Boot Manager. See Bootmgr (Windows Boot Manager) Windows Diagnostic Infrastructure. See WDI (Windows Diagnostic Infrastructure) Windows Driver Foundation. See WDF (Windows Driver Foundation) Windows Driver Kit. See WDK (Windows Driver Kit) Windows drivers, 1180. See also device drivers Windows Error Reporting (WER). See WER (Windows Error Reporting) Windows executive. See executive, Windows Windows Filtering Platform. See WFP (Windows Filtering Platform) Windows Firewall connection security rules management, 1052 IPSec support for, 1051 network restriction rules, 296-297 WFP support for, 1049-1050 Windows hardware error architecture, 61 Windows Internet Name Service (WINS), 1039 Windows Management Instrumentation. See WMI (Windows Management Instrumentation) Windows Media Player, 166, 430-434 Windows Memory Diagnostic Tool, 1106 Windows native API, 1094 Windows Networking API, 1033-1036 Windows Next Generation TCP/ IP Stack. See Next Generation TCP/IP Stack Windows NT legacy drivers, 1166 networking APIs, 1067 Windows Recovery Environment (WinRE), 1106-1108

Windows Resources Protection (WRP), 1111–1112 Windows Server. See server versions of Windows Windows Server Core, 231 Windows services. See services Windows Setup. See Setup, Windows Windows Sockets. See Winsock Windows Software Development Kit (SDK) latest version of, obtaining, 31 Windows API documentation in, 2 Windows subsystem. See also Win32k.svs calls from other subsystems, 53 components of, 54 CreateProcess operations with, 360-362 DirectX wrappers, 54 DLLs loaded by Csrss.exe, 54 DLLs translating API functions to service calls, 54 DLLs, application calls to, 53 executive objects, 136 file specification of, 51 GDI, 54-56 importance of, 51 kernel load during boots, 1096 kernel-mode device driver, 54 launch by Smss during boot process, 1094 startup values, 51 threads, structures for, 371 undocumented interfaces, 72–73 user interface control calls, 54 user-mode functions, 56 window manager, 54 Windows System Resource Manager (WSRM), 398-399 Windows Task Manager Performance tab, 702-703 Windows Transport Driver Interface standard, 1003 Windows Update hotpatches, 242-244 TxR use by, 261 Windows Vista. See client versions of Windows Windows, versions of. See versions of Microsoft Windows WindowStation object type components represented by, 137 okay to close object method, 149 open object method, 148 WinHTTP, 1019 WinInet, 1019 Wininit boot steps of, 1097 critical nature of, 1096

defined, 1075 Smss launches of during boots. 1096 Winlogon steps compared to, 516 Winload (Windows Boot Loader) autorecovery BCD option for, 1080 BCD options for, table of, 1080-1084 boot volume file load steps, 1085-1086 configuration gueries by, 1085 defined, 1074 loading by Bootmgr, 1084 registry fixes by, 279 storage support in, 646 troubleshooting menu, BCD option for, 1080 WinRE, automatic launches of, 1107 Winloaon activity triggers for, 80 authentication, 79 authentication calls to Lsass, 514 boot steps of, 1097-1098 credential providers, 79, 514 Ctrl+Alt+Delete logon attention, 515-516 defined, 455 desktops created by, 515 locked nature of desktop, 516 LogonUI, 79 LSASS calls, 80 Lsass connection creation, 515 passwords, 79–80 request handling by, 79 responsibilities of, 513 SAS notifications, 515 SCM, notification of success to, 308-309 secure attention sequence, 79 session SIDs, 462 shutdown initiation, 311 shutdown mechanics, 1115–1117 Smss launches of during boots. 1096 system initialization steps, 515-516 user logon steps, 516–518 user names, 79-80 window station creation, 515 WinObj tool ACL display for objects, 157-158 ALPC port objects, viewing, 203 base object names, listing, 165 device object name display, 552 disk objects, displaying, 650–651 file systems, viewing registered, 900 memory condition events, 835

object manager namespace, viewing, 133 purpose of, 133 session namespaces, 168 type objects, listing, 144 WinRE (Windows Recovery Environment), 1106–1108 Winresume, 1074 WINS (Windows Internet Name Service), 1039 Winsock accept operations, 1007-1008 AcceptEx function, 1008 AFD (Ancillary Function Driver), 1012 binds, 1007 BSD Sockets basis of, 1006 client operation, 1007 ConnectEx function, 1009 connection backlogs, 1007-1008 connectionless operation, 1008 connection-oriented operation, 1007-1008 datagrams, 1008 DisconnectEx function, 1009 DLLs for, 1011 extensibility by third parties, 1009-1011 extension APIs, 1008-1009 feature list, 1006-1007 file handles for sockets, 1012 Helper libraries, 1011 history of, 1006 impersonation functions, 1009 implementation of, 1011–1012 initialization, 1007 IPv6 support, 1007 kernel API. See WSK (Winsock Kernel) listen operations, 1007-1008 Mswsock.dll, 1011 multipoint message support, 1007 name-resolution functions, 1009 namespace support, 1007, 1009 PNRP for IPv6, 1040 polling sockets, 1007-1008 protocol independence of, 1007 receive functions, 1007-1008 RPC run-time DLL use of. 1017-1018 select functions, 1007-1008 send functions, 1007-1008 server operation, 1007-1008 showing providers with Netsh, 1010 socket creation, 1007 SPI (service provider interface), 1009 TransmitFile function, 1008–1009 TransmitPackets function, 1009

transport service providers, adding, 1009 well-known addresses with, 1009 Ws2\_32.dll, 1011 WSAPoll functions, 1007–1008 Winsock Kernel. See WSK (Winsock Kernel) WinSta0, 167 WMI (Windows Management Instrumentation) APIs for, 319 architecture of, 318-319 association classes, 325-327 CIM with, 320-323 **CIMOM**, 319 COM API, 319 defined, 318 dynamic designator, 323 Event Log provider example, 320 infrastructure, 319 managed objects, 318-319 management applications, 318-319 MOF with, 320-323 namespace for, 324-325 Object Browser, 325-326 providers, 318-320 registry settings, 328 scripting support, 326 security issues, 329 service mechanics, 327-328 SQL support, 327 WDM routines, 1180 WMIC utility, 328 WNet API, 1033-1036 work items, 1181 worker factories API for, 386 defined, 386 Factory object, 387 I/O completion ports, 388 kernel queue support for, 388 object manager type for, 387 responsibilities of, 387-388 scalability benefit of, 387 stop codes from bad references, 1122 viewing, 388-390 Vista compared to pre-Vista, 386-387 worker threads. See system worker threads working set manager aging pages, 1153 automatic trimming, 1155 calls from and to the balance set manager, 831–832 defined, 1181 purpose of, 700 trimming initialization by, 829

working sets automatic trimming of, 829, 1155 balance set manager context of, 831-832 clock algorithm for, 1156 defined, 699, 1181 demand paging, 823 entries, viewing, 830 freeing a page during PFN operations, 809 lock implementation for, 701 logical prefetching, 823-827 manager. See working set manager mechanics of, 829 PFN index field for, 816 placement policies, 827-828 process working sets, 822, 1171 quotas for, 756 replacement policies, 827-828 session working sets, 823 size of, viewing, 830 sizing of, 828-829 swapper mechanics, 832 system. See system working sets system cache, 737 Workstation service, 897 Wow64 16-bit applications, 215 16-bit installer applications, 215 address space for, 211, 746 architecture of, 211 defined, 211 device driver issues, 214-215 DLLs for, 211 exception dispatching, 212 file system redirection, 212-213

I/O control functions, 214-215 IA64 (Itanium) issues, 215 printing from 32-bit processes, 215 registry reflected keys, 214 registry splits, 213-214 restrictions for, 215 Sysnative virtual directory, 213 system calls, 212 user callbacks, 212 WPD (Windows Portable Device) Framework, 616 WQL (WMI Query Language), 327 write I/O operations. See also I/O processing fast I/O steps for, 873-874 lazy writing, 877-883 write throttling, 885-886 write-through caching, 883 write throttling, 1181 write-back caching, 877-883 WriteFile function file system driver operations after calling, 902-906 mailslots with, 1024-1025 named pipes with, 1024-1025 synchronous I/O, 563 WriteFileEx I/O completion, 577 user-mode APCs with, 113 WriteProcessMemory function, 706-707 writing, memory protection against, 712-713 WRP (Windows Resources Protection), 1111–1112 WS Discovery, 1033

Ws2 32.dll, 1011. See also Winsock WSK (Winsock Kernel) advantages of, 1012 binding of applications, 1013 defined, 1004 events of, 1013 extension interfaces, 1014 implementation, 1012-1014 NMR (Network Module Registrar) with, 1012-1013 registration functions, 1013 socket categories, 1013 TDI SPI interface availability in, 1012 WSRM (Windows System Resource Manager), 398-399

## X

x.509 certificates, 1051
x64 Windows. See 64-bit Windows versions (x64)
x86 systems address space layouts, 737–740
session space layouts, 740–743
system address space layouts, 740
XP, Windows. See client versions of Windows

#### Ζ

zero page threads, 701, 808, 1181 Zeroed page state, 804 zone security system, 921

## Mark Russinovich



Mark Russinovich is a technical fellow in the Windows Core Operating System Division. He is a member of the core team that provides architectural direction and oversight across Windows, with a focus on security and virtualization. Mark is currently working on the technical direction and architectural plan for Windows 8. He also continues developing tools for the Windows Sysinternals Web site, the most popular TechNet subsite, with 2 million downloads per month. Mark consistently delivers the top-rated sessions at major IT and developer conferences, including Microsoft TechEd, TechReady, and WinHEC.

Mark has written dozens of magazine articles and serves as contributing editor for both *Microsoft TechNet* and *Windows IT Pro* magazines. Mark joined Microsoft in 2006 when the 85-person company he cofounded 10 years earlier, Winternals Software, was acquired along with Sysinternals. At Winternals he was chief software architect, defining the business and technical direction for the company.

## **David Solomon**



David Solomon, president of David Solomon Expert Seminars (*www.solsem.com*), has focused on explaining the internals of the Microsoft Windows NT operating system line since 1992. He has taught his world-renowned Windows internals classes to thousands of developers and IT professionals worldwide. His clients include all the major software and hardware companies, including Microsoft. He was nominated a Microsoft Most Valuable Professional in 1993 and from 2005–2008.

Prior to starting his own company, David worked for nine years as a project leader and developer in the VMS operating system development group at Digital Equipment Corporation. His first book was entitled *Windows NT for Open VMS Professionals* (Digital Press/Butterworth Heinemann, 1996). It explained Windows NT to VMSknowledgeable programmers and system administrators. His second book, *Inside Windows NT*, Second Edition (Microsoft Press, 1998), covered the internals of Windows NT 4.0. Since the third edition (*Inside Windows 2000*) David has coauthored this book series with Mark Russinovich.

In addition to organizing and teaching seminars, David is a regular speaker at technical conferences such as Microsoft TechEd and Microsoft PDCs. He has also served as technical chair for several past Windows NT conferences. When he's not researching Windows, David enjoys sailing, reading, and watching *Star Trek*.

### Alex Ionescu



Alex Ionescu is the founder of Winsider Seminars & Solutions Inc., specializing in Iow-level system software for administrators and developers. He also teaches Windows internals courses for David Solomon Expert Seminars, including at Microsoft. Alex was the lead kernel developer for ReactOS, an open source clone of Windows XP/Windows Server 2003 written from scratch, for which he wrote most of the Windows NT-based kernel.

Alex is also very active in the security research community, discovering and reporting several vulnerabilities related to the Windows kernel

and presenting talks at conferences such as Blackhat and Recon. Alex's experience in operating system design and kernel coding dates back to his early adolescence, when he first played with John Fine's educational operating system and kernel and boot loader code. Since then he has been active in the area of NT kernel development, offering help and advice for driver developers, as well as in the NT reverse engineering and security fields, where he has published a number of articles and source code, such as documentation for the Linux NTFS project, extensive papers on the Visual Basic metadata and pseudo-code format and NTFS structures and data streams. In the last three years, he has contributed to patches and development in two major commercially used operating system kernels.

# Windows Internals, Fifth Edition and MCTS Exam 70-660

This book delivers in-depth, kernel-level insights into the Windows OS. You may also find it helpful when preparing for the following topics in Microsoft Certification Exam <sup>70\_660</sup>:

Exam Objectives/Skills	See Topic-Related Coverage Here
Identifying Architectural Components	
Identify memory types and mechanisms	Chapter 9
Identify I/O mechanisms	Chapter 7, see "I/O Processing"; Chapter 3
Identify subsystems	Chapter 2, see "Key System Components"
Identify processor functions and architecture	Chapter 3, see "System Service Dispatching"; Chapter 5, see "Overview of Windows Scheduling"
Identify processes and threads	Chapter 5, see "Process Internals," "Thread Internals," and "Thread Scheduling"
Designing Solutions	
Optimize a system for its drivers	Chapter 7, see "Device Drivers" and "The Plug and Play (PnP) Manager"; Chapter 3, see "Interrupt Dispatching" and "System Worker Threads"; Chapter 9, see "Driver Verifier"
Design applications	Chapter 3, see "Windows Global Flags," "Exception Dispatching," and "Synchronization"; Chapter 5, see "Thread Internals"; Chapter 9; Chapter 6
Deploy compatible applications	Chapter 3, see "Windows Global Flags" (limited coverage)
Identify optimal I/O models for applications	Chapter 7, see "I/O Processing" and "I/O Completion Ports"
Monitoring Windows	
Monitor I/O latency	Chapters 1, 7, and 8
Monitor I/O throughput	Chapters 3, 7, 8, and 11
Monitor memory usage	Chapter 9
Monitor CPU utilization	Chapters 5 and 14
Monitor handled and unhandled exceptions	Chapter 3, see "Exception Dispatching"; Chapter 14, see "Windows Error Reporting"
Analyzing User Mode	
Analyze heap leaks	Chapter 9, see "Heap Manager"
Analyze heap corruption	Chapter 9, see "Heap Manager"
Handle leaks	Chapter 3, see "Object Handles and the Process Handle Table"
Resolve image load issues	Chapter 3, see "Image Loader"
Analyze services and host processes	Chapter 4, see "Services"
Analyze cross-process application calls	Not covered
Analyze the modification of executables at run time	Not covered
Analyze GUI performance issues	Not covered

Exam Objectives/Skills	See Topic-Related Coverage Here
Analyzing Kernel Mode	
Find and identify objects in object manager namespaces and identify the objects' attributes	Chapter 3, see "Object Manager"
Analyze Plug and Play (PnP) device failure	Chapter 7, see "The Plug and Play (PnP) Manager"; Chapter 13
Analyze pool corruption	Chapters 1 and 3
Analyze pool leaks	Chapters 1, 3, 9, and 14
Isolate the root cause of S state failure	Chapter 7, see "Power Manager"
Analyze kernel mode CPU utilization	Chapter 14, see "Hung or Unresponsive Systems"; Chapter 3
Debugging Windows	
Debug memory	Chapters 9 and 14
Identify a pending I/O	Chapter 7
Identify a blocking thread	Chapter 3, see "Synchronization"; Chapter 5, see "Thread Scheduling"
Identify a runaway thread	Chapter 5, see "Thread Scheduling"; Chapter 14
Debug kernel crash dumps	Chapters 14, 3, and 5
Debug user crash dumps	Not covered
Set up the debugger	Chapters 14, 13, and 1

For complete information on MCTS Exam 70-660, go to *www.microsoft.com/learning/en/us/Exams/70-660.aspx*. And for more information on Microsoft certifications, visit *www.microsoft.com/learning*.